

## **DICOM 3.0 Conformance Statement**



# Aixplorer® Ultrasound System

Revision: A Doc Ref: SSID03100-A SY

Date: October 23, 2013 Software Version: V8



### **Conformance Statement Overview**

Aixplorer implements the necessary DICOM services to:

- Support the Echo (Verification) service as both SCU/SCP;
- Support Modality Worklist Service as SCU;
- Support Modality Performed Procedure Step Service as SCU;
- Support Basic Printing Service as SCU;
- Support Query/Retrieve Service as SCU;
- Support Image Storage as SCU;
- Support Storage Commitment Service as SCU;
- Support Media Storage Service as FSC.

This document is intended to describe Aixplorer's conformance to DICOM 3.0. Table 1.1 provides an overview of the network services supported by Aixplorer and Table 1.2 provides an overview of the Media Storage Application Profiles supported by Aixplorer.

SOP Classes	User of Service (SCU)	Provider of Service (SCP)
Transfer		
Ultrasound Image Storage	Yes <sup>1</sup>	Yes <sup>2</sup>
Ultrasound Multi-Frame Image Storage	Yes <sup>1</sup>	Yes <sup>2</sup>
Ultrasound Image Storage (Retired)	Yes <sup>1</sup>	Yes <sup>2</sup>
Ultrasound Multi-Frame Image Storage (Retired)	Yes <sup>1</sup>	Yes <sup>2</sup>
Secondary Capture Image Storage	No	Yes <sup>2</sup>



Multi-Frame Single Bit Secondary Capture Image Storage	No	Yes <sup>2</sup>
Multi-Frame Grayscale Byte Secondary Capture Image Storage	No	Yes <sup>2</sup>
Multi-Frame Grayscale Word Secondary Capture Image Storage	No	Yes <sup>2</sup>
Multi-Frame True Color Secondary Capture Image Storage	No	Yes <sup>2</sup>
Encapsulated PDF Storage	Yes <sup>1</sup>	No
CT Image Storage	No	Yes <sup>2</sup>
Enhanced CT Image Storage	No	Yes <sup>2</sup>
MR Image Storage	No	Yes <sup>2</sup>
Enhanced MR Image Storage	No	Yes <sup>2</sup>
Digital Mammography X-Ray Image Storage - For Presentation	No	Yes <sup>2</sup>
Digital Mammography X-Ray Image Storage - For Processing	No	Yes <sup>2</sup>
Nuclear Medecine Image Storage	No	Yes <sup>2</sup>
RETIRED Nuclear Medecine Image Storage	No	Yes <sup>2</sup>
Computed Radiography Image Storage	No	Yes <sup>2</sup>
Digital XRay Image Storage - For Presentation	No	Yes <sup>2</sup>
Digital XRay Image Storage - For Processing	No	Yes <sup>2</sup>
XRay Angiographic Image Storage	No	Yes <sup>2</sup>
Enhanced XA Image Storage	No	Yes <sup>2</sup>
XRay Radiofluoroscopic Image Storage	No	Yes <sup>2</sup>
Enhanced XRF Image Storage	No	Yes <sup>2</sup>
VL Endoscopic Image Storage	No	Yes <sup>2</sup>
VL Microscopic Image Storage	No	Yes <sup>2</sup>
Positron Emission Tomography Image Storage	No	Yes <sup>2</sup>
Comprehensive SR Storage	Yes <sup>3</sup>	No
Query/Retrieve		
Study Root Query/Retrieve Information Model - FIND	Yes <sup>2</sup>	No
Study Root Query/Retrieve Information Model - MOVE	Yes <sup>2</sup>	No
Workflow Manageme	ent	
Modality Worklist (C-FIND)	Yes <sup>1</sup>	No
Storage Commitment Push Model	Yes <sup>1</sup>	No
Modality Performed Procedure Step	Yes <sup>1</sup>	No
		1 10



Print Manageme	ent	
Basic Grayscale Print Management	Yes <sup>1</sup>	No
Basic Color Print Management	Yes <sup>1</sup>	No

**Table 1.1:** Network Services

Media Storage Application Profile	Write Files (FSC or FSU)	Read Files (FSR)	
Compact Disk - Recordat	ole		
General Purpose CD-R Profiles (STD-GEN-CD)	Yes <sup>4</sup> / No	No	
Ultrasound application profile - Single Frame Image Display (STD-US-ID-SF-CDR)	Yes <sup>4</sup> / No	No	
Ultrasound application profile - Single & Multi- Frame Image Display (STD-US-ID-MF-CDR)	Yes <sup>4</sup> / No	No	
120 mm DVD			
General Purpose DVD Interchange with JPEG (STD-GEN-DVD-JPEG)	Yes <sup>4</sup> / No	No	
Ultrasound application profile - Single Frame Image Display (STD-US-ID-SF-DVD)	Yes <sup>4</sup> / No	No	
Ultrasound application profile - Single& Multi-Frame (STD-US-ID-MF-DVD)	Yes <sup>5</sup> / No	No	
DVD Interchange with MPEG2 MP@ML (STD-DVD-MPEG2-MPML)	Yes <sup>4</sup> / No	No	
USB connected removable devices <sup>5</sup>			
General Purpose USB Media Interchange with JPEG (STD-GEN-USB-JPEG)	Yes <sup>4</sup> / No	No	

<sup>&</sup>lt;sup>4</sup>Purchasable option.

Table 1.2: Media Services

<sup>&</sup>lt;sup>5</sup>The DICOMDIR file is not in the root directory of the medium.

<sup>&</sup>lt;sup>1</sup>Purchasable option. (Basic DICOM option) <sup>2</sup>Purchasable option. (Q/R DICOM option) <sup>3</sup>Purchasable option. (SR DICOM option)



## **Contents**

1	Con	ormance Statement Overview	iii
Co	ontent		vii
Li	st of T	ables	vii
Li	st of I	gures	xiii
2	Intr	duction	1
	2.1	Revision History	1
	2.2	Audience	2
	2.3	Remarks	2
	2.4	Definitions, Terms and Abbreviations	2
		2.4.1 Definitions	3
		2.4.2 Basics of DICOM communication	5
		2.4.3 Abbreviations and terms	6
	2.5	References	7
3	Netv	orking	9
	3.1	Implementation Model	9
		3.1.1 Application Data flow	9
		3.1.1.1 Storage	9
		3.1.1.2 Worklist	11
		3.1.1.3 Modality Performed Procedure Step	11
		3.1.1.4 Verification	11
		3.1.1.5 Print Images	11



		3.1.1.6	Storage	commitment	12
		3.1.1.7	Query/R	letrieve	12
		3.1.1.8	Storage	SCP	12
	3.1.2	Functiona	al Definiti	ions of Aixplorer Application Entities	12
		3.1.2.1	Verificat	tion Service as both SCU and SCP	13
		3.1.2.2	Basic M	odality Worklist Management Service as SCU	13
		3.1.2.3	Modality	y Performed Procedure Step Management Service as	
			SCU .		13
		3.1.2.4	Image S	torage Service as SCU	13
		3.1.2.5	Storage	Commitment Service as SCU	13
		3.1.2.6	Basic Pr	int Service as SCU	14
		3.1.2.7	Query/R	Letrieve Service as SCU	14
		3.1.2.8	Storage	SCP	14
	3.1.3	Sequenci	ng of Rea	al-World Activities	14
		3.1.3.1	Sequenc	ing of Real-World Activities - Send After Acquisi-	
			tion .		15
		3.1.3.2	Sequenc	ing of Real-World Activities - End of Exam	15
		3.1.3.3	Sequenc	ing of Real-World Activities - Query/Retrieve	17
3.2	Applic			cations	17
	3.2.1	Storage S		lication Entity Specification	17
		3.2.1.1	SOP Cla	asses	17
		3.2.1.2	Associat	tion Policies	19
		3.	2.1.2.1	General	
					19
		3.	2.1.2.2	Number of Associations	
					19
		3.	2.1.2.3	Asynchronous Nature	
					19
		3.	2.1.2.4	Implementation Identifying Information	
					19
		3.2.1.3		tion Initiation Policy	20
		3.	2.1.3.1	Description and Sequencing of Activity Send In-	
				stances	20
		2			20
		3.	2.1.3.2	Proposed Presentation Contexts	22
		2	0 1 2 2	COD Consider Confermence for Stories COD Class	22
		3.	2.1.3.3	SOP Specific Conformance for Storage SOP Class	22
		2	2.1.3.4	SOP Specific Conformance for Storage Commit-	23
		3.	2.1.3.4	ment SOP Class	24
					4



	3.2.1.3.4.1 Storage Commitment Operations (N-ACTION)	
	3.2.1.3.4.2 Storage Commitment Notifications (N-EVENT-REPORT)	24
	, , , , , , , , , , , , , , , , , , ,	24
	3.2.1.4 Association Acceptance Policy	29
		29
	3.2.1.4.1.1 Description and Sequencing of Activities	29
	3.2.1.4.1.2 Accepted Presentation Contexts	20
	3.2.1.4.1.3 SOP Specific Conformance for Storage Commitment SOP Class	30
	3.2.1.4.1.3.1 Storage Commitment Notifications (N-EVENT-REPORT)	
	3.2.1.4.1.3.2 SOP Specific Conformance for Verification SOP Class	30
		31
3.2.2	Workflow Application Entity Specification	31
	3.2.2.1 SOP Classes	31
	3.2.2.2 Association Policies	31
	3.2.2.2.1 General	
	3.2.2.2.2 Number of Associations	31
		32
	3.2.2.2.3 Asynchronous Nature	22
	3.2.2.2.4 Implementation Identifying Information	32
		32
	3.2.2.3 Association Initiation Policy	32
		32
	3.2.2.3.1.1 Description and Sequencing of Activity	22
	3.2.2.3.1.2 Proposed Presentation Contexts	32
	3.2.2.3.1.3 Specific Conformance for Worklist Management SOP Class	
	3.2.2.3.2 Activity - Acquire images	33 39



	3.2.2.3.2.1 Description and Sequencing of Activities
	3.2.2.3.2.2 Proposed Presentation Contexts
	3.2.2.3.2.3 Specific Conformance for MPPS SOP Class
3.2.3	3.2.2.4 Association Acceptance Policy Hardcopy Application Entity Specification 3.2.3.1 SOP Classes 3.2.3.2 Association Policies 3.2.3.2.1 General
	3.2.3.2.2 Number of Associations
	3.2.3.2.3 Asynchronous Nature
	3.2.3.2.4 Implementation Identifying Information
	3.2.3.3 Association Initiation Policy 3.2.3.3.1 Activity - print images 3.2.3.3.1.1 Description and Sequencing of Activity
	3.2.3.3.1.2 Proposed Presentation Contexts
	3.2.3.3.1.3 SOP Specific Conformance for Print SOP Class
	3.2.3.3.1.3.1 Basic Printer SOP Class
	3.2.3.3.1.3.2 Basic Film Session SOP Class
	3.2.3.3.1.3.3 Basic Film Box SOP Class
	3.2.3.3.1.3.4 Basic Grayscale Image Box SOP Class
	3.2.3.3.1.3.5 Basic Color Image Box SOP Class
3.2.4	Verification Application Entity Specification
	3.2.4.2 Association Policies



	3.2.4.2.1 General	
	3.2.4.2.2 Number of Associations	55
	5.2.4.2.2 Number of Associations	55
	3.2.4.2.3 Asynchronous Nature	
		55
	3.2.4.2.4 Implementation Identifying Information	~ ~
		55
	3.2.4.3 Association Initiation Policy	55
	3.2.4.3.1 Activity - Verification SCU	55
	3.2.4.3.1.1 Description and Sequencing of Activities	
		55
	3.2.4.3.1.2 Proposed Presentation Contexts	
		56
3.2.5	Storage SCP Application Entity Specification	56
	3.2.5.1 SOP Classes	56
	3.2.5.2 Association Policies	56
	3.2.5.2.1 General	
		56
	3.2.5.2.2 Number of Associations	
		59
	3.2.5.2.3 Asynchronous Nature	
		59
	3.2.5.2.4 Implementation Identifying Information	
		59
	3.2.5.3 Association Initiation Policy	59
	3.2.5.4 Association Acceptance Policy	59
	3.2.5.4.1 Activity – Store instances on local storage	59
	3.2.5.4.1.1 Description and Sequencing of Activities	
		59
	3.2.5.4.1.2 Accepted Presentation Contexts	
		60
	3.2.5.4.1.2.1 Extended Negotiation	
		67
	3.2.5.4.1.3 SOP Specific Conformance	
	•	67
	3.2.5.4.1.3.1 SOP Specific Conformance to Storage SCP SOP Classes	
	_	67
		07



	3.2.5.4.1.3.2	SOP Specific Conformance to Storage SCP SOP Classes	
			67
	3.2.5.4.1.3.3	Transfer Syntax Selection Policies	
	3.2.5.4.1.3.4	Response Status	67
			68
3.2.6	Query/Retrieve Application Entit	y Specification	68
	3.2.6.1 SOP Classes		68
	3.2.6.2 Association Policies .		68
	3.2.6.2.1 General		
			68
	3.2.6.2.2 Number of A		
			69
	3.2.6.2.3 Asynchronou		60
		on Identifying Information	69
	1		69
		Policy	69
		ery Request	69
		ription and Sequencing of Activity	0,
			69
		osed presentation Context	
	1		70
	3.2.6.3.1.2.1	Extended Negotiation	
			70
	3.2.6.3.1.3 SOP	Specific Conformance	70
	3.2.6.3.1.3.1	SOP Specific Conformance to C-	
		FIND SOP Classes	
			70
	3.2.6.3.1.3.2	Presentation Context Acceptance Cri-	
		terion	71
	2262122	T. C. C. C. L. C. D. L.	71
	3.2.6.3.1.3.3	Transfer Syntax Selection Policies	71
	3.2.6.3.1.3.4	Response Status	71
	3.2.0.3.1.3.4	Response Status	71
	3.2.6.3.2 Activity - Re	trieve Exam	71
	<del>_</del>	ription and Sequencing of Activity	, 1
	2.2.0.2.2.1		71



	3.2.6.3.2.2 Propose	d presentation Context
	3.2.6.3.2.2.1	Extended Negotiation
	-	ecific Conformance
		SOP Specific Conformance to C-
		FIND SOP Classes
	3.2.6.3.2.3.2	Presentation Context Acceptance Cri-
		terion
	3.2.6.3.2.3.3	Transfer Syntax Selection Policies
	3.2.6.3.2.3.4	Response Status
	3.2.6.3.2.3.5	Sub-operation dependent behavior
2.2	-	Policy
3.3		
3.4		
		pping
	-	
	edia Interchange	
4.1	1	
	**	on Entities
	**	on Entities  Media Creation Application Entity
		S
		ntation Class and Version
4.2		
1,4		pecification
		r the Application Entity



		4.2.1.2.1 Activity – Export to CD-R DVD	
		4.2.1.2.1.1 Media Storage Application Profiles	83
		4.2.1.2.1.1 Wiedla Storage Application Fromes	83
		4.2.1.2.1.1.1 Options	0.5
			85
		4.2.1.2.2 Activity – Export to USB	0.6
		4.2.1.2.2.1 Modio Storogo Application Profiles	86
		4.2.1.2.2.1 Media Storage Application Profiles	86
		4.2.1.2.2.2 Media Storage Application Profiles	00
			86
	4.3	Augmented and Private Application Profiles	88
	4.4	Media Configuration	88
5	Sup	port of Extended Character Sets	89
6	Secu	rity	91
Aŗ	pend	ix	95
A	IOD	contents	95
	<b>A.</b> 1	Created SOP instances	95
		A.1.1 US Image IOD Modules	96
		A.1.2 US Multi-Frame Image IOD Module	96
		A.1.3 Encapsulated PDF IOD Module	96
		A.1.4 Comprehensive SR IOD Module	98
		A.1.5 Common Modules	99
		A.1.6 Extra Modules	113
		Used Fields in received IOD	115
	A.3	Attribute Mapping	115
		A.3.1 Worklist-Instances-MPPS IOD mapping	
	A 1	A.3.2 Worklist attribute mapping in Aixplorer's user interface	116
	A.4	Coerced/Modified Fields	118
В	Data	a Dictionary of Private Attributes	121
C	Cod	ed Terminology and Templates	123
	C.1	Context Groups	123
	C.2	Template Specifications	123
	C.3	Private Code definitions	123





D	OB-	GYN Ultrasound Procedure Report	127
	D.1	OB-Gyn measurements	127
	D.2	OB-Gyn Equation and Table	133
	D.3	OB-Gyn Template	134
E	Priv	ate Transfer Syntaxes	143



## **List of Tables**

1.1	Network Services	V
1.2	Media Services	V
2.1	Revision history	1
3.1	SOP Classes for Storage AE	17
3.2	DICOM Application Context for Storage AE	19
3.3	Number of Associations as an Association Initiator for Storage AE	19
3.4	Number of Associations as an Association Acceptor for Storage AE	19
3.5	Asynchronous Nature as an Association Initiator for Storage AE	20
3.6	DICOM Implementation Class and Version for Storage AE	20
3.7	Proposed Presentation Contexts for Activity Send instances	23
3.8	Proposed Presentation Contexts for AE and Storage Commitment SCU Activity	23
3.9	Storage C-STORE response Status Handling Behavior	25
3.10	Storage Communication Failure Behavior	26
3.11	Storage Commitment N-ACTION Response Status Handling Behavior	26
3.12	Storage Commitment Communication Failure Behavior	26
3.13	Storage Commitment N-EVENT-REPORT behavior	27
3.14	Storage Commitment N-EVENT-REPORT Response Status Reasons	28
3.15	Association Rejection Reasons	30
3.16	Acceptable Presentation Contexts for Activity Receive Storage Commitment	
	Response	31
3.17	SOP Classes for AE Workflow	31
3.18	DICOM Application Context for Workflow AE	32
3.19	Number of Associations as an Association Initiator for Worflow AE	32
3.20	Asynchronous Nature as an Association Initiator for Worflow AE	32



3.21	DICOM Implementation Class and Version for Worflow AE	33
3.22	Proposed Presentation Contexts for Workflow AE and Worklist SCU Activity .	34
3.23	Modality Worklist C-FIND response status handling behavior	35
3.24	Modality Worklist Communication Failure Behavior	36
3.25	Worklist Request Identifier	38
3.27	Proposed Presentation Contexts for Workflow AE and MPPS SCU Activity	40
3.28	MPPS N-CREATE / N-SET Response Status Handling Behavior	42
3.29	MPPS Communication Failure Behavior	42
3.30	MPPS N-Create / N-Set Request Identifier	46
3.31	SOP Classes for AE Hardcopy	47
3.32	DICOM Application Context for Hardcopy AE	47
3.33	Number of Associations as an Association Initiator for Hardcopy AE	48
3.34	Asynchronous Nature as an Association Initiator for Hardcopy AE	48
3.35	DICOM Implementation Class and Version for Hardcopy AE	48
3.36	Proposed Presentation Contexts for Hardcopy AE and Print SCU Activity	50
3.37	Number of Copies for Basic Film Session	51
3.38	Basic Film Session SOP Class N-CREATE request attributes	51
3.39	Basic Film Box SOP Class N-CREATE attributes	52
3.40	Basic Film Box SOP Class N-SET attributes	52
3.41	Basic Grayscale Image Box SOP Class Request attributes	53
3.42	Basic Color Image Box SOP Class Request attributes	54
3.43	SOP Classes for AE Verification	54
3.44	DICOM Application Context for Verification AE	55
3.45	Number of Associations as an Association Initiator for Verification AE	55
3.46	Asynchronous Nature as an Association Initiator for Verification AE	55
3.47	DICOM Implementation Class and Version for Verification AE	56
	Presentation Context Table for Verification SCU	56
3.49	SOP Classes for Storage SCP AE	58
3.50	Maximum PDU size received as a SCP for Storage SCP	58
3.51	Number of Associations as a SCP for Storage SCP AE	58
3.52	DICOM Implementation Class and Version for Storage SCP AE	59
3.53	Acceptable Presentation Contexts for Storage SCP and receive storage request.	66
3.54	Acceptable Presentation Contexts for Storage SCP and receive Echo request	67
3.55	Response Status for Storage SCP and Receive Storage Request	68
3.56	SOP Classes for AE Query/Retrieve	68
3.57	DICOM Application Context for Query/Retrieve AE	69
3.58	Number of Associations as an Association Initiator for Query/Retrieve AE	69
3.59	Asynchronous Nature as an Association Initiator for Query/Retrieve AE	69
3.60	DICOM Implementation Class and Version for Query/Retrieve AE	70
3.61	Proposed Presentation Contexts for Activity Query Request	70
3.62	Study Root request identifier for Find SCU	72



3.63	Response Status for Find SCU and Query Remote AE Request	•	•	•	13
3.64	Proposed Presentation Contexts for Activity Retrieve Exam Request				74
3.65	Response Status for Move SCU and retrieve from Remote AE Request				76
3.66	Supported System Management profiles				77
3.67	Supported DHCP Parameters				77
4.1	DICOM Implementation Class and Version for DICOMDIR creation				83
4.2	Application Profiles, activities, and roles for Offline Media				84
4.3	Media Storage Application Profiles for CDR/DVD				84
4.4	IODs, SOP Classes and Transfer Syntaxes for the CDR/DVD media				86
4.5	IODs, SOP Classes and Transfer Syntaxes for USB media				88
5.1	Supported Character Set				90
<b>A.</b> 1	US Image IOD Modules				96
A.2	US Multi-Frame Image IOD Module				97
A.3	Encapsulated PDF IOD Module				97
A.4	Comprehensive SR IOD Module				98
A.5	Patient Module Attributes of created SOP Instances				99
A.6	General Study Module of created SOP Instances				100
<b>A.</b> 7	Patient Study Module of created SOP Instances				101
A.8	General Series Module of created SOP Instances				102
A.9	Encapsulated Document Series Module of created SOP Instances				103
A.10	SR Document Series Module of created SOP Instances				103
<b>A.11</b>	General Equipment Module of created SOP Instances				104
	Enhanced General Equipment Module of created SOP Instances				104
A.13	Device Module of created SOP Instances				104
A.14	General Image Module of created SOP Instances				105
A.15	Image Pixel Module of created SOP Instances				105
A.16	Contrast/Bolus Module of created SOP Instances				106
A.17	Cine Module of created US Multi-frame SOP Instances				106
A.18	Multi-Frame Module of created US Multi-frame SOP Instances				106
A.19	US Region Calibration Module of created SOP Instances				106
A.20	US Image Module of created SOP Instances				107
A.21	VOI LUT Module of created SOP Instances				107
A.22	SC Equipment Module of created SOP Instances				107
A.23	SOP Common Module of created SOP Instances				108
A.24	Encapsulated Document Module of created SOP Instances				108
A.25	SR Document General Module of created SOP Instances				110
A.26	SR Document Content Module of created SOP Instances				110
A.27	Document Content Macro				111
A.28	Document Relationship Macro				112



	Extra Module of created SOP Instances	
A.30	Extra Module of created SOP Instances for Encapsulated PDF IOD	114
A.31	Attribute Mapping between Modality Worklist, Images and MPPS	116
A.32	Attribute Mapping between Modality Worklist, Worklist and Patient Data win-	
	dows	118
A.33	De-Identified attributes	119
B.1	Data Diationary of Brivata Attributes	122
Б.1	Data Dictionary of Private Attributes	122
C.3	OB-Gyn Private code	124
<b>C</b> .1	Context Groups	125
C.2	Structured Report Root Templates	125
D.1	CID 12003 OB-GYN Dates	127
D.1	CID 12004 Fetal Biometry Ratios	128
D.3	CID 12005 Fetal Biometry Measurements	128
D.3	CID 12006 Fetal Long Bones Biometry Measurements	128
D.4 D.5	CID 12007 Fetal Cranium	129
D.5		129
D.0 D.7	CID 12008 OB-GYN Amniotic Sac	129
	CID 12009 Early Gestation Biometry Measurements	129
D.8	CID 12011 Ultrasound Pelvis and Uterus	
D.9	CID 12017 Growth Distribution Rank	130
	CID 12018 OB-GYN Summary	130
	CID 12019 OB-GYN Fetus Summary	130
	CID 12118 Measurement Orientation	130
	CID 12119 Vascular Ultrasound Property	130
	CID 12120 Blood Velocity Measurements by Ultrasound	131
	CID 12121 Vascular Indices and Ratios	131
	CID 12122 Other Vascular Properties	131
	CID 12140 Pelvic Vasculature Anatomical Location	132
	CID 12141 Fetal Vasculature Anatomical Location	132
	CID 3627 Measurement Type	132
D.20	CID 228 Equation or Table	132
	CID 244 Laterality	132
D.22	Tables and equations	134
D.23	TID 5000 OB-GYN Ultrasound Procedure Report	135
D.24	TID 5001 OB-GYN Patient Characteristics	136
D.25	TID 5002 OB-GYN Procedure Summary Section	136
D.26	TID 5003 OB-GYN Fetus Summary	136
D.27	TID 5004 Fetal Biometry Ratio Section	136
	TID 5005 Fetal Biometry Section	137
D.29	TID 5006 Fetal Long Bones Section	137



D.30 TID 5007 Fetal Cranium Section			137
D.31 TID 5008 Fetal Biometry Group			138
D.32 TID 5009 Fetal Biophysical Profile Section			138
D.33 TID 5010 Amniotic Sac Section			
D.34 TID 5011 Early Gestation Section			
D.35 TID 5012 Ovaries Section			
D.36 TID 5013 Follicles Section			
D.37 TID 5014 Follicle Measurement Group			
D.38 TID 5015 Pelvis and Uterus Section			140
D.39 TID 5016 LWH Volume Group			141
D.40 TID 5025 OB-GYN Fetal Vascular Ultrasound Measurement Group			141
D.41 TID 5026 OB-GYN Pelvic Vascular Ultrasound Measurement Group			141
D.42 TID 300 Measurement			142
D.43 TID 315 Equation or Table			
D.44 TID 1008 Subject Context, Fetus			



# **List of Figures**

3.1.1	Application Data Flow	10
3.1.2	Sequencing Constraints - Send After Acquisition configuration	16
3.1.3	Sequencing Constraints - End of Exam configuration	18
3.2.1	Sequencing of Activity - Send Images	21
3.2.2	Sequencing of Activity - Receive Storage Commitment Response	29
3.2.3	Sequencing of Activity - Worklist SCU	34
3.2.4	Sequencing of Activity - MPPS SCU	41
3.2.5	Sequencing of Activity - Print SCU	49
3.2.6	Sequencing of Activity - CEcho SCU	57
3.2.7	Sequencing of Activity - Send Images	60
4.1.1	Application Data Flow for Media Storage	82

2

## Introduction

## 2.1 Revision History

The revision history of this document is available on Table 2.1.

<b>Document Version</b>	Date	Author	Description
Version A	October 23, 2013	Damien LERAT	Creation

**Table 2.1:** Revision history

For any other information, or for the latest version of this document, please contact:

### **SuperSonic Imagine**

DICOM and Connectivity Management Les Jardins de la Duranne - Bat. E & F 510, rue René Descartes

FRANCE - 13857 Aix-en-Provence Cedex E-mail: dicom@supersonicimagine.com

Web site: http://www.supersonicimagine.com/dicom



### 2.2 Audience

This document is written for the people that need to understand how Aixplorer will integrate into their healthcare facility. This includes both those responsible for overall imaging network policy and architecture, as well as integrators who need to have a detailed understanding of the DICOM features of the product. This document contains some basic DICOM definitions so that any reader may understand how this product implements DICOM features. However, integrators are expected to fully understand all the DICOM terminology, how the tables in this document relate to the product's functionality, and how that functionality integrates with other devices that support compatible DICOM features.

### 2.3 Remarks

The scope of this DICOM Conformance Statement is to facilitate integration between Aixplorer and other DICOM products. The Conformance Statement should be read and understood in conjunction with the DICOM Standard. DICOM by itself does not guarantee interoperability. The Conformance Statement does, however, facilitate a first-level comparison for interoperability between different applications supporting compatible DICOM functionality.

This Conformance Statement is not supposed to replace validation with other DICOM equipment to ensure proper exchange of intended information. In fact, the user should be aware of the following important issues:

- The comparison of different Conformance Statements is just the first step towards assessing interconnectivity and interoperability between Aixplorer and other DICOM conformant equipment.
- Test procedures should be defined and executed to validate the required level of interoperability with specific compatible DICOM equipment, as established by the healthcare facility.
- The DICOM standard will evolve to meet the users' future requirements. SuperSonic Imagine is actively involved in developing the standard further and therefore reserves the right to make changes to its products or to discontinue its delivery.

Aixplorer has participated in an industry-wide testing program sponsored by Integrating the Healthcare Enterprise (IHE). The IHE Integration Statement for Aixplorer, together with the IHE Technical Framework, may facilitate the process of validation testing.

### 2.4 Definitions, Terms and Abbreviations

Definitions, terms and abbreviations used in this document are defined within the different parts of the DICOM standard.



### 2.4.1 Definitions

Informal definitions are provided for the following terms used in this Conformance Statement. The DICOM Standard is the authoritative source for formal definitions of these terms.

**Abstract Syntax**: the information agreed to be exchanged between applications, generally equivalent to a Service/Object Pair (SOP) Class. Examples: Verification SOP Class, Modality Worklist Information Model Find SOP Class, Computed Radiography Image Storage SOP Class.

**Application Entity** (**AE**): an end point of a DICOM information exchange, including the DICOM network or media interface software; *i.e.*, the software that sends or receives DICOM information objects or messages. A single device may have multiple *Application Entities*.

**Application Entity Title**: the externally known name of an *Application Entity*, used to identify a DICOM application to other DICOM applications on the network.

**Application Context**: The specification of the type of communication used between *Application Entities*. Example: DICOM network protocol.

**Association**: A network communication channel set up between *Application Entities*.

**Attribute**: a unit of information in an object definition; a data element identified by a *tag*. The information may be a complex data structure (Sequence), itself composed of lower level data elements. Examples: Patient ID (0010,0020), Accession Number (0008,0050), Photometric Interpretation (0028,0004), Procedure Code Sequence (0008,1032).

**Command**: A request to operate on information across a network.

**Command Element**: An encoding of a parameter of a command which conveys this parameter's value.

**Command Stream**: The result of encoding a set of DICOM *Command Elements* using the DI-COM encoding scheme.

**Conformance Statement**: A formal statement that describes a specific product implementation that uses the DICOM Standard. It specifies the *Service Classes*, *Information Objects*, and Communication Protocols supported by the implementation.

**Context Group**: A set of coded concepts defined by a Mapping Resource forming a set appropriate to use in a particular context. **Data Dictionary**: A registry of DICOM *Data Elements* which assigns a unique *tag*, a name, value characteristics, and semantics to each *Data Element*.

**Data Element**: A unit of information as defined by a single entry in the *Data Dictionary*.

**Data Set**: Exchanged information consisting of a structured set of *Attributes*. The value of each *Attribute* in a *Data Set* is expressed as a *Data Element*.

**Data Stream**: The result of encoding a *Data Set* using the DICOM encoding scheme (Data Element Numbers and representations as specified by the Data Dictionary).

**Information Object**: An abstraction of a real information entity (*e.g.*, CT Image, Structured Report, *etc.*) which is acted upon by one or more DICOM Commands.

**Information Object Class**: A formal description of an *Information Object* which includes a description of its purpose and the *Attributes* it possesses. It does not include values for these *Attributes*.



**Information Object Definition (IOD)**: the specified set of *Attributes* that comprise a type of data object; does not represent a specific instance of the data object, but rather a class of similar data objects that have the same properties. The *Attributes* may be specified as Mandatory (Type 1), Required but possibly unknown (Type 2), or Optional (Type 3), and there may be conditions associated with the use of an Attribute (Types 1C and 2C). Examples: MR Image IOD, CT Image IOD, Print Job IOD.

**Information Object Instance**: A representation of an occurrence of an real-world entity, which includes values for the *Attributes* of the *Information Object Class* to which the entity belongs.

**Joint Photographic Experts Group (JPEG)**: A set of standardized image compression techniques, available for use by DICOM applications.

**Media Application Profile**: The specification of DICOM *Information Objects* and encoding exchanged on removable media (*e.g.* CDs).

**Message**: A data unit of the Message Exchange Protocol exchanged between two cooperating DICOM Applications. A *Message* is composed of a *Command Stream* followed by an optional *Data Stream*.

**Module**: A set of *Attributes* within an *Information Object Definition* that are logically related to each other. Example: Patient Module includes Patient Name, Patient ID, Patient Birth Date, and Patient Sex.

**Negotiation**: First phase of *Association* establishment that allows *Application Entities* to agree on the types of data to be exchanged and how that data will be encoded.

**Presentation Context**: The set of DICOM network services used over an *Association*, as negotiated between *Application Entities*; includes *Abstract Syntaxes* and *Transfer Syntaxes*.

**Protocol Data Unit (PDU)**: A packet (piece) of a DICOM message sent across the network. Devices must specify the maximum size packet they can receive for DICOM messages.

**Security Profile**: A set of mechanisms, such as encryption, user authentication, or digital signatures, used by an *Application Entity* to ensure confidentiality, integrity, and/or availability of exchanged DICOM data.

**Service Class**: A structured description of a service which is supported by cooperating DICOM Applications using specific DICOM Commands acting on a specific class of *Information Object*.

**Service Class Provider (SCP)**: Role of an *Application Entity* that provides a DICOM network service; typically, a server that performs operations requested by another *Application Entity* (*Service Class User*). Examples: Picture Archiving and Communication System (image storage SCP, and image query/retrieve SCP), Radiology Information System (modality Worklist SCP).

**Service Class User (SCU)**: Role of an *Application Entity* that uses a DICOM network service; typically, a client. Examples: imaging modality (image storage SCU, and modality Worklist SCU), imaging workstation (image query/retrieve SCU).

**Service/Object Pair (SOP) Class**: The specification of the network or media transfer (service) of a particular type of data (object); the fundamental unit of DICOM interoperability specification. Examples: Ultrasound Image Storage Service, Basic Grayscale Print Management.



**Service/Object Pair (SOP) Instance**: An *Information Object*; a specific occurrence of information exchanged in a *SOP Class*. Examples: a specific x-ray image.

**Tag**: a 32-bit identifier for a data element, represented as a pair of four digit hexadecimal numbers, the "group" and the "element". If the "group" number is odd, the tag is for a private (manufacturer-specific) *Data Element*. Examples: (0010,0020) [Patient ID], (07FE,0010) [Pixel Data], (0019,0210) [Private Data Element].

**Transfer Syntax**: The encoding used for exchange of DICOM *Information Objects* and *Messages*. Examples: JPEG compressed (images), little Endian explicit value representation.

Unified Code for Units of Measure (UCUM): a standard for all units of measurement.

**Unique Identifier (UID)**: A globally unique "dotted decimal" string that identifies a specific object; an ISO-8824 Object Identifier. Examples: Study Instance UID, SOP Class UID, SOP Instance UID.

**Value Representation (VR)**: The format type of an individual DICOM data element, such as text, an integer, a person's name, or a code. DICOM information objects can be transmitted with either explicit identification of the type of each data element (Explicit VR), or without explicit identification (Implicit VR); with Implicit VR, the receiving application must use a DICOM data dictionary to look up the format of each data element.

#### 2.4.2 Basics of DICOM communication

This section describes terminology used in this Conformance Statement for the non-specialist. The key terms used in the *Conformance Statement* are highlighted in *italics* below. This section is not a substitute for training about DICOM, and it makes many simplifications about the meanings of DICOM terms.

Two Application Entities (devices) that want to communicate with each other over a network using DICOM protocol must first agree on several things during an initial network "handshake". One of the two devices must initiate an Association (a connection to the other device), and ask if specific services, information, and encoding can be supported by the other device (Negotiation). DICOM specifies a number of network services and types of Information Objects, each of which is called an Abstract Syntax for the Negotiation. DICOM also specifies a variety of methods for encoding data, denoted Transfer Syntaxes. The Negotiation allows the initiating Application Entity to propose combinations of Abstract Syntax and Transfer Syntax to be used on the Association; these combinations are called Presentation Contexts. The receiving Application Entity accepts the Presentation Contexts it supports.

For each *Presentation Context*, the *Association Negotiation* also allows the devices to agree on *Roles* – which one is the *Service Class User* (SCU - client) and which is the *Service Class Provider* (SCP - server). Normally the device initiating the connection is the SCU, *i.e.*, the client system calls the server, but not always.

The Association Negotiation finally enables exchange of maximum network packet (PDU) size, security information, and network service options (called Extended Negotiation information).



The Application Entities, having negotiated the Association parameters, may now commence exchanging data. Common data exchanges include queries for Worklists and lists of stored images, transfer of image objects and analyses (structured reports), and sending images to film printers. Each exchangeable unit of data is formatted by the sender in accordance with the appropriate Information Object Definition, and sent using the negotiated Transfer Syntax. There is a Default Transfer Syntax that all systems must accept, but it may not be the most efficient for some use cases. Each transfer is explicitly acknowledged by the receiver with a Response Status indicating success, failure, or that query or retrieve operations are still in process.

Two Application Entities may also communicate with each other by exchanging media (such as a CD-R). Since there is no Association Negotiation possible, they both use aMedia Application Profile that specifies "pre-negotiated" exchange media format, Abstract Syntax, and Transfer Syntax.

### 2.4.3 Abbreviations and terms

**ACR**: American College of Radiology

**AE**: Application Entity

AET: Application Entity Title
CD-R: Compact Disk Recordable
CR: Computed Radiography
CT: Computed Tomography

**DHCP**: Dynamic Host Configuration Protocol

**DICOM**: Digital Imaging and Communications in Medicine

**DNS**: Domain Name System

DX: Digital X-rayFSC: File-Set CreatorFSU: File-Set UpdaterFSR: File-Set Reader

HIS: Hospital Information System HL7: Health Level 7 Standard

**IHE**: Integrating the Healthcare Enterprise

IOD: Information Object DefinitionIPv4: Internet Protocol version 4IPv6: Internet Protocol version 6

**ISO**: International Organization for Standards

**JPEG**: Joint Photographic Experts Group

**MG**: Mammography (X-ray)

**LUT**: Look-up Table

**MPEG**: Moving Picture Experts Group



**MG**: Mammography (X-ray)

**MPPS**: Modality Performed Procedure Step

MR: Magnetic Resonance ImagingMTU: Maximum Transmission Unit (IP)

**MWL**: Modality Worklist

**NEMA**: National Electrical Manufacturers Association

NM: Nuclear MedicineNTP: Network Time Protocol

O Optional (Key Attribute)

**OSI**: Open Systems Interconnection

**PACS**: Picture Archiving and Communication System

PDE: Patient Data Entry PDU: Protocol Data Unit

**PET**: Positron Emission Tomography

**R** Required (Key Attribute) **RF**: Radiofluoroscopy

RIS: Radiology Information System SPS: Scheduled Procedure Step

SC: Secondary CaptureSCP: Service Class ProviderSCU: Service Class UserSOP: Service-Object Pair

SPS: Scheduled Procedure Step SR: Structured Reporting

**TCP/IP**: Protocol Transmission Control Protocol/Internet

U Unique (Key Attribute)
UID: Unique Identifier
UL: Upper Layer
US: Ultrasound

US MF: Ultrasound Multi-FrameVR: Value RepresentationXA: X-ray Angiography

### 2.5 References

**NEMA PS3** Digital Imaging and Communications in Medicine (DICOM) Standard, available free at <a href="http://medical.nema.org/">http://medical.nema.org/</a>

User's Guide Aixplorer V8 User's Guide



### **Networking**

### 3.1 Implementation Model

The Implementation model consists of three sections: the Application Data Flow Diagram, specifying the relationship between the Application Entities and the "external world" or Real-World activities, a functional description of each Application Entity, and the sequencing constraints among them.

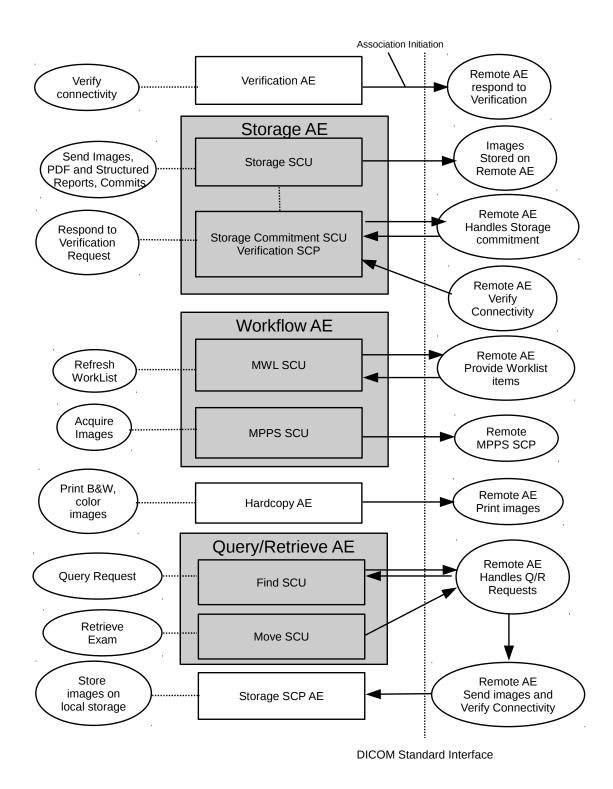
### 3.1.1 Application Data flow

Aixplorer is implemented in six Application entities. Figure 3.1.1 illustrates the Aixplorer *Application Entities* (AE), (in the boxes) and relationships between user invoked activities (in the circles at the left of the AE) and the DICOM services (depicted in the circles at the right of the AE). Exam data are sent to all selected Store and Print destinations simultaneously in accordance with system configuration of "Send After Acquisition" or at "End of Exam" or Manual. Worklist queries are executed either manually or automatically. Modality Performed Procedure Step (MPPS) messages are send at exam opening and closing. Query/Retrieve requests are executed either manually or automatically and selected instance are pushed to the local storage and added to the local database.

#### **3.1.1.1** Storage

Aixplorer sends single and multi-frame ultrasound images, PDF reports, and Structured Reports to one or several remote AEs. Acquisition of images is associated with the local real-world activities "Save Clip" for multi-frame images and "Save Image" for single frame images. Sending or exporting of images depends on user configuration, either "Send After Acquisition" or "End of Exam" (when "End of Exam" button is pressed), or Manual. PDF reports creation are associated with the real world activities "Report". Sending or exporting of reports also depends





**Figure 3.1.1:** *Application Data Flow* 



on user configuration, either "End of Exam" (when "End of Exam" button is pressed), or Manual. SR are generated automatically at end of exam if at least one image is acquired with the OB/Gyn preset. Sending or exporting of SR depends on user configuration.

For either "Send After Acquisition" or "End of Exam", or manual mode, each remote AE can be individually configured to accept or reject single frame images, multi-frames images, PDF reports or Structured Reports.

Please refer to the user's guide for configuration and use of DICOM Storage.

#### **3.1.1.2** Worklist

Aixplorer queries Worklist information from remote AE. It is associated with the local real-world activities "Refresh" or automatic refresh (at a user configured refresh rate). When either the "Refresh" or automatic refresh are performed, Aixplorer queries a remote AE for Worklist items that provides the set of Worklist items matching the query request.

Please refer to the user's guide for configuration and use of DICOM Worklist.

### 3.1.1.3 Modality Performed Procedure Step

Aixplorer sends Modality Performed Procedure Step message to remote AE. Messages are send automatically at exam opening and closing. Exam is said to be opened when patient information have been filled either automatically by selecting a patient in the Worklist or manually and a first image have been acquired. In this case, the message is send with the "In-Progress" Status. Exam is closed with the status "completed" by either pressing the "End of Exam" button located on the control panel or by pressing "new patient" on the touch screen. A third way to close an exam is to press the "Cancel Exam" button on the touch screen. A "discontinued" message status is then sent. The discontinuation reason can be choosen by the Performing Physician/Sonographer.

Please refer to the user's guide for configuration and use of DICOM Modality Performed Procedure Step.

#### 3.1.1.4 Verification

Aixplorer initiates a connection with a remote AE, posts a Verification request and closes the connection. It also responds to incoming Verification requests (for service use).

### 3.1.1.5 Print Images

Aixplorer sends single images to one or several remote AEs (Printer or Print Server). Acquisition of images is associated with the local real-world activities "Save Image". Printing of images depends on user configuration, either "Send After Acquisition" or "End of Exam" (when "End of Exam" button is pressed), or Manual.

For either "Send After Acquisition" or "End of Exam", or manual mode, each remote AE can



be individually configured to send fully rendered pages already containing the user's selected formatting choices.

Please refer to the user's guide for configuration and use of DICOM Printing.

### 3.1.1.6 Storage commitment

Aixplorer sends single and multi-frame images, PDF reports, and Structured Reports to one or several remote AEs. Acquisition of images is associated with the local real-world activities "Save Clip" for multi-frame images and "Save Image" for single frame images. Sending or exporting of images depends on user configuration, either "Send After Acquisition" or "End of Exam" (when "End of Exam" button is pressed), or Manual. PDF reports creation are associated with the real world activities "Report". Sending or exporting of reports also depends on user configuration, either "End of Exam" (when "End of Exam" button is pressed), or Manual. SR are generated automatically at end of exam if at least one image is acquired with the OB/Gyn preset. Sending or exporting of SR depends on user configuration.

For either "Send After Acquisition", "End of Exam", or manual mode, each remote AE can be individually configured to accept or reject single frame images, multi-frame images, and PDF report.

The Storage AE will request Storage Commitment and if a commitment is successfully obtained will record this information in the local database.

Please refer to the user's guide for configuration and use of DICOM Storage Commitment.

### 3.1.1.7 Query/Retrieve

Aixplorer queries remote AE's for lists of studies and series matching user's request. If a selection of series is requested for retrieval, then an association is established to a remote query/retrieve AE and a move order is sent in destination to Aixplorer's local storage SCP. *Please refer to the user's guide for configuration and use of DICOM Query/Retrieve.* 

#### 3.1.1.8 Storage SCP

Storage SCP receives incoming images. This images may be unsolicited instances send by any remote Application Entities or may be instances requested thanks to the Query/Retrieve interface.

Please refer to the user's guide for configuration and use of DICOM Query/Retrieve.

### 3.1.2 Functional Definitions of Aixplorer Application Entities

As an acquisition modality, Aixplorer mainly act as a SCU and connects to other DICOM applications. However, if Query/Retrieve option is enabled, then Aixplorer accept incoming storage request as a store SCP. Moreover, conceptually the network services may be modeled



as separate AEs, but in fact MWL SCU, MPPS SCU, image storage SCU, storage commitment SCU and print SCU share a single (configurable) AE Title.

#### 3.1.2.1 Verification Service as both SCU and SCP

Aixplorer can initiate associations with Presentation Contexts for the Verification service SOP class. It will send a C-ECHO request to another DICOM application and wait for a response to complete the verification. Moreover Aixplorer will answer to any C-ECHO request coming from other DICOM application.

### 3.1.2.2 Basic Modality Worklist Management Service as SCU

Aixplorer uses the Basic Worklist Management service to get required information to build its DICOM datasets.

It establishes one association with the remote Worklist SCP, performs a Find request, waits for responses, and then releases the association. During receiving, the Worklist response items are counted and the query processing is canceled if the configurable limit of items is reached. The results will be displayed in a separate list, which will be cleared with the next successful Worklist update.

#### 3.1.2.3 Modality Performed Procedure Step Management Service as SCU

Aixplorer establishes one association with the remote MPPS SCP, send a N-Set or N-Create message, waits for responses, and then releases the association.

#### 3.1.2.4 Image Storage Service as SCU

The existence of a send-job queue entry with associated network destination will activate the Storage AE. An association request is sent to the destination AE and upon successful negotiation of a Presentation Context the image transfer is started. If the association cannot be opened, the related send-job is set to an error state with an error message. Aixplorer will try two other times to initiate another association with 20 seconds between each retry. If send-job is still failing, then the job is automatically paused and a notification icon is displayed in the notification panel. The number of retry and the idle period between each retry are both configurable in the set up.

### 3.1.2.5 Storage Commitment Service as SCU

Aixplorer uses the Storage Commitment service to check that a commitment is taken by the server receiving the stored images. After a Storage operation, Aixplorer establish one association with the remote Storage Commitment SCP, performs a Store Commit request, and then releases the association. The answer is waited for another association started by the Storage Commitment SCP. An automatic deletion mechanism, triggered off upon reception of commitment message, can be activated.



#### 3.1.2.6 Basic Print Service as SCU

The existence of a print-job in the print queue will activate the Hardcopy AE. An association is established with the printer. If the printer is operating normally, the film sheets described within the print-job will be printed. If the printer is not operating normally, Aixplorer will try to send again the print-job two other times to initiate another association with 20 seconds between each retry. If print-job is still failing then the job is automatically paused and a notification icon is displayed in the notification panel.

The number of retry and the idle period between each retry are both configurable in the set up.

## 3.1.2.7 Query/Retrieve Service as SCU

Aixplorer uses the Query/Retrieve service as a SCU to query a remote AE. Query/Retrieve service can be decomposed in two basic tasks:

- first FIND requests or queries are executed on a remote AE to perform a match of all the keys specified in the request against the information it possesses. All queries are performed recursively from the study through the series levels until all matching series have been listed. The query keys are patient's name, patient id, accession number, study date, modality.
- then, eventually, a MOVE order is sent to the remote AE to move a list of series on Aixplorer local storage SCP.

There are two different ways to start Query requests. If the automatic query settings is activated then queries are automatically performed at exam creation. Queries can also be performed manually when the "Q/R" hard button on the control panel is pushed. If the automatic retrieve settings is activated or when a list of series is manually selected, a move request is sent.

#### 3.1.2.8 Storage SCP

If Query/retrieve option is enabled, Aixplorer use the Storage Service Class to accept association from any SCU. Storage Service waits in the background for unsolicited or requested instances sent by remote AE. It will accept any associations with Presentation Contexts for SOP Classes of the Storage Service Class or Verification service class, and will store the received instances to the local database where they may subsequently be listed and viewed through the Query/Retrieve user interface.

## 3.1.3 Sequencing of Real-World Activities

On Aixplorer, images can be pushed on a remote Print, Store, Store commit server in three ways: "after acquisition", "on End of Exam", and "manually". It is possible to configure individually each server. Moreover, at any time, during an exam or not, it is possible to start a query or retrieve a list of series.



## 3.1.3.1 Sequencing of Real-World Activities - Send After Acquisition

Under normal scheduled workflow conditions the sequencing constraints illustrated in Figure 3.1.2 apply:

- 1. Query Worklist
- 2. Receive Worklist
- 3. Start acquisition and create MPPS with "IN-PROGRESS" status
- 4. Acquire and Store image
- 5. Request a Storage Commitment (if any Store Commit is configured)
- 6. Print acquired images on film (if film sheet is full)
- 7. Send MPPS with "DISCONTINUED" status (if "Cancel Exam" is pressed)
- 8. or Send MPPS with "COMPLETED" status (if "End of Exam" is pressed)
- 9. Print remaining images on film
- 10. Store PDF and Structured Reports
- 11. Wait and accept commitment response(s)

Other workflow situations (*e.g.* unscheduled procedure) will have other sequencing constraints. Printing could be omitted completely if no printer is connected or hardcopies are not required. PDF reports and Structured Reports can be omitted.

## 3.1.3.2 Sequencing of Real-World Activities - End of Exam

Under normal scheduled workflow conditions the sequencing constraints illustrated in Figure 3.1.3 apply:

- 1. Query Worklist
- 2. Receive Worklist
- 3. Start acquisition and create MPPS with "IN-PROGRESS" status
- 4. Send MPPS with "DISCONTINUED" status (if "Cancel Exam" is pressed)
- 5. or Send MPPS with "COMPLETED" status (if "End of Exam" is pressed)
- 6. Store acquired images, PDF report, Structured Report



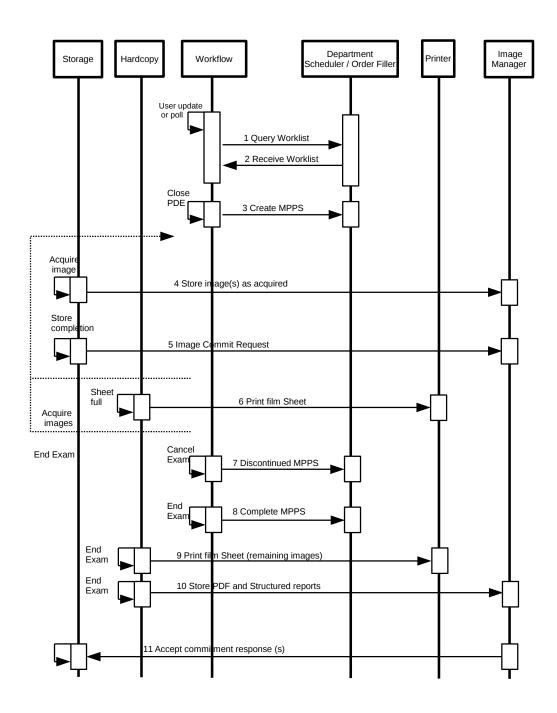


Figure 3.1.2: Sequencing Constraints - Send After Acquisition configuration



- 7. Print acquired images on film
- 8. Request a Storage Commitment (if any Store Commit is configured)
- 9. Wait and accept commitment response(s)

Other workflow situations (*e.g.* unscheduled procedure) will have other sequencing constraints. Printing could be omitted completely if no printer is connected or hardcopies are not required. PDF reports and Structured Reports can be omitted.

## 3.1.3.3 Sequencing of Real-World Activities - Query/Retrieve

If "Automatic Query" setting is activated, then Aixplorer will send automatically queries to a remote server. The keys for the query are Patient's Name and/or Patient ID and/or Accession Number. The queries are send after the first image acquisition. If "automatic retrieve" setting is activated, Aixplorer will retrieve automatically the latest study. Otherwise, manual queries can be started at anytime, with or without any active exam.

# 3.2 Application Entity Specifications

## 3.2.1 Storage SCU Application Entity Specification

## **3.2.1.1 SOP Classes**

The Aixplorer's Storage SCU AE provides Standard Conformance to the DICOM 3.0 SOP Classes described in Table 3.1.

SOP Class Name	SOP Class UID	SCU	SCP
US Image Storage	1.2.840.10008.5.1.4.1.1.6.1	Yes	No
US Multi-Frame Image Storage	1.2.840.10008.5.1.4.1.1.3.1	Yes	No
Encapsulated PDF Storage	1.2.840.10008.5.1.4.1.1.104.1	Yes	No
Comprehensive SR Storage	1.2.840.10008.5.1.4.1.1.88.33	Yes	No
(Retired) US Image Storage	1.2.840.10008.5.1.4.1.1.6	Yes	No
(Retired) US Multi-Frame Image Storage	1.2.840.10008.5.1.4.1.1.3	Yes	No

**Table 3.1:** SOP Classes for Storage AE



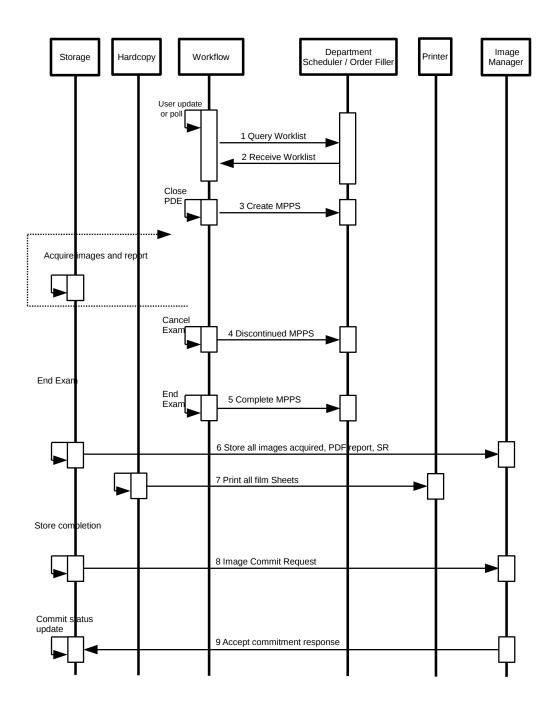


Figure 3.1.3: Sequencing Constraints - End of Exam configuration



#### 3.2.1.2 Association Policies

#### 3.2.1.2.1 General

As illustrated in Table 3.2, the DICOM 3.0 standard Application context is always specified for each association.

Application Context Name | 1.2.840.10008.3.1.1.1

**Table 3.2:** DICOM Application Context for Storage AE

#### 3.2.1.2.2 Number of Associations

The Storage AE may initiates one Association at a time (see Table 3.3) for each destination to which a transfer request is being processed in the active job queue list. Only one job will be active at a time, the other remains:

- pending until the active job is completed or failed,
- paused until they are resumed.

Maximum number of simultaneous Associations | 1

**Table 3.3:** Number of Associations as an Association Initiator for Storage AE

The Storage AE may accept an unlimited number of association (Table 3.4) to receive N-EVENT-REPORT notifications for the Storage Commitment Push Model SOP Class and C-ECHO requests for the Verification service SOP Class.

Maximum number of simultaneous Associations unlimited

**Table 3.4:** Number of Associations as an Association Acceptor for Storage AE

#### 3.2.1.2.3 Asynchronous Nature

As illustrated in Table 3.5, The Storage AE does not support asynchronous communication (multiple outstanding transactions over a single Association).

## **3.2.1.2.4** Implementation Identifying Information

The implementation information for the Storage Application Entity is described in Table 3.6.



Maximum number of outstanding asynchronous transactions	0	]
---	---	---

**Table 3.5:** Asynchronous Nature as an Association Initiator for Storage AE

Implementation Class UID	1.2.250.1.59.3.0.3.5.3		
Implementation Version Name	ETIAM_DCMTK_353		

**Table 3.6:** DICOM Implementation Class and Version for Storage AE

### 3.2.1.3 Association Initiation Policy

### 3.2.1.3.1 Description and Sequencing of Activity Send Instances

As described in section 3.1.1.1, a user can manually select instances from Review Mode and request them to be sent to multiple destinations. Each request is forwarded to the "DICOM Store" job queue and processed individually if the "group exportation" option is active (default). Otherwise a job per instance will be created. When the "Send After Acquisition" or "Send on End of Exam" option are active, each acquired instances will be forwarded to the "DICOM Store" job queue for a pre-configured list of target destinations. It can be configured which type of instances (still images, clips, PDF reports, Structured Reports) will be accepted by each destination.

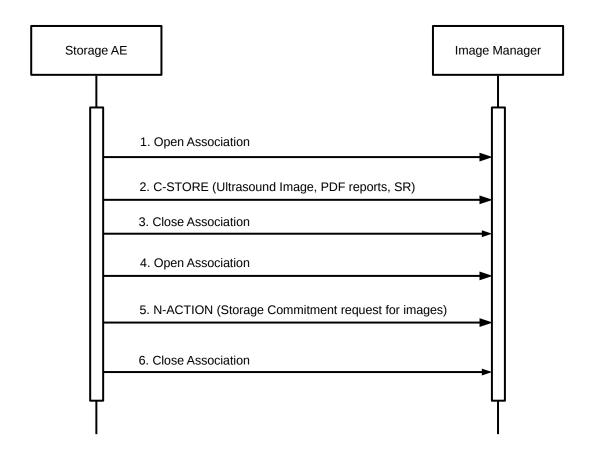
The Storage AE is invoked by the job list interface that is responsible for processing network archival tasks. The job consists of data describing the instances marked for storage and the destination. An internal daemon process triggered by a job for a specific Storage destination initiates a C-STORE request to store instances. If the process successfully establishes an Association to a remote Application Entity, it will transfer each instance one after another via the open Association. Status of the transfer is reported through the job list interface. Only one Storage job will be active at a time. If the C-STORE Response from the remote Application contains a status other than Success or Warning, the Association is aborted and the related Job is switched to a failed state. It will be restarted automatically later.

The Storage AE attempts to initiate a new Association in order to issue a C-STORE request. If the job contains multiple instances then multiple C-STORE requests will be issued over the same Association. If the Remote AE is configured as an archive device, after all instances have been successfully sent, a Storage Commitment request is issued. This Storage Commitment request will be sent over a separate association. Aixplorer will open a separate association for this, send a N-ACTION request to the server and wait for the N-ACTION response on this association. Aixplorer then releases this association, without expecting any N-EVENT-REPORT message. Aixplorer expects N-EVENT-REPORTS messages to be sent over a separate association initiated by the Storage Commitment SCP server.

A possible sequence of interactions between Storage AE and an Image Manager is illustrated in Figure 3.2.1:



- 1. The Storage AE opens an association with the Image Manager,
- 2. Acquired image(s), PDF reports, SR are transmitted to the Image Manager using a C-STORE request and the Image Manager replies with a C-STORE response (status success),
- 3. The Storage AE closes the association with the Image Manager,
- 4. The Storage AE opens an association with the Image Manager,
- 5. A Store Commitment is requested,
- 6. The Storage AE closes the association with the Image Manager.



**Figure 3.2.1:** *Sequencing of Activity - Send Images* 



## **3.2.1.3.2** Proposed Presentation Contexts

Each time an association is initiated, the Association Initiator proposes a number of Presentation Contexts to be used on that association. The Presentation Contexts proposed by Aixplorer for a C-Store service are defined in Table 3.7.

Presentation Context Table					
Ab	stract Syntax	Transfer S	yntax	Role	Extended
Name	UID	Name	UID	Koie	Negotiation
		Implicit VR Little Endian	1.2.840.10008.1.2	SCU	NONE
Ultrasound		Explicit VR Little Endian	1.2.840.10008.1.2.1	SCU	NONE
Image	1.2.840.10008.5.1.4.1.1.6.1	Explicit VR Big Endian	1.2.840.10008.1.2.2	SCU	NONE
Storage	1.2.840.10008.3.1.4.1.1.0.1	JPEG Baseline : Default Trans-			
J		fer Syntax for Lossy JPEG 8 1.2.840.10008.1.2.4.50		SCU	NONE
		Bit Image Compression			
		JPEG Lossless Compressed	1.2.840.10008.1.2.4.70	SCU	NONE
		Implicit VR Little Endian	1.2.840.10008.1.2	SCU	NONE
Ultrasound		Explicit VR Little Endian	1.2.840.10008.1.2.1	SCU	NONE
Multi-		Explicit VR Big Endian	1.2.840.10008.1.2.2	SCU	NONE
Frame	1.2.840.10008.5.1.4.1.1.3.1	JPEG Baseline : Default Trans-			
Image		fer Syntax for Lossy JPEG 8	1.2.840.10008.1.2.4.50	SCU	NONE
Storage		Bit Image Compression			
		JPEG Lossless Compressed 1.2.840.10008.1.2.4.70		SCU	NONE
		MPEG2 Main Profile @ Main Level	1.2.840.10008.1.2.4.100	SCU	NONE
		Implicit VR Little Endian	1.2.840.10008.1.2	SCU	NONE
(Retired)		Explicit VR Little Endian	1.2.840.10008.1.2.1	SCU	NONE
Ultrasound		Explicit VR Big Endian	1.2.840.10008.1.2.2	SCU	NONE
Image	1.2.840.10008.5.1.4.1.1.6	JPEG Baseline : Default Trans-			
Storage		fer Syntax for Lossy JPEG 8	1.2.840.10008.1.2.4.50	SCU	NONE
		Bit Image Compression			
		JPEG Lossless Compressed	1.2.840.10008.1.2.4.70	SCU	NONE
(Datinad)		Implicit VR Little Endian	1.2.840.10008.1.2	SCU	NONE
(Retired) Ultrasound		Explicit VR Little Endian	1.2.840.10008.1.2.1	SCU	NONE
Multi-		Explicit VR Big Endian	1.2.840.10008.1.2.2	SCU	NONE
Frame	1.2.840.10008.5.1.4.1.1.3	JPEG Baseline : Default Trans-			
Image	1.2.070.10000.3.1.7.1.1.3	fer Syntax for Lossy JPEG 8	1.2.840.10008.1.2.4.50	SCU	NONE
Storage		Bit Image Compression			
Storage		JPEG Lossless Compressed	1.2.840.10008.1.2.4.70	SCU	NONE



		MPEG2 Main Profile @ Main Level	1.2.840.10008.1.2.4.100	SCU	NONE
Encapsu-		Implicit VR Little Endian	1.2.840.10008.1.2	SCU	NONE
lated PDF	1.2.840.10008.5.1.4.1.1.104.1	Explicit VR Little Endian	1.2.840.10008.1.2.1	SCU	NONE
Storage	1.2.840.10008.3.1.4.1.1.104.1	Explicit VR Big Endian	1.2.840.10008.1.2.2	SCU	NONE
Comprehen-		Implicit VR Little Endian	1.2.840.10008.1.2	SCU	NONE
sive SR	1.2.840.10008.5.1.4.1.1.88.33	Explicit VR Little Endian	1.2.840.10008.1.2.1	SCU	NONE
Storage	1.2.640.10006.3.1.4.1.1.88.33	Explicit VR Big Endian	1.2.840.10008.1.2.2	SCU	NONE

 Table 3.7: Proposed Presentation Contexts for Activity Send instances

Presentation Contexts for Retired SOP Class will only be proposed if Aixplorer has been configured to send instances with the retired SOP Class. If a remote AE is configured as a Store Commit server, Aixplorer will propose Presentation Contexts as shown in Table 3.8 for the second association.

	Presentation Context Table					
Abstract Syntax		Transfer Syntax		Role	Extended	
Name	UID	Name	UID	Kole	Negotiation	
Storage Commit-		Implicit VR Little Endian	1.2.840.10008.1.2	SCU	NONE	
ment Push Model	1.2.840.10008.1.20.1	Explicit VR Little Endian	1.2.840.10008.1.2.1	SCU	NONE	

**Table 3.8:** Proposed Presentation Contexts for AE and Storage Commitment SCU Activity

## 3.2.1.3.3 SOP Specific Conformance for Storage SOP Class

Aixplorer applies the following rules for its proposed presentation contexts:

- All uncompressed transfer syntaxes are proposed for Storage operations,
- If an image is encoded, its corresponding native transfer syntax is also proposed, and will be preferred by the SCU if both compressed and uncompressed transfer syntaxes are accepted by the SCP,
- If the SCP does not accept encoded transfer syntaxes, Aixplorer will uncompress the related images on the fly.



The DICOM images created by Aixplorer conform to the DICOM IOD definitions (Standard extended IODs). They don't contain any additional private elements.

The DICOM Encapsulated PDF instances created by Aixplorer conform to the DICOM Encapsulated PDF IOD (Standard extended IODs). They don't contain any additional private elements.

The Structured Report instances created by Aixplorer conform to the Comprehensive Structured Report IOD (Standard extended IODs). They don't contain any additional private elements. *Structure of created instances is described in Annex A.1*.

The behavior of Storage AE when encountering status codes in a C-STORE response is summarized in the Table 3.9. A failed Job will be automatically restarted. The delay between resending failed jobs and the number of retries is configurable. If a job keeps failing and reach the number of retries then it will be reschedule at the end of the queue.

The behavior of Storage AE during communication failure is summarized in the Table 3.10.

### 3.2.1.3.4 SOP Specific Conformance for Storage Commitment SOP Class

#### **3.2.1.3.4.1** Storage Commitment Operations (N-ACTION)

The Storage AE will request storage commitment for encapsulated PDF, US single and multi-frame images and Structured Reports if the Remote AE is configured as an archive device with storage commitment facilities and a presentation context for the Storage Commitment Push Model has been accepted. The Storage AE will consider that encapsulated PDF, or US single and multi frame images or Structured Reports are not committed until a N-EVENT-REPORT is received for the Transaction UID. The number of committed files per exam is available in "Patient Directory" window. The Storage AE does not send the optional Storage Media FileSet ID & UID attributes or the Referenced Study Component Sequence Attribute in the N-ACTION. The behavior of Storage AE when encountering status codes in a N-ACTION response is summarized in Table 3.11.

The behavior of Storage AE during communication failure is summarized in Table 3.12.

#### **3.2.1.3.4.2** Storage Commitment Notifications (N-EVENT-REPORT)

The Storage AE is capable of receiving a N-EVENT-REPORT notification if it has successfully negotiated a Presentation Context for the Storage Commitment Push Model. However, such notifications are never expected on the same association as the one used to convey the N-ACTION request. The behavior of Storage AE when receiving Event Types within the N-EVENT-REPORT is summarized in Table 3.13.

The reasons for returning specific status codes in a N-EVENT-REPORT response are summarized in the Table 3.14.



Service Status	Further Meaning	Error Code	Behavior
Success	Success	0000	The SCP has successfully stored the SOP Instance. If all SOP Instances in a send job have status success then the job is marked as complete.
Refused	Out of Resource	A700- A7FF	The Association is aborted using A-ABORT and the send job is marked as failed. The status meaning is logged and the job failure is reported to the user via the job control application. This is a transient failure.
Error	Data Set does not match SOP Class	A900- A9FF	The Association is aborted using A-ABORT and the send job is marked as failed. The status meaning is logged and the job failure is reported to the user via the job control application.
	Cannot Under- stand	C000- CFFF	The Association is aborted using A-ABORT and the send job is marked as failed. The status meaning is logged and the job failure is reported to the user via the job control application.
Warning	Coercion of Data elements	B000	Image transmission is considered successful but the status meaning is logged.
waining	Elements Data Set does not match SOP Class	B007	Image transmission is considered successful but the status meaning is logged.
	Elements Discarded	B006	Image transmission is considered successful but the status meaning is logged.
*	*	Any other status code.	The Association is aborted using A-ABORT and the send job is marked as failed. The status code is logged and the job failure is reported to the user via the job control application.

 Table 3.9: Storage C-STORE response Status Handling Behavior



Exception	Behavior
	The Association is aborted using A-ABORT and the send
Timeout	job is marked as failed. The reason is logged and the job
	failure is reported to the user via the job control interface.
Association abouted by the	The send job is marked as failed. The reason is logged and
Association aborted by the SCP or network layers	the job failure is reported to the user via the job control
	interface.

 Table 3.10: Storage Communication Failure Behavior

Service Status	Further Meaning	Error Code	Behavior
Success	Success	0000	The request for storage commitment is considered successfully sent.
*	*	Any other status code.	The Association is aborted using A-ABORT and the request for storage commitment is marked as failed. The status meaning is logged and reported to the user.

 Table 3.11: Storage Commitment N-ACTION Response Status Handling Behavior

Exception	Behavior	
	The Association is aborted using A-ABORT and the send	
Timeout	job is marked as failed. The reason is logged and the job	
	failure is reported to the user via the job control application.	
Association aborted by the	The send job is marked as failed. The reason is logged and	
SCP or network layers	the job failure is reported to the user via the job control	
SCF of fletwork layers	application.	

 Table 3.12: Storage Commitment Communication Failure Behavior



Event Type Name	Event Type ID	Behavior
Storage Commitment Request Successful	1	The Referenced SOP Instances under Referenced SOP Sequence (0008,1199) are marked within the database and PDE window as "Committed" Successfully. Studies with all their instances marked as "Committed" are candidates for "Automatic Deletion after Commit" from the local database. Studies will not be deleted if they are marked with a lock flag.
Storage Commitment Request Complete- Failures Exist	2	The Referenced SOP Instances under Referenced SOP Sequence (0008,1199) are treated in the same way as in the success case (Event Type 1). The Referenced SOP Instances under Failed SOP Sequence (0008,1198) are marked within the database as "Not Committed". The Failure Reasons are logged and the job failure is reported to the user via the job control application. A send job that failed storage commitment will not be automatically restarted but can be restarted by user interaction.

**Table 3.13:** Storage Commitment N-EVENT-REPORT behavior



Service Status	Further Meaning	Error Code	Reasons
Success	Success	0000	The storage commitment result has been successfully received.
	Unrecognized Operation	0211H	The Transaction UID in the N-EVENT-REPORT request is not recognized (was never issued within a N-ACTION request).
Failure	Resource Limitation	0213Н	The Transaction UID in the N-EVENT-REPORT request has expired (no N-EVENT-REPORT was received within a configurable time limit).
	No Such Event Type	0113H	An invalid Event Type ID was supplied in the N-EVENT-REPORT request.
	Processing Failure	0110H	An internal error occurred during processing of the N-EVENT-REPORT. A short description of the error will be returned in Error Comment (0000,0902).
	Invalid Argument Value	0115H	One or more SOP Instance UIDs with the Referenced SOP Sequence (0008,1199) or Failed SOP Sequence (0008,1198) was not included in the Storage Commitment Request associated with this Transaction UID. The unrecognized SOP Instance UIDs will be returned within the Event Information of the N-EVENT-REPORT response.

 Table 3.14: Storage Commitment N-EVENT-REPORT Response Status Reasons



## 3.2.1.4 Association Acceptance Policy

## 3.2.1.4.1 Activity - Receive Storage Commitment Response

## 3.2.1.4.1.1 Description and Sequencing of Activities

When the Storage AE has sent its storage commitment N-ACTION messages to a server, it expects to be notified of responses by N-EVENT-REPORT messages on separate associations. A possible sequence of interactions between Storage AE and an Image Manager is illustrated in Figure 3.2.2.

- 1. The Image Manager opens an association with Storage AE,
- 2. The Image Manager send the Storage Commitment responses,
- 3. The Images manager closes the association with the Storage AE.

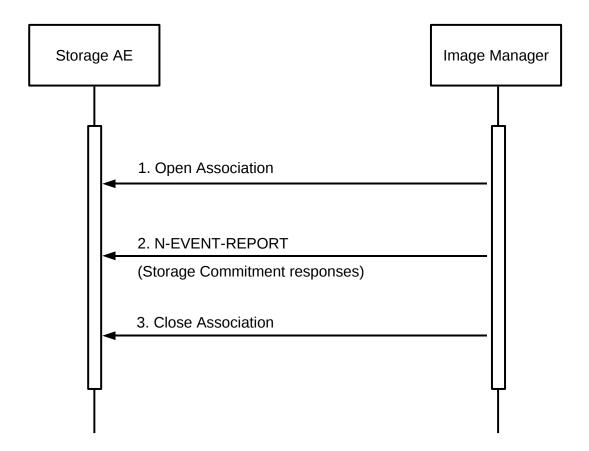


Figure 3.2.2: Sequencing of Activity - Receive Storage Commitment Response



The Storage AE may reject association attempts as shown in Table 3.15. The Result, Source and Reason/Diag columns represent the values returned in the appropriate fields of an ASSOCIATE-RJ PDU (see PS 3.8, Section 9.3.4). The contents of the Source column is abbreviated to save space and the meaning of the abbreviations are:

- a 1 DICOM UL service-user,
- b 2 DICOM UL service-provider (ASCE related function),
- c 3 DICOM UL service-provider (Presentation related function).

Result	Source	Reason/Diag	Explanation
2- rejected- transient	c	temporary congestion	No association can be accepted at this time because insufficient resources are available ( <i>e.g.</i> memory, processes, threads). An association request with the same parameters may succeed at a later time.
1- rejected- permanent	a	2 - application- context-name- not-supported	The association request contained an unsupported Application Context Name. An association request with the same parameters will not succeed at a later time.
1- rejected- permanent	b	1-no-reason- given	The association request could not be parsed. An association request with the same format will not succeed at a later time.

**Table 3.15:** Association Rejection Reasons

## **3.2.1.4.1.2** Accepted Presentation Contexts

The Storage AE will accept Presentation Contexts as shown in Table 3.16.

## 3.2.1.4.1.3 SOP Specific Conformance for Storage Commitment SOP Class

## 3.2.1.4.1.3.1. Storage Commitment Notifications (N-EVENT-REPORT)

Upon receipt of a N-EVENT-REPORT the exam status in the Patient Directory associated with the Transaction UID will be updated.

The behavior of Storage AE when receiving Event Types within the N-EVENT-REPORT is summarized in Table 3.13.

The reasons for returning specific status codes in a N-EVENT-REPORT response are summarized in Table 3.14.



	Presentation Context Table								
Ab	stract Syntax	Transfer Sy	Role	Extended					
Name	UID	Name	UID	Kole	Negotiation				
Storage Commit- ment Push	1.2.840.10008.1.20.1	Implicit VR Little Endian	1.2.840.10008.1.2	SCU	NONE				
Model		Explicit VR Little Endian	1.2.840.10008.1.2.1	SCU	NONE				
Verification	1.2.840.10008.1.1	Implicit VR Little Endian	1.2.840.10008.1.2	SCP	NONE				
SOP Class									

Table 3.16: Acceptable Presentation Contexts for Activity Receive Storage Commitment Response

## 3.2.1.4.1.3.2. SOP Specific Conformance for Verification SOP Class

The Storage AE provides standard conformance to the Verification SOP Class as a SCP. If the C-ECHO request was successfully received, a 0000 (Success) status code will be returned in the C-ECHO response. Otherwise, a C000 (Error-Cannot Understand) status code will be returned in the C-ECHO response.

## 3.2.2 Workflow Application Entity Specification

#### **3.2.2.1 SOP Classes**

The Worflow AE provides Standard Conformance to the DICOM 3.0 SOP Classes described in Table 3.17.

SOP Class Name	SOP Class UID	SCU	SCP
Modality Worklist Information Model - FIND	1.2.840.10008.5.1.4.31	Yes	No
Modality Performed Procedure Step	1.2.840.10008.3.1.2.3.3	Yes	No

**Table 3.17:** SOP Classes for AE Workflow

#### 3.2.2.2 Association Policies

#### 3.2.2.2.1 General

As illustrated in Table 3.18, the DICOM 3.0 standard Application context is always specified for each association.



**Table 3.18:** *DICOM Application Context for Workflow AE* 

#### 3.2.2.2.2 Number of Associations

The Worflow AE may initiate two Associations at a time (see Table 3.19):

- One Worklist request,
- One association at a time for a Performed Procedure Step transfer request.

Movimum number of cimultoneous Associations	1 Worklist
Waximum number of simultaneous Associations	1 MPPS

**Table 3.19:** Number of Associations as an Association Initiator for Worflow AE

#### 3.2.2.2.3 Asynchronous Nature

As illustrated in Table 3.20, the Worflow AE does not support asynchronous communication (multiple outstanding transactions over a single Association).

Maximum number of outstanding asynchronous transactions 0

**Table 3.20:** Asynchronous Nature as an Association Initiator for Worflow AE

#### 3.2.2.4 Implementation Identifying Information

The implementation information for the Worflow Application Entity is described in Table 3.21.

### **3.2.2.3** Association Initiation Policy

#### 3.2.2.3.1 Activity - Refresh Worklist

#### 3.2.2.3.1.1 Description and Sequencing of Activity

The request for a Worklist Update is initiated by user interaction, *i.e.* pressing the buttons "Update Worklist" or automatically at specific time intervals, configurable by the user. All Modality Worklist operations are performed synchronously and Aixplorer always requests all items. Query for the Scheduled Station AE Title, Scheduled Procedure Step Start Date (actual



Implementation Class UID	1.2.250.1.59.3.0.3.5.3				
Implementation Version Name	ETIAM_DCMTK_353				

**Table 3.21:** DICOM Implementation Class and Version for Worflow AE

date, last two days, last seven days), Modality (US) are configurable by a Service Engineer. To protect the system from overflow, Aixplorer can be configured to limit the number of processed Worklist responses to a configurable maximum.

For each basic query of a remote application entity for a Modality Worklist list of items, Aixplorer will initiate an association, send a C-FIND request command, wait in blocking mode for all C-FIND responses, and then release the association. A possible sequence of interactions between the Workflow AE and a Departmental Scheduler (*e.g.* a device such as a RIS or HIS which supports the Modality Worklist SOP Class as a SCP) is illustrated in Figure 3.2.3:

- 1. The Workflow AE opens an association with the Departmental Scheduler;
- 2. The Workflow AE sends a C-FIND request to the Departmental Scheduler containing the Worklist Query attributes;
- 3. The Departmental Scheduler returns a C-FIND response containing the requested attributes of the first matching Worklist Item;
- 4. The Departmental Scheduler returns another C-FIND response containing the requested attributes of the second matching Worklist Item;
- 5. The Departmental Scheduler returns another C-FIND response with status Success indicating that no further matching; Worklist Items exist. This example assumes that only 2 Worklist items match the Worklist Query;
- 6. The Workflow AE closes the association with the Departmental Scheduler;
- 7. The user selects a Worklist Item from the Worklist and prepares to acquire new images.

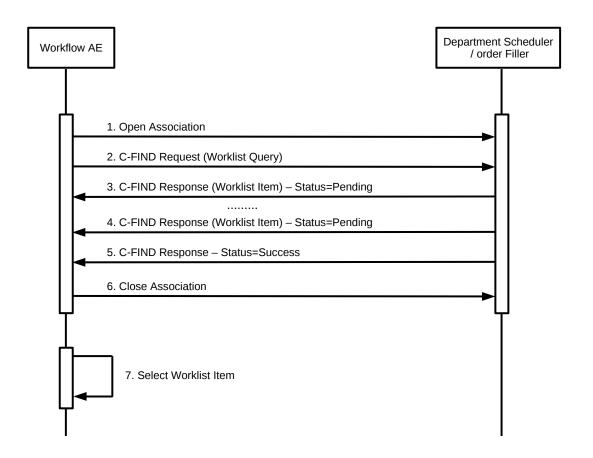
## **3.2.2.3.1.2** Proposed Presentation Contexts

Each time an association is initiated, the Association Initiator proposes a number of Presentation Contexts to be used on that association. The Presentation Contexts proposed by Aixplorer for a C-Find service are defined in Table 3.22.

#### 3.2.2.3.1.3 Specific Conformance for Worklist Management SOP Class

The behavior of Aixplorer when encountering status codes in a Modality Worklist C-FIND response is summarized in Table 3.23. If any other SCP response status than "Success" or





**Figure 3.2.3:** *Sequencing of Activity - Worklist SCU* 

Presentation Context Table								
Abstra	Role	Extended						
Name	UID	Name	Kole	Negotiation				
Modality Worklist		Implicit VR Little Endian	1.2.840.10008.1.2	SCU	NONE			
Information Model	1.2.840.10008.5.1.4.31	Explicit VR Little Endian	1.2.840.10008.1.2.1	SCU	NONE			
information woder		Explicit VR Big Endian	1.2.840.10008.1.2.2	SCU	NONE			

**Table 3.22:** Proposed Presentation Contexts for Workflow AE and Worklist SCU Activity



Service Status	Further Meaning	Error Code	Behavior
Success	Success	0000	The SCP has completed the matches. Worklist items are available for display or further processing.
Refused	Out of Resource	A700	The Association is aborted using A-ABORT and the Worklist query is marked as failed. The status meaning is logged and reported to the user. Any additional error information in the Response will be logged.
Failed	Identifier does not match SOP Class	A900	The Association is aborted using A-ABORT and the Worklist query is marked as failed. The status meaning is logged and reported to the user.
	Unable to Process	CFFF	The Association is aborted using A-ABORT and the Worklist query is marked as failed. The status meaning is logged and reported to the user.
Cancel	Matching terminated due to Cancel request	FE00	If the query was canceled due to too may Worklist items then the SCP has completed the matches. Worklist items are available for display or further processing. Otherwise, the Association is aborted using A-ABORT and the Worklist query is marked as failed. The status meaning is logged.
Pending	Matches are continuing	FF00	The Worklist item contained in the Identifier is collected for later display.
	Matches are continuing – Warning that one or more Optional Keys were not supported	FF01	The Worklist item contained in the Identifier is collected for later display or further processing. The status meaning is logged only once for each C-FIND operation.
*	*	Any other status code.	The Association is aborted using A-ABORT and the Worklist is marked as failed. The status meaning is logged and reported to the user. Any additional error information in the Response will be logged.

 Table 3.23: Modality Worklist C-FIND response status handling behavior



"Pending" is received by Aixplorer, a notification will appear on the user interface.

The behavior of Aixplorer during communication failure is summarized in Table 3.24.

Exception	Behavior				
	The Association is aborted using A-ABORT and the Work-				
Timeout	list query marked as failed. The reason is logged and reported to the user if an interactive query.				
	1				
Association aborted by the	The Worklist query is marked as failed. The reason is				
SCP or network layers	logged and reported to the user.				

Table 3.24: Modality Worklist Communication Failure Behavior

Acquired images will always¹ use the Study Instance UID specified for the Scheduled Procedure Step (if available). If an acquisition is unscheduled, a Study Instance UID will be generated locally. Table 3.25 below provides a description of Aixplorer Worklist Request Identifier and specifies the attributes that are copied into the images. Unexpected attributes returned in a C-FIND response are ignored. Requested return attributes not supported by the SCP are set to have no value. Non-matching responses returned by the SCP due to unsupported optional matching keys are ignored. No attempt is made to filter out possible duplicate entries.

Module Name	Tag	VR	VM	M	R	Q	D	IOD
Attribute Name								
SOP Common								
Specific Character Set	(0008,0005)	CS	1-n		X			
Scheduled Procedure Step								
Scheduled Procedure Step Sequence	(0040,0100)	SQ	1		X			
> Scheduled Station AET	(0040,0001)	AE	1-n	S			X	
> Scheduled Procedure Step Start Date	(0040,0002)	DA	1	R			X	
> Scheduled Procedure Step Start Time	(0040,0003)	TM	1		X		X	
> Scheduled Procedure Step End Date	(0040,0004)	DA	1		X		X	
> Scheduled Procedure Step End Time	(0040,0005)	TM	1		X		X	
> Modality	(0008,0060)	CS	1	S	X		X	X
> Scheduled Performing Physician's	(0040,0006)	PN	1		X		X	X
Name								
> Scheduled Procedure Step Description	(0040,0007)	LO	1		X		X	x
> Scheduled Station Name	(0040,0010)	SH	1-n		X		X	X
> Scheduled Procedure Step Location	(0040,0011)	SH	1		X		X	x

<sup>&</sup>lt;sup>1</sup>Except if UID is not valid or DICOM administrator setting forced.



> Scheduled Protocol Code Sequence	(0040,0008)	SQ	1-n	X	X	x
>> Code Value	(0008,0100)	SH	1	X	X	X
>> Coding Scheme Designator	(0008,0102)	SH	1	X	X	X
>> Coding Scheme Version	(0008,0103)	SH	1	X	X	X
>> Code Meaning	(0008,0104)	LO	1	X	X	X
> Pre-Medication	(0040,0012)	LO	1	X	X	
> Scheduled Procedure Step ID	(0040,0009)	SH	1	X	X	x
> Requested Contrast Agent	(0032,1070)	LO	1	X	X	
> Scheduled Procedure Step status	(0040,0020)	CS	1	X	X	
> Comments on the Scheduled Procedure	(0040,0400)	LT	1	X	X	
Step						
Requested Procedure						
Requested Procedure ID	(0040,1001)	SH	1	X	X	x
Requested Procedure Description	(0032,1060)	LO	1	X	X	x
Reason for the Requested Procedure	(0040,1002)	LO	1	X	X	
Study Instance UID	(0020,000D)	UI	1	X	X	x
Referenced Study Sequence	(0008,1110)	SQ	1	X	X	x
> Referenced SOP Class UID	(0008,1150)	UI	1	X	X	x
> Referenced SOP Instance UID	(0008,1155)	UI	1	X	X	x
Requested Procedure Priority	(0040,1003)	SH	1	X	X	
Patient Transport Arrangements	(0040,1004)	LO	1	X	X	
Requested Procedure Code Sequence	(0032,1064)	SQ	1	X	X	x
> Code Value	(0008,0100)	SH	1	X	X	x
> Coding Scheme Designator	(0008,0102)	SH	1	X	X	x
> Coding Scheme Version	(0008,0103)	SH	1	X	X	x
> Code Meaning	(0008,0104)	LO	1	X	X	x
Names of intended recipients of results	(0040,1010)	PN	1-n	X	X	x
Requested Procedure Comments	(0040,1400)	LT	1	X	X	x
Imaging Service Request						
Accession Number	(0008,0050)	SH	1	X	X	X
Requesting Physician	(0032,1032)	PN	1	X	X	x
Referring Physician's Name	(0008,0090)	PN	1	X	X	x
Requesting Service	(0032,1033)	LO	1	X	X	
Reason for the Imaging Service Request	(0040,2001)	LO	1	X	X	
(RET)						
Imaging service request comments	(0040,2400)	LT	1	X	X	
Placer Order number/imaging service re-	(0040,2016)	LO	1	X	X	
quest						
Visit Identification						
Admission ID	(0038,0010)	LO	1	X	X	
Visit Status					_	



Current Patient Location	(0038,0300)	LO	1		X	X	
Visit Relationship							
Referenced Patient Sequence	(0008,1120)	SQ	1		X	X	X
> Referenced SOP Class UID	(0008,1150)	UI	1		X	X	X
> Referenced SOP Instance UID	(0008,1155)	UI	1		X	X	x
Patient Identification							
Patient Name	(0010,0010)	PN	1	*	X	X	X
Patient ID	(0010,0020)	LO	1		X	X	x
Issuer of Patient ID	(0010,0021)	LO	1		X	X	X
Other Patient IDs	(0010,1000)	LO	1-n		X	X	X
Patient Demographic							
Patient's Birth Date	(0010,0030)	DA	1		X	X	x
Patient's Birth time	(0010,0032)	TM	1		X	X	X
Patient's Sex	(0010,0040)	CS	1		X	X	x
Patient's Weight	(0010,1030)	DS	1		X	X	X
Patient's Size	(0010,1020)	DS	1		X	X	X
Confidentiality constraint on patient data	(0040,3001)	LO	1		X	X	
Patient comments	(0010,4000)	LT	1		X	X	X
Ethnic Group	(0010,2160)	SH	1		X	X	X
Patient Medical							
Patient State	(0038,0500)	LO	1		X	X	
Pregnancy Status	(0010,21C0)	US	1		X	X	
Medical Alerts	(0010,2000)	LO	1-n		X	X	
Allergies	(0010,2110)	LO	1-n		X	X	
Special Needs	(0038,0050)	LO	1		X	X	
Additional patient History	(0010,21B0)	LT	1		X	X	
Last Menstrual Date	(0010,21D0)	DA	1		X	X	

 Table 3.25: Worklist Request Identifier

## Table 3.25 should be read as follows:

Module Name: The name of the associated module for supported worklist attributes. Attribute Name: Attributes supported to build an Aixplorer Worklist Request Identifier.

Tag: DICOM tag for this attribute. VR: DICOM VR for this attribute. VM: DICOM VM for this attribute.

M: Matching keys for Worklist Update. A "S" will indicate that Aixplorer

will supply an attribute value for Single Value Matching, a "R" will indicate Range Matching and a "\*" will denote wildcard matching.



R: Return keys. An "x" will indicate that Aixplorer will supply this at-

tribute as Return Key with zero length for Universal Matching. The Aixplorer will support retired date format (yyyy.mm.dd) for "Patient's Birth Date" and "Scheduled Procedure Step Start Date" in the response identifiers. For "Scheduled Procedure Step Start Time" also retired time

format as well as unspecified time components are supported.

O: Interactive Query Key.

D: Displayed keys. An "x" indicates that this Worklist attribute is dis-

played to the user during a patient registration dialog. For example, Patient Name will be displayed when registering the patient prior to an

examination.

IOD: An "x" indicates that this Worklist attribute is included into all Object

Instances created during performance of the related Procedure Step.

The default Query Configuration is set to all Worklist items. Optionally, additional matching for the own AET, US modality<sup>2</sup>, and a period of time is configurable.

## 3.2.2.3.2 Activity - Acquire images

## 3.2.2.3.2.1 Description and Sequencing of Activities

After Patient registration, Aixplorer is awaiting the first image acquisition. The trigger to create a MPPS SOP Instance is derived from this event. An Association to the configured MPPS SCP system is established immediately and the related MPPS SOP Instance will be created. The final state of the MPPS is automatically set to:

- "COMPLETED" when user close the exam by either pressing the "End of Exam" button on the control panel or by pressing "new patient" on the touch screen.
- "DISCONTINUED" when user press the "Cancel Exam" button on the touch screen. In the "Discontinued" case, the discontinuation reason is automatically set to "Doctor cancel procedure" or "equipment failure".

Aixplorer only supports a 0-to-1 relationship between Scheduled and Performed Procedure Steps. Aixplorer initiates an Association to issue both:

- a N-CREATE request according to the CREATE Modality Performed Procedure Step SOP Instance operation;
- a N-SET request to update the contents and state of the MPPS according to the SET Modality Performed Procedure Step Information operation.

<sup>&</sup>lt;sup>2</sup>Modality value can be adjusted by a DICOM administrator



A possible sequence of interactions between the Workflow AE and a Departmental Scheduler (e.g. a device such as a RIS or HIS which supports the MPPS SOP Class as a SCP) is illustrated in Figure 3.2.4:

- 1. The Workflow AE opens an association with the Departmental Scheduler;
- 2. The Workflow AE sends a N-CREATE request to the Departmental Scheduler to create an MPPS instance with status of "IN PROGRESS" and create all necessary attributes. The Departmental Scheduler acknowledges the MPPS creation with a N-CREATE response (status success);
- 3. The Workflow AE closes the association with the Departmental Scheduler;
- 4. All images are acquired and stored in the local database;
- 5. The Workflow AE opens an association with the Departmental Scheduler;
- 6. The Workflow AE sends a N-SET request to the Departmental Scheduler to update the MPPS instance with status of "COMPLETED" and set all necessary attributes. The Departmental Scheduler acknowledges the MPPS update with a N-SET response (status success);
- 7. The Workflow AE closes the association with the Departmental Scheduler.

#### **3.2.2.3.2.2** Proposed Presentation Contexts

The Worflow AE will propose Presentation Contexts as shown in Table 3.27.

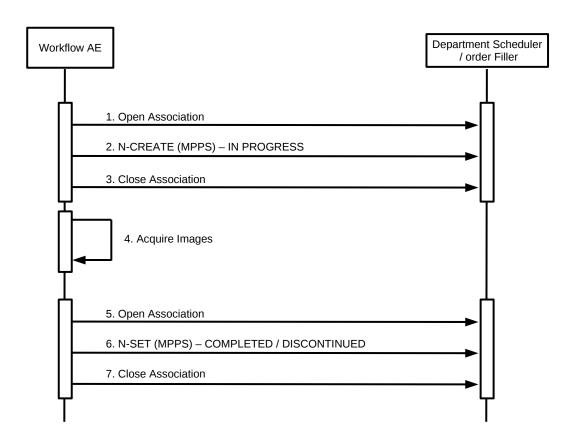
Presentation Context Table							
Abstract Syntax		Transfer S	Role	Extended			
Name	UID	Name	UID	Kole	Negotiation		
Modality		Implicit VR Little Endian	1.2.840.10008.1.2	SCU	NONE		
Performed	1.2.840.10008.3.1.2.3.3	Explicit VR Little Endian	1.2.840.10008.1.2.1	SCU	NONE		
Procedure Step		Explicit VR Big Endian	1.2.840.10008.1.2.2	SCU	NONE		

Table 3.27: Proposed Presentation Contexts for Workflow AE and MPPS SCU Activity

#### 3.2.2.3.2.3 Specific Conformance for MPPS SOP Class

The behavior of Aixplorer when encountering status codes in an MPPS N-CREATE or N-SET response is summarized in Table 3.28. If any other SCP response status than "Success" or "Warning" is received by Aixplorer, a notification will appear on the user interface.





**Figure 3.2.4:** *Sequencing of Activity - MPPS SCU* 



Service Status	Further Meaning	Error Code	Behavior
Success	Success	0000	The SCP has completed the operation successfully.
Failure	Processing Failure  - Performed Procedure Step Object may no longer be updated	0110	The Association is aborted using A-ABORT and the MPPS is marked as failed. The status meaning is logged and reported to the user.
Warning	Attribute Value Out of Range	0116H	The MPPS operation is considered successful but the status meaning is logged.
*	*	Any other status code.	The Association is aborted using A-ABORT and the MPPS is marked as failed. The status meaning is logged and reported to the user.

 Table 3.28: MPPS N-CREATE / N-SET Response Status Handling Behavior

Exception	Behavior
	The Association is aborted using A-ABORT and MPPS
Timeout	marked as failed. The reason is logged and reported to the
	user.
Association aborted by the	The MPPS is marked as failed. The reason is logged and
SCP or network layers	reported to the user.

 Table 3.29: MPPS Communication Failure Behavior



The behavior of Workflow AE during communication failure is summarized in Table 3.29. Table 3.30 provides a description of the MPPS N-CREATE and N-SET request identifiers sent by Aixplorer. Empty cells in the N-CREATE and N-SET columns indicate that the attribute is not sent. An "x" indicates that an appropriate value will be sent. A "Zero length" attribute will be sent with zero length.

Attribute Name	Tag	VR	N-CREATE	N-SET	
Specific Character set	(0008,0005)	CS	see Table 5.1		
Performed Procedure Step Relationship					
Scheduled Step Attributes	(0040,0270)	SQ			
Sequence					
> Study Instance UID	(0020,000D)	UI	From Modality Worklist		
> Referenced Study Se-	(0008,1110)	SQ	From Modality Worklist		
quence					
> > Referenced SOP	(0008,1150)	UI			
Class UID					
>> Referenced SOP In-	(0008,1155)	UI			
stance UID					
> Accession Number	(0008,0050)	SH	From Modality Worklist		
			or user input. The user		
			can't modify values pro-		
			vided via Modality Work-		
	(22.42.22.5)	~	list.		
> Placer Order Number /	(0040,0026)	SH	From Modality Worklist		
Imaging Service Request	(0040404)	277	or not send.		
> Requested Procedure	(0040,1001)	SH	From Modality Worklist		
ID	(0022 1064)	0.0			
> Requested Procedure	(0032,1064)	SQ	From Modality Worklist		
Code Sequence	(0022 1060)	1.0	T		
> Requested Procedure	(0032,1060)	LO	From Modality Worklist		
Description	(0040,0000)	CII	English Madal's Walling		
> Scheduled Procedure	(0040,0009)	SH	From Modality Worklist		
Step ID  > Scheduled Procedure	(0040,0007)	LO	From Modality Worklist		
Step Description	(0040,0007)	LU	From Modanty Workinst		
	(0040,0008)	50	From Modelity Worklist		
> Scheduled Protocol Code Sequence	(0040,0008)	SQ	From Modality Worklist		
Patient's Name	(0010,0010)	PN	From Modality Worklist		
rautill 8 Ivallit	(0010,0010)	FIN	or user input. The user		
			can't modify values pro-		
			vided via Modality Work-		
			list.		
			1151.		



or user input. The user	
can't modify values pro-	
vided via Modality Work-	
list.	
Issuer Of Patient ID (0010,0021) LO From Modality Worklist	
or empty. The user can't	
modify values provided	
via Modality Worklist.	
Patient's Birth Date (0010,0030) DA From Modality Worklist	
or user input. The user	
can modify values pro-	
vided via Modality Work-	
list.	
Patient's Sex (0010,0040) CS From Modality Worklist	
or user input. The user	
can modify values pro-	
vided via Modality Work-	
list.	
Referenced Patient Se- (0008,1120) SQ From Modality Worklist	
quence or zero length. The user	
can modify values pro-	
vided via Modality Work-	
list.	
Admission ID (0038,0010) LO From Modality Worklist.	
Performed Procedure Step Information	
Performed Procedure (0040,0253) SH Automatically created but	
Step ID can be modified by the	
user. From Modality	
Worklist or user input.	
Performed Station AE Ti- (0040,0241) AE Aixplorer AE Title	
tle	
Performed Station Name (0040,0242) SH From configuration	
Performed Location (0040,0243) SH From configuration	
Performed Procedure (0040,0244) DA Actual start date	
Step Start Date	
Performed Procedure (0040,0245) TM Actual start time	
Step Start Time	
Performed Procedure (0040,0254) LO Use Study Description	
Step Description Value.	
Performed Procedure (0040,0255) LO Zero length	
Type Description	



Procedure Code Sequence	(0008,1032)	SQ	Copy from Requested Code Sequence (0032,1064)	
Performed Procedure Step End Date	(0040,0250)	DA	Zero length	Actual end date
Performed Procedure Step End Time	(0040,0251)	TM	Zero length	Actual end time
Performed Procedure Step Status	(0040,0252)	CS	IN PROGRESS	DISCONTINUED or COMPLETED
Comments On The Performed Procedure Step	0040,0280	ST	Copy from Comments on the Scheduled Procedure Step (0040,0400) if pro- vided by Modality Work- list.	
Performed Procedure Step Discontinuation Reason Code Sequence	(0040,0281)	SQ	Zero length	If Performed Procedure Step Status (0040,0252) is "DISCONTINUED" then a single item will be present containing an en- try drawn from Context Group 9300.
	Im	age Ac	quisition Results	
Modality	(0008,0060)	CS	US	
Study ID	(0020,0010)	SH	From Modality Worklist	
,			or From Modality Work-	
			list or user input. The user	
			can modify values pro-	
			vided via Modality Work-	
			list.	
Performed Protocol Code Sequence	(0040,0260)	SQ	Zero length	
Performed Series Sequence	(0040,0340)	SQ	Zero length	
> Performing Physician's Name	(0008,1050)	PN		From Modality Worklist or user input. The user can't modify values pro- vided via Modality Work- list.



> Operator's Name	(0008,1070)	PN	From Modality Worklist or user input. The user can't modify values provided via Modality Worklist.
> Protocol Name	(0018,1030)	LO	"Free From"
> Series Instance UID	(0020,000E)	UI	X
> Series Description	(0008,103E)	LO	X
> Retrieve AE Title	(0008,0054)	AE	From Configuration
> Archive Requested	(0040,A494)	CS	X
> Referenced Image Se-	(0008,1140)	SQ	One or more items
quence			
> Referenced SOP	(0008,1150)	UI	x
Class UID			
>> Referenced SOP Instance UID	(0008,1155)	UI	X
> Referenced Non Image	(0008,1140)	SQ	Zero or One item
Composite SOP Instance			
Sequence			
> > Referenced SOP	(0008,1150)	UI	X
Class UID			
>> Referenced SOP Instance UID	(0008,1155)	UI	X

Table 3.30: MPPS N-Create / N-Set Request Identifier

## 3.2.2.4 Association Acceptance Policy

The Worflow AE does not accept Associations.

# 3.2.3 Hardcopy Application Entity Specification

## **3.2.3.1 SOP Classes**

The Hardcopy AE provides Standard Conformance to the DICOM 3.0 SOP Classes described in Table 3.31.

## 3.2.3.2 Association Policies

#### 3.2.3.2.1 General

As illustrated in Table 3.32, the DICOM 3.0 standard Application context is always specified for each association.



SOP Class Name	SOP Class UID	SCU	SCP		
Supported Meta SOP Classes for Basic Print Service					
Basic Grayscale Print Management	1.2.840.10008.5.1.1.9	Yes	No		
Basic Color Print Management	1.2.840.10008.5.1.1.18	Yes	No		
Supported SOP Classes for Basic Grayscale Print Service					
Basic Film Session SOP Class	1.2.840.10008.5.1.1.1	Yes	No		
Basic Film Box SOP Class	1.2.840.10008.5.1.1.2	Yes	No		
Basic Grayscale Image Box SOP Class	1.2.840.10008.5.1.1.4	Yes	No		
Printer SOP Class	1.2.840.10008.5.1.1.16	Yes	No		
Supported SOP Classes for Basic Color Print Service					
Basic Film Session SOP Class	1.2.840.10008.5.1.1.1	Yes	No		
Basic Film Box SOP Class	1.2.840.10008.5.1.1.2	Yes	No		
Basic Color Image Box SOP Class	1.2.840.10008.5.1.1.4.1	Yes	No		
Printer SOP Class	1.2.840.10008.5.1.1.16	Yes	No		

 Table 3.31: SOP Classes for AE Hardcopy

Application Context Name	1.2.840.10008.3.1.1.1
11	

 Table 3.32: DICOM Application Context for Hardcopy AE



#### 3.2.3.2.2 Number of Associations

Hardcopy AE may initiates 1 Association at a time (see Table 3.33).

Maximum number of simultaneous Associations | 1

**Table 3.33:** Number of Associations as an Association Initiator for Hardcopy AE

### 3.2.3.2.3 Asynchronous Nature

As illustred in Table 3.34, Hardcopy AE does not support asynchronous communication (multiple outstanding transactions over a single Association).

Maximum number of outstanding asynchronous transactions 0

Table 3.34: Asynchronous Nature as an Association Initiator for Hardcopy AE

## 3.2.3.2.4 Implementation Identifying Information

The implementation information for the Hardcopy Application Entity is described in Table 3.35.

Implementation Class UID	1.2.250.1.59.3.0.3.5.3		
Implementation Version Name	ETIAM_DCMTK_353		

**Table 3.35:** DICOM Implementation Class and Version for Hardcopy AE

### 3.2.3.3 Association Initiation Policy

#### 3.2.3.3.1 Activity - print images

### 3.2.3.3.1.1 Description and Sequencing of Activity

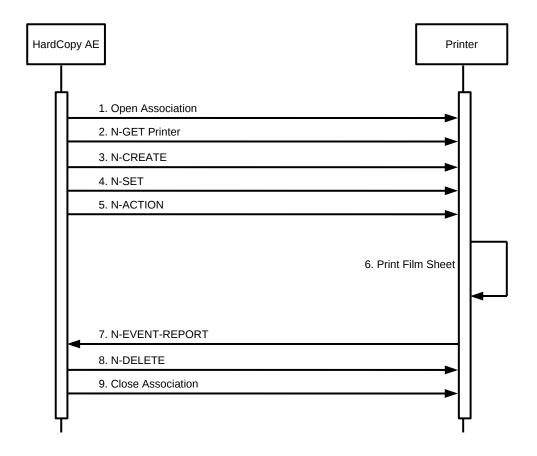
Aixplorer will initiate a separate association with a Print SCP for each print session. After an association has been accepted and is established, Aixplorer will send a print job to the Print Server. Each print job includes the following steps (see Figure 3.2.5):

- Aixplorer first performs a N-GET request to get Printer information;
- Aixplorer requests the server to a N-CREATE a film session SOP instance.

For each film to be printed:



- A N-CREATE request is performed to get a Film Box SOP instance;
- N-SET requests are made to change some film box instance attributes and to fill image boxes with image pixel data;
- If no print collation is needed, a N-ACTION is requested for the Film Box instance;
- This causes the film to be printed;
- If print collation is requested, a N-ACTION is performed on the film session.



**Figure 3.2.5:** *Sequencing of Activity - Print SCU* 

## **3.2.3.3.1.2** Proposed Presentation Contexts

Aixplorer will propose Presentation Contexts as shown in Table 3.36.



	Presentation Context Table					
Abstract Syntax		Transfer Syntax		Role	Extended	
Name	UID	Name	UID	Kole	Negotiation	
Basic Grayscale		Implicit VR Little Endian	1.2.840.10008.1.2	SCU	NONE	
Print  Management	1.2.840.10008.5.1.1.9	Explicit VR Little Endian	1.2.840.10008.1.2.1	SCU	NONE	
Meta SOP Class <sup>1</sup>		Explicit VR Big Endian	1.2.840.10008.1.2.2	SCU	NONE	
Basic Color Print		Implicit VR Little Endian	1.2.840.10008.1.2	SCU	NONE	
Management  Meta SOP Class <sup>1</sup>	1.2.840.10008.5.1.1.18	Explicit VR Little Endian	1.2.840.10008.1.2.1	SCU	NONE	
		Explicit VR Big Endian	1.2.840.10008.1.2.2	SCU	NONE	

<sup>&</sup>lt;sup>1</sup>Only one Abstract Syntax is proposed. Choice is achieved through configuration window.

**Table 3.36:** Proposed Presentation Contexts for Hardcopy AE and Print SCU Activity

## **3.2.3.3.1.3** SOP Specific Conformance for Print SOP Class

If the DICOM Print software is unable to open an association with the selected destination AE, an error message displays in Aixplorer. No message is displayed when successful printing operation responses are received. After an association has been accepted and is established, Aixplorer will send a print job to the Print Server. Each print job includes the following steps:

- Aixplorer first performs a N-GET request to get Printer information;
- Aixplorer requests the server to a N-CREATE a film session SOP instance;
- For each film to be printed:
  - A N-CREATE request is performed to get a Film Box SOP instance;
  - N-SET requests are made to change some film box instance attributes and to fill image boxes with image pixel data;
  - If no print collation is needed, a N-ACTION is requested for the Film Box instance.
     This causes the film to be printed;
  - If print collation is requested, a N-ACTION is performed on the film session.

## 3.2.3.3.1.3.1. Basic Printer SOP Class

Aixplorer can send the following DIMSE commands to a Film Box: N-GET. N-GET is issued by Aixplorer to get Print information. However, this information is not used.



#### 3.2.3.3.1.3.2. Basic Film Session SOP Class

Aixplorer can send the following DIMSE commands to a Film Session: N-CREATE, N-SET, N-ACTION, N-DELETE.

• N-CREATE is issued by Aixplorer to create a Film Session where film boxes will be created. (see Table 3.37):

Attribute Name	Tag ID	Value / Comment
Number of Copies	(2000, 0010)	Default is 1

**Table 3.37:** Number of Copies for Basic Film Session

• N-SET is issued by Aixplorer to change Film Session attributes (see Table 3.38);

Attribute Name	Tag ID	Value / Comment	
Number of Copies	(2000,0010)	Default is 1	
Print Priority	(2000,0020)	HIGH, MED, LOW. Default is MED	
Medium Type	(2000,0030)	PAPER, BLUE FILM, CLEAR FILM or empty string. De	
		fault is paper	
Film Destination	(2000,0040)	PROCESSOR or MAGAZINE. Default is MAGAZINE	
Film Session Label	(2000,0050)	Configurable	

**Table 3.38:** Basic Film Session SOP Class N-CREATE request attributes

- N-ACTION is issued by Aixplorer to request printing of all Film Boxes in the Film Session;
- N-DELETE is issued by Aixplorer to request a Film Session deletion;

## 3.2.3.3.1.3.3. Basic Film Box SOP Class

Aixplorer can send the following DIMSE commands to a Film Box: N-CREATE, N-SET, N-ACTION, N-DELETE.

- N-CREATE is issued by Aixplorer to create a Film Box in a Film Session, where image boxes will be created (see Table 3.39);
- N-SET is issued by Aixplorer to create change Film Box attributes (see Table 3.40);
- N-ACTION is issued by Aixplorer to request printing of a Film Boxes;
- N-DELETE is issued by Aixplorer to request a Film Box deletion;



Attribute Name	Tag ID	Value / Comment
Image Display Format	(2010,0010)	STANDARD
Film Orientation	(2010,0030)	PORTRAIT or LANDSCAPE. Default is PORTRAIT.

 Table 3.39: Basic Film Box SOP Class N-CREATE attributes

Attribute Name	Tag ID	Value / Comment	
Image Display Format	(2010, 0010)	STANDARD	
Film Orientation	(2010, 0030)	PORTRAIT or LANDSCAPE. Default is	
		PORTRAIT.	
Film Size ID	(2010, 0050)	8INX10IN, 8_5INX11IN, 10INX12IN,	
		10INX14IN, 11INX14IN, 14INX14IN,	
		14INX17IN, 24CMX24CM,	
		24CMX30CM, A4 or A3. Not set if	
		default.	
Magnification Type	(2010, 0060)	NONE, REPLICATE, BILINEAR or CU-	
		BIC Not set if default.	
Smoothing Type	(2010, 0080)	Not set if default.	
Border Density	(2010, 0100)	BLACK, WHITE, Grayscale. Not set is	
		default	
Empty Image Density	(2010, 0110)	BLACK, WHITE, Grayscale. Not set if	
		default	
Min Density	(2010, 0120)	Not set	
Max Density	(2010, 0130)	Not set	
Trim	(2010, 0140)	Not set	
Referenced Film Session Sequence	(2010, 0500)		
>Referenced SOP Class UID	(0008, 1150)		
>Referenced SOP Instance UID	(0008, 1155)		

 Table 3.40: Basic Film Box SOP Class N-SET attributes



## 3.2.3.3.1.3.4. Basic Grayscale Image Box SOP Class

Basic Grayscale Image Box instances are created at the time the Basic Film Box SOP instance is created. The Basic Image Box contains the presentation parameters and image pixel data that apply to a single image of a film sheet. Aixplorer can send the following DIMSE commands to an Image Box: N-SET.

• N-SET is issued by Aixplorer to set change Image Box attributes. (see Table 3.41).

Attribute Name	Tag ID	Value / Comment
Image Position	(2020, 0010)	1 to <number box="" film="" images="" in="" of=""></number>
Polarity	(2020, 0020)	NORMAL or REVERSE. Not set if default
Basic Grayscale Image Sequence	(2020, 0110)	
>Samples Per Pixel	(0028, 0002)	1
>Photometric Interpretation	(0028, 0004)	MONOCHROME2
>Rows	(0028, 0010)	
>Columns	(0028, 0011)	
>Pixel Aspect Ratio	(0028, 0034)	1
>Bits Allocated	(0028, 0100)	16
>Bits Stored	(0028, 0101)	12
>High Bit	(0028, 0102)	11
>Pixel Representation	(0028, 0103)	0
>Pixel Data	(7FE0, 0010)	

**Table 3.41:** Basic Grayscale Image Box SOP Class Request attributes

## 3.2.3.3.1.3.5. Basic Color Image Box SOP Class

Basic Color Image Box instances are created at the time the Basic Film Box SOP instance is created. The Basic Image Box contains the presentation parameters and image pixel data that apply to a single image of a film sheet. Aixplorer can send the following DIMSE commands to an Image Box: N-SET.

• N-SET is issued by Aixplorer to set change Image Box attributes. (see Table 3.42)

## 3.2.4 Verification Application Entity Specification

#### **3.2.4.1 SOP Classes**

The Verification AE provides Standard Conformance to the DICOM 3.0 SOP Classes described in Table 3.43.



Attribute Name	Tag ID	Value / Comment
Image Position	(2020, 0010)	1 to <number box="" film="" images="" in="" of=""></number>
Polarity	(2020, 0020)	NORMAL or REVERSE. Not set if default.
Basic Color Image Sequence	(2020, 0110)	
>Samples Per Pixel	(0028, 0002)	3
>Photometric Interpretation	(0028, 0004)	RGB
>Planar Configuration	(0028, 0006)	0
>Rows	(0028, 0010)	
>Columns	(0028, 0011)	
>Pixel Aspect Ratio	(0028, 0034)	1
>Bits Allocated	(0028, 0100)	8
>Bits Stored	(0028, 0101)	8
>High Bit	(0028, 0102)	7
>Pixel Representation	(0028, 0103)	0
>Pixel Data	(7FE0, 0010)	

 Table 3.42: Basic Color Image Box SOP Class Request attributes

SOP Class Name	SOP Class UID	SCU	SCP
Verification	1.2.840.10008.1.1	Yes	No

 Table 3.43: SOP Classes for AE Verification



## 3.2.4.2 Association Policies

## 3.2.4.2.1 General

As illustrated in Table 3.44, the DICOM 3.0 standard Application context is always specified for each association.

Application Context Name | 1.2.840.10008.3.1.1.1

**Table 3.44:** DICOM Application Context for Verification AE

#### 3.2.4.2.2 Number of Associations

Verification AE may initiates 1 Association at a time (see Table 3.45).

Maximum number of simultaneous Associations | 1

**Table 3.45:** Number of Associations as an Association Initiator for Verification AE

#### 3.2.4.2.3 Asynchronous Nature

As illustrated in Table 3.46, Verification AE does not support asynchronous communication (multiple outstanding transactions over a single Association).

Maximum number of outstanding asynchronous transactions 0

**Table 3.46:** Asynchronous Nature as an Association Initiator for Verification AE

## 3.2.4.2.4 Implementation Identifying Information

The implementation information for the Verification Application Entity is described in Table 3.47.

## 3.2.4.3 Association Initiation Policy

## 3.2.4.3.1 Activity - Verification SCU

## 3.2.4.3.1.1 Description and Sequencing of Activities

All verification SCU operations are performed synchronously, on user request. Aixplorer may initiate an association with a Verification SCP within its configuration panel to check remote SCP availability. A possible sequence of interactions between Verification SCU and a verification SCP is illustrated in Figure 3.2.6:



Implementation Class UID	Implementation Version Name
1.2.250.1.59.3.0.3.5.3	ETIAM_DCMTK_353
1.2.250.1.204.0.1.20100608.0.3.5.5	SSI_DCMTK_355

**Table 3.47:** DICOM Implementation Class and Version for Verification AE

- 1. Verification SCU opens an association with the Verification SCP;
- 2. Verification SCU sends a C-Echo Request;
- 3. Verification SCP sends a C-Echo Response;
- 4. Verification SCU closes the association.

## **3.2.4.3.1.2** Proposed Presentation Contexts

Aixplorer will propose Presentation contexts as shown in Table 3.48.

Presentation Context Table						
Abstract Syntax Transfer Syntax Role Extended						
Name	UID	Name	Kole	Negotiation		
Verification SOP Class	1.2.840.10008.1.1	Implicit VR Little Endian	1.2.840.10008.1.2	SCU	NONE	

**Table 3.48:** Presentation Context Table for Verification SCU

# 3.2.5 Storage SCP Application Entity Specification

## **3.2.5.1 SOP Classes**

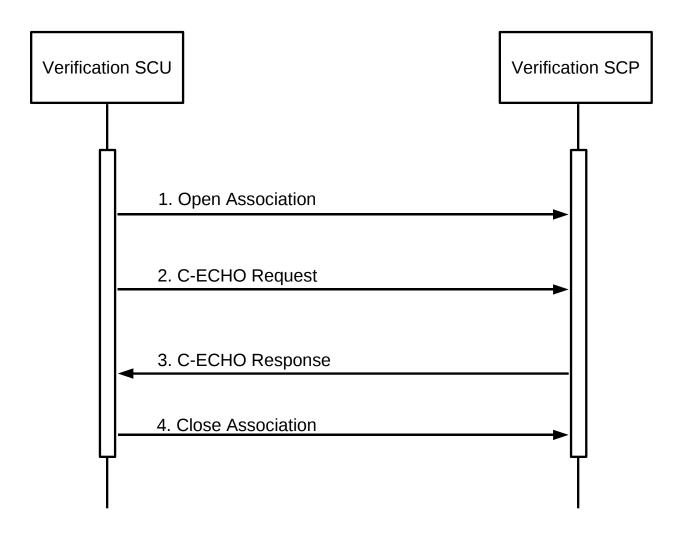
The Aixplorer's Storage SCP AE provides Standard Conformance to the DICOM 3.0 SOP Classes described in Table 3.49.

#### 3.2.5.2 Association Policies

#### 3.2.5.2.1 General

The Storage SCP AE accepts but never initiates associations. The maximum PDU size accepted by Storage SCP AE is described in Table 3.50.





**Figure 3.2.6:** Sequencing of Activity - CEcho SCU



SOP Class Name	SOP Class UID	SCU	SCP
US Image Storage	1.2.840.10008.5.1.4.1.1.6.1	No	Yes
US Multi-Frame Image Storage	1.2.840.10008.5.1.4.1.1.3.1	No	Yes
(Retired) US Image Storage	1.2.840.10008.5.1.4.1.1.6	No	Yes
(Retired) US Multi-Frame Image Storage	1.2.840.10008.5.1.4.1.1.3	No	Yes
Secondary Capture Image Storage	1.2.840.10008.5.1.4.1.1.7	No	Yes
CT Image Storage	1.2.840.10008.5.1.4.1.1.2	No	Yes
Enhanced CT Image Storage	1.2.840.10008.5.1.4.1.1.2.1	No	Yes
MR Image Storage	1.2.840.10008.5.1.4.1.1.4	No	Yes
Enhanced MR Image Storage	1.2.840.10008.5.1.4.1.1.4.1	No	Yes
Digital Mammography X-Ray Image Storage - For Presentation	1.2.840.10008.5.1.4.1.1.1.2	No	Yes
Digital Mammography X-Ray Image Storage - For Processing	1.2.840.10008.5.1.4.1.1.1.2.1	No	Yes
Nuclear Medecine Image Storage	1.2.840.10008.5.1.4.1.1.20	No	Yes
Multiframe Single Bit Secondary Capture Image Storage	1.2.840.10008.5.1.4.1.1.7.1	No	Yes
Multiframe Grayscale Byte Secondary Capture Image Storage	1.2.840.10008.5.1.4.1.1.7.2	No	Yes
Multiframe Grayscale Word Secondary Capture Image Storage	1.2.840.10008.5.1.4.1.1.7.3	No	Yes
Multiframe True Color Secondary Capture Image Storage	1.2.840.10008.5.1.4.1.1.7.4	No	Yes

**Table 3.49:** SOP Classes for Storage SCP AE

Maximum pdu size received	16384
---------------------------	-------

Table 3.50: Maximum PDU size received as a SCP for Storage SCP

Maximum number of simultaneous Associations	Unlimited

 Table 3.51: Number of Associations as a SCP for Storage SCP AE



## 3.2.5.2.2 Number of Associations

As shown in Table 3.51, the Storage SCP AE may accept an unlimited number of simultaneous associations.

## 3.2.5.2.3 Asynchronous Nature

The Storage SCP AE will only allow a single outstanding operation on an Association. Therefore, the Storage SCP AE will not perform asynchronous operations during negotiation.

## 3.2.5.2.4 Implementation Identifying Information

The implementation information for the Storage SCP Application Entity is described in Table 3.52.

Implementation Class UID	1.2.250.1.204.0.1.20100608.0.3.5.5
Implementation Version Name	SSI_DCMTK_355

**Table 3.52:** DICOM Implementation Class and Version for Storage SCP AE

## 3.2.5.3 Association Initiation Policy

The Storage SCP AE does not initiate associations.

## 3.2.5.4 Association Acceptance Policy

When Storage SCP accepts an association, it will respond to storage requests. Connections from any host are accepted.

## 3.2.5.4.1 Activity – Store instances on local storage

## 3.2.5.4.1.1 Description and Sequencing of Activities

As instances are received, they are copied to the local file system and a record inserted into the local database. If the received instance is a duplicate of a previously received instance, the old file and database record will be overwritten with the new one. Aixplorer's storage area is limited, thus oldest instances will be automatically deleted.

A possible sequence of interactions between Storage SCP AE and a Remote Storage SCU AE is illustrated in Figure 3.2.7:

- 1. A Remote Storage SCU AE opens an association with the Aixplorer's Storage SCP AE,
- 2. Acquired image(s) is transmitted to the Storage SCP AE using a C-STORE request and the Storage SCP AE replies with a C-STORE response (status success),



3. Remote Storage SCU AE closes the association with the Aixplorer's Storage SCP AE.

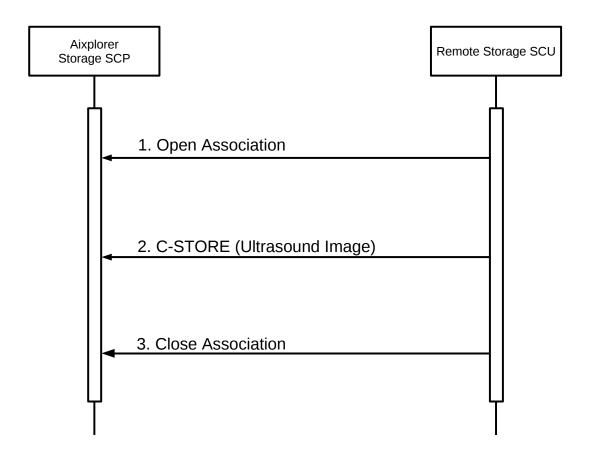


Figure 3.2.7: Sequencing of Activity - Send Images

## **3.2.5.4.1.2** Accepted Presentation Contexts

Each time an association is initiated, both SCU and SCP proposes a number of Presentation Contexts to be used on that association. The Presentation Contexts accepted by Store SCP AE:

- for a C-Store service are defined in Table 3.53.
- for a C-Echo service are defined in Table 3.54.



	Presentation Context Table						
Abs	tract Syntax	Transfer S	yntax	Role	Extended		
Name	UID	Name	UID	Koie	Negotiation		
		Implicit VR Little Endian	1.2.840.10008.1.2	SCP	NONE		
Ultrasound		Explicit VR Little Endian	1.2.840.10008.1.2.1	SCP	NONE		
Image Storage	1.2.840.10008.5.1.4.1.1.6.1	Explicit VR Big Endian	1.2.840.10008.1.2.2	SCP	NONE		
	1.2.040.10000.5.1.4.1.1.0.1	JPEG Baseline : Default Trans- fer Syntax for Lossy JPEG 8 Bit Image Compression	1.2.840.10008.1.2.4.50	SCP	NONE		
		JPEG Lossless Compressed	1.2.840.10008.1.2.4.70	SCP	NONE		
		Implicit VR Little Endian	1.2.840.10008.1.2	SCP	NONE		
Ultrasound		Explicit VR Little Endian	1.2.840.10008.1.2.1	SCP	NONE		
Multi-Frame	1.2.840.10008.5.1.4.1.1.3.1	Explicit VR Big Endian	1.2.840.10008.1.2.2	SCP	NONE		
Image Storage	1.2.040.10000.3.1.4.1.1.3.1	JPEG Baseline : Default Trans- fer Syntax for Lossy JPEG 8 Bit Image Compression	1.2.840.10008.1.2.4.50	SCP	NONE		
		JPEG Lossless Compressed	1.2.840.10008.1.2.4.70	SCP	NONE		
	1.2.840.10008.5.1.4.1.1.6	Implicit VR Little Endian	Implicit VR Little Endian 1.2.840.10008.1.2		NONE		
(Retired)		Explicit VR Little Endian 1.2.840.10008.1.2.1		SCP	NONE		
Ultrasound		Explicit VR Big Endian	1.2.840.10008.1.2.2	SCP	NONE		
Image Storage		JPEG Baseline : Default Trans- fer Syntax for Lossy JPEG 8 Bit Image Compression	1.2.840.10008.1.2.4.50	SCP	NONE		
		JPEG Lossless Compressed	1.2.840.10008.1.2.4.70	SCP	NONE		
		Implicit VR Little Endian	1.2.840.10008.1.2	SCP	NONE		
(Retired)		Explicit VR Little Endian	1.2.840.10008.1.2.1	SCP	NONE		
Ultrasound		Explicit VR Big Endian	1.2.840.10008.1.2.2	SCP	NONE		
Multi-Frame Image Storage	1.2.840.10008.5.1.4.1.1.3	JPEG Baseline : Default Trans- fer Syntax for Lossy JPEG 8 Bit Image Compression	1.2.840.10008.1.2.4.50	SCP	NONE		
		JPEG Lossless Compressed	1.2.840.10008.1.2.4.70	SCP	NONE		
		Implicit VR Little Endian	1.2.840.10008.1.2	SCP	NONE		
Secondary		Explicit VR Little Endian	1.2.840.10008.1.2.1	SCP	NONE		
Capture Image		Explicit VR Big Endian	1.2.840.10008.1.2.2	SCP	NONE		
Storage	1.2.840.10008.5.1.4.1.1.7	JPEG Baseline : Default Trans- fer Syntax for Lossy JPEG 8 Bit Image Compression	1.2.840.10008.1.2.4.50	SCP	NONE		



		JPEG Lossless Compressed	1.2.840.10008.1.2.4.70	SCP	NONE
		Implicit VR Little Endian	1.2.840.10008.1.2	SCP	NONE
CTT I		Explicit VR Little Endian	1.2.840.10008.1.2.1	SCP	NONE
CT Image	1.2.840.10008.5.1.4.1.1.2	Explicit VR Big Endian	1.2.840.10008.1.2.2	SCP	NONE
Storage		JPEG Baseline : Default Trans-			
		fer Syntax for Lossy JPEG 8	1.2.840.10008.1.2.4.50	SCP	NONE
		Bit Image Compression			
		JPEG Lossless Compressed	1.2.840.10008.1.2.4.70	SCP	NONE
		Implicit VR Little Endian	1.2.840.10008.1.2	SCP	NONE
		Explicit VR Little Endian	1.2.840.10008.1.2.1	SCP	NONE
Enhanced CT		Explicit VR Big Endian	1.2.840.10008.1.2.2	SCP	NONE
Image Storage	1.2.840.10008.5.1.4.1.1.2.1	JPEG Baseline : Default Trans-			
		fer Syntax for Lossy JPEG 8	1.2.840.10008.1.2.4.50	SCP	NONE
		Bit Image Compression			
		JPEG Lossless Compressed	1.2.840.10008.1.2.4.70	SCP	NONE
		Implicit VR Little Endian	1.2.840.10008.1.2	SCP	NONE
		Explicit VR Little Endian	1.2.840.10008.1.2.1	SCP	NONE
MR Image		Explicit VR Big Endian	1.2.840.10008.1.2.2	SCP	NONE
Storage 1.2.840.1000	1.2.840.10008.5.1.4.1.1.4	JPEG Baseline : Default Trans- fer Syntax for Lossy JPEG 8 Bit Image Compression	1.2.840.10008.1.2.4.50	SCP	NONE
		JPEG Lossless Compressed	1.2.840.10008.1.2.4.70	SCP	NONE
		Implicit VR Little Endian	1.2.840.10008.1.2	SCP	NONE
Enhanced		Explicit VR Little Endian	1.2.840.10008.1.2.1	SCP	NONE
MR Image		Explicit VR Big Endian	1.2.840.10008.1.2.2	SCP	NONE
Storage Storage	1.2.840.10008.5.1.4.1.1.4.1	JPEG Baseline : Default Trans-			
		fer Syntax for Lossy JPEG 8	1.2.840.10008.1.2.4.50	SCP	NONE
		Bit Image Compression			
		JPEG Lossless Compressed	1.2.840.10008.1.2.4.70	SCP	NONE



		Implicit VR Little Endian	1.2.840.10008.1.2	SCP	NONE
Digital Mam-		Explicit VR Little Endian	1.2.840.10008.1.2.1	SCP	NONE
mography		Explicit VR Big Endian	1.2.840.10008.1.2.2	SCP	NONE
X-Ray Image Storage - For Presentation	1.2.840.10008.5.1.4.1.1.1.2	JPEG Baseline : Default Trans- fer Syntax for Lossy JPEG 8 Bit Image Compression JPEG Lossless Compressed	1.2.840.10008.1.2.4.50 1.2.840.10008.1.2.4.70	SCP SCP	NONE
		Implicit VR Little Endian	1.2.840.10008.1.2	SCP	NONE
Digital Mam-		Explicit VR Little Endian	1.2.840.10008.1.2.1	SCP	NONE
mography		Explicit VR Big Endian	1.2.840.10008.1.2.2	SCP	NONE
X-Ray Image Storage - For Processing	1.2.840.10008.5.1.4.1.1.1.2.1	JPEG Baseline : Default Trans- fer Syntax for Lossy JPEG 8 Bit Image Compression	1.2.840.10008.1.2.4.50	SCP	NONE
		JPEG Lossless Compressed	1.2.840.10008.1.2.4.70	SCP	NONE
		Implicit VR Little Endian 1.2.840.10008.1.2		SCP	NONE
		Explicit VR Little Endian	1.2.840.10008.1.2.1	SCP	NONE
Nuclear		Explicit VR Big Endian	1.2.840.10008.1.2.2	SCP	NONE
Medecine Image Storage	1.2.840.10008.5.1.4.1.1.20	JPEG Baseline : Default Trans- fer Syntax for Lossy JPEG 8 Bit Image Compression	1.2.840.10008.1.2.4.50	SCP	NONE
		JPEG Lossless Compressed	1.2.840.10008.1.2.4.70	SCP	NONE
Multiframe		Implicit VR Little Endian	1.2.840.10008.1.2	SCP	NONE
Single Bit		Explicit VR Little Endian	1.2.840.10008.1.2.1	SCP	NONE
Secondary		Explicit VR Big Endian	1.2.840.10008.1.2.2	SCP	NONE
Capture Image Storage	1.2.840.10008.5.1.4.1.1.7.1	JPEG Baseline : Default Trans- fer Syntax for Lossy JPEG 8 Bit Image Compression	1.2.840.10008.1.2.4.50	SCP	NONE
		JPEG Lossless Compressed	1.2.840.10008.1.2.4.70	SCP	NONE



		Implicit VR Little Endian	1.2.840.10008.1.2	SCP	NONE
Multiframe		Explicit VR Little Endian	1.2.840.10008.1.2.1	SCP	NONE
Grayscale		Explicit VR Big Endian	1.2.840.10008.1.2.2	SCP	NONE
Byte	1.2.840.10008.5.1.4.1.1.7.2	JPEG Baseline : Default Trans-	1.2.040.10000.1.2.2	ber	NONE
Secondary	1.2.0 10.10000.3.1.1.1.1.7.2	fer Syntax for Lossy JPEG 8	1.2.840.10008.1.2.4.50	SCP	NONE
Capture Image		Bit Image Compression	1.2.040.10000.1.2.4.30	ber	NONE
Storage		JPEG Lossless Compressed	1.2.840.10008.1.2.4.70	SCP	NONE
		VI EG EGSSTESS COMPTESSEE	11210 10110000111211170	501	110112
Multiframe		Implicit VR Little Endian	1.2.840.10008.1.2	SCP	NONE
Grayscale		Explicit VR Little Endian	1.2.840.10008.1.2.1	SCP	NONE
Word		Explicit VR Big Endian	1.2.840.10008.1.2.2	SCP	NONE
Secondary	1.2.840.10008.5.1.4.1.1.7.3	JPEG Baseline : Default Trans-			
Capture Image		fer Syntax for Lossy JPEG 8	1.2.840.10008.1.2.4.50	SCP	NONE
Storage		Bit Image Compression			
Storage		JPEG Lossless Compressed	1.2.840.10008.1.2.4.70	SCP	NONE
Multiframe		Implicit VR Little Endian	1.2.840.10008.1.2	SCP	NONE
True Color	1.2.840.10008.5.1.4.1.1.7.4	Explicit VR Little Endian	1.2.840.10008.1.2.1	SCP	NONE
		Explicit VR Big Endian	1.2.840.10008.1.2.2	SCP	NONE
Secondary		JPEG Baseline : Default Trans-			
Capture Image		fer Syntax for Lossy JPEG 8	1.2.840.10008.1.2.4.50	SCP	NONE
Storage		Bit Image Compression			
		JPEG Lossless Compressed	1.2.840.10008.1.2.4.70	SCP	NONE
		Implicit VR Little Endian	1.2.840.10008.1.2	SCP	NONE
		Explicit VR Little Endian	1.2.840.10008.1.2.1	SCP	NONE
Computed		Explicit VR Big Endian	1.2.840.10008.1.2.2	SCP	NONE
Radiography	1.2.840.10008.5.1.4.1.1.1	JPEG Baseline : Default Trans-			
Image Storage		fer Syntax for Lossy JPEG 8	1.2.840.10008.1.2.4.50	SCP	NONE
		Bit Image Compression			
		JPEG Lossless Compressed	1.2.840.10008.1.2.4.70	SCP	NONE
		Implicit VR Little Endian	1.2.840.10008.1.2	SCP	NONE
Digital XRay		Explicit VR Little Endian	1.2.840.10008.1.2.1	SCP	NONE
Image Storage		Explicit VR Big Endian	1.2.840.10008.1.2.2	SCP	NONE
- For	1.2.840.10008.5.1.4.1.1.1.1	JPEG Baseline : Default Trans-			
Presentation		fer Syntax for Lossy JPEG 8	1.2.840.10008.1.2.4.50	SCP	NONE
		Bit Image Compression			
		JPEG Lossless Compressed	1.2.840.10008.1.2.4.70	SCP	NONE



		Implicit VR Little Endian	1.2.840.10008.1.2	SCP	NONE
Digital XRay		Explicit VR Little Endian	1.2.840.10008.1.2.1	SCP	NONE
Image Storage		Explicit VR Big Endian	1.2.840.10008.1.2.2	SCP	NONE
- For Processing	1.2.840.10008.5.1.4.1.1.1.1.	JPEG Baseline : Default Trans- fer Syntax for Lossy JPEG 8 Bit Image Compression	1.2.840.10008.1.2.4.50	SCP	NONE
		JPEG Lossless Compressed	1.2.840.10008.1.2.4.70	SCP	NONE
		Implicit VR Little Endian	1.2.840.10008.1.2	SCP	NONE
RETIRED		Explicit VR Little Endian	1.2.840.10008.1.2.1	SCP	NONE
Nuclear		Explicit VR Big Endian	1.2.840.10008.1.2.2	SCP	NONE
Medicine Image Storage	1.2.840.10008.5.1.4.1.1.5	JPEG Baseline : Default Trans- fer Syntax for Lossy JPEG 8 Bit Image Compression	1.2.840.10008.1.2.4.50	SCP	NONE
		JPEG Lossless Compressed	1.2.840.10008.1.2.4.70	SCP	NONE
		Implicit VR Little Endian 1.2.840.10008.1.2		SCP	NONE
XRay		Explicit VR Little Endian 1.2.840.10008.1.2.1		SCP	NONE
Angiographic		Explicit VR Big Endian	1.2.840.10008.1.2.2	SCP	NONE
Image Storage	1.2.840.10008.5.1.4.1.1.12.1	JPEG Baseline : Default Trans- fer Syntax for Lossy JPEG 8 Bit Image Compression	1.2.840.10008.1.2.4.50	SCP	NONE
		JPEG Lossless Compressed	1.2.840.10008.1.2.4.70	SCP	NONE
		Implicit VR Little Endian	1.2.840.10008.1.2	SCP	NONE
		Explicit VR Little Endian	1.2.840.10008.1.2.1	SCP	NONE
Enhanced XA		Explicit VR Big Endian	1.2.840.10008.1.2.2	SCP	NONE
Image Storage	1.2.840.10008.5.1.4.1.1.12.1	1 JPEG Baseline : Default Trans- fer Syntax for Lossy JPEG 8 Bit Image Compression	1.2.840.10008.1.2.4.50	SCP	NONE
		JPEG Lossless Compressed	1.2.840.10008.1.2.4.70	SCP	NONE



		Implicit VR Little Endian	1.2.840.10008.1.2	SCP	NONE
XRay		Explicit VR Little Endian	1.2.840.10008.1.2.1	SCP	NONE
Radiofluoro-		Explicit VR Big Endian	1.2.840.10008.1.2.2	SCP	NONE
scopic Image	1.2.840.10008.5.1.4.1.1.12.2	JPEG Baseline : Default Trans-			
Storage		fer Syntax for Lossy JPEG 8	1.2.840.10008.1.2.4.50	SCP	NONE
		Bit Image Compression			
		JPEG Lossless Compressed	1.2.840.10008.1.2.4.70	SCP	NONE
		Implicit VR Little Endian	1.2.840.10008.1.2	SCP	NONE
Enhanced		Explicit VR Little Endian	1.2.840.10008.1.2.1	SCP	NONE
XRF Image		Explicit VR Big Endian	1.2.840.10008.1.2.2	SCP	NONE
Storage	1.2.840.10008.5.1.4.1.1.12.2	1 JPEG Baseline : Default Trans-			
Storage		fer Syntax for Lossy JPEG 8	1.2.840.10008.1.2.4.50	SCP	NONE
		Bit Image Compression			
		JPEG Lossless Compressed	1.2.840.10008.1.2.4.70	SCP	NONE
		Implicit VR Little Endian	1.2.840.10008.1.2	SCP	NONE
M	1.2.840.10008.5.1.4.1.1.77.1.	Explicit VR Little Endian 1.2.840.10008.1.2.1		SCP	NONE
VL Endoscopic		Explicit VR Big Endian 1.2.840.10008.1.2.2		SCP	NONE
•		1 JPEG Baseline : Default Trans-			
Image Storage		fer Syntax for Lossy JPEG 8	1.2.840.10008.1.2.4.50	SCP	NONE
		Bit Image Compression			
		JPEG Lossless Compressed	1.2.840.10008.1.2.4.70	SCP	NONE
		Implicit VR Little Endian	1.2.840.10008.1.2	SCP	NONE
VL		Explicit VR Little Endian	1.2.840.10008.1.2.1	SCP	NONE
Microscopic		Explicit VR Big Endian	1.2.840.10008.1.2.2	SCP	NONE
Image Storage	1.2.840.10008.5.1.4.1.1.77.1	2 JPEG Baseline: Default Trans-			
illiage Storage		fer Syntax for Lossy JPEG 8	1.2.840.10008.1.2.4.50	SCP	NONE
		Bit Image Compression			
		JPEG Lossless Compressed	1.2.840.10008.1.2.4.70	SCP	NONE
		Implicit VR Little Endian	1.2.840.10008.1.2	SCP	NONE
Positron		Explicit VR Little Endian	1.2.840.10008.1.2.1	SCP	NONE
Emission		Explicit VR Big Endian	1.2.840.10008.1.2.2	SCP	NONE
Tomography	1.2.840.10008.5.1.4.1.1.128	JPEG Baseline : Default Trans-			
Image Storage		fer Syntax for Lossy JPEG 8	1.2.840.10008.1.2.4.50	SCP	NONE
		Bit Image Compression			
		JPEG Lossless Compressed	1.2.840.10008.1.2.4.70	SCP	NONE

 Table 3.53: Acceptable Presentation Contexts for Storage SCP and receive storage request



	Presentation Context Table						
Ab	stract Syntax	Transfer Syntax			Extended		
Name	UID	Name	UID	Role	Negotiation		
		Implicit VR Little Endian	1.2.840.10008.1.2	SCP	NONE		
Verification	1.2.840.10008.1.1	Explicit VR Little Endian	1.2.840.10008.1.2.1	SCP	NONE		
		Explicit VR Big Endian	1.2.840.10008.1.2.2	SCP	NONE		

Table 3.54: Acceptable Presentation Contexts for Storage SCP and receive Echo request

## 3.2.5.4.1.2.1. Extended Negotiation

No extended negotiation is performed, though Storage SCP:

- is a Level 2 Storage SCP (Full does not discard any data elements);
- does not support digital signatures;
- does not coerce any received data elements.

## **3.2.5.4.1.3** SOP Specific Conformance

## 3.2.5.4.1.3.1. SOP Specific Conformance to Storage SCP SOP Classes

Storage SCP provides standard conformance to the Storage Service Class.

## 3.2.5.4.1.3.2. SOP Specific Conformance to Storage SCP SOP Classes

Storage SCP will always accept any Presentation Context for the supported SOP Classes with the supported Transfer Syntaxes. More than one proposed Presentation Context will be accepted for the same Abstract Syntax if the Transfer Syntax is supported, whether or not it is the same as another Presentation Context.

## 3.2.5.4.1.3.3. Transfer Syntax Selection Policies

The default behavior of the Storage SCP is to prefer transfer syntaxes having an explicit encoding over the default implicit transfer syntax and since Storage SCP is running on little-endian hardware it will prefer Little Endian Explicit to Big Endian Explicit transfer syntax.



## 3.2.5.4.1.3.4. Response Status

Storage SCP will behave as described in Table 3.55 when generating the C-STORE response command message.

Service Status	Further Meaning	Error Code	Reasons
Refused	Out of Resources	A7xx	Never sent
Error	Data Set does not match SOP Class	A9xx	Never sent – data set is not checked prior to storage
	Cannot understand	Cxxx	Never sent
Warning Coercion of Data Ele- Warning ments B000 Never		Never sent - no coercion is ever performed	
	Data Set does not match SOP Class	B007	Never sent - data set is not checked prior to storage
	Elements Discarded	B006	Never sent – all elements are always stored
Success	Success	0000	

Table 3.55: Response Status for Storage SCP and Receive Storage Request

# **3.2.6** Query/Retrieve Application Entity Specification

## **3.2.6.1 SOP Classes**

The Query/Retrieve AE provides Standard Conformance to the DICOM 3.0 SOP Classes described in Table 3.56.

SOP Class Name	SOP Class UID	SCU	SCP
Study Root Query/Retrieve Information Model – FIND	1.2.840.10008.5.1.4.1.2.2.1	Yes	No
Study Root Query/Retrieve Information Model – MOVE	1.2.840.10008.5.1.4.1.2.2.2	Yes	No

 Table 3.56: SOP Classes for AE Query/Retrieve

## 3.2.6.2 Association Policies

## 3.2.6.2.1 General

As illustrated in Table 3.57, the DICOM 3.0 standard Application context is always specified for each association.



**Table 3.57:** DICOM Application Context for Query/Retrieve AE

#### 3.2.6.2.2 Number of Associations

The Query/Retrieve AE may initiates Two Association at a time (see Table 3.58):

- One C-Find request;
- One C-Move request.

Maximum number of simultaneous Associations	1 Find
Maximum number of simultaneous Associations	1 Move

**Table 3.58:** Number of Associations as an Association Initiator for Query/Retrieve AE

## 3.2.6.2.3 Asynchronous Nature

As illustrated in Table 3.59, the Query/Retrieve AE does not support asynchronous communication (multiple outstanding transactions over a single Association).

Maximum number of outstanding asynchronous transactions 0

**Table 3.59:** Asynchronous Nature as an Association Initiator for Query/Retrieve AE

## 3.2.6.2.4 Implementation Identifying Information

The implementation information for the Query/Retrieve Application Entity is described in Table 3.60.

## 3.2.6.3 Association Initiation Policy

## 3.2.6.3.1 Activity - Query Request

## 3.2.6.3.1.1 Description and Sequencing of Activity

The Find SCU attempts to initiate a new association when the user performs the query action from the user interface. If this involves recursive queries for lower query levels in the hierarchy, these will be performed on other associations. A single attempt will be made to query the remote AE. If the query fails, for whatever reason, no retry will be performed.



Implementation Class UID	1.2.250.1.204.0.1.20100608.0.3.5.5
Implementation Version Name	SSI_DCMTK_355

**Table 3.60:** DICOM Implementation Class and Version for Query/Retrieve AE

## 3.2.6.3.1.2 Proposed presentation Context

Each time an association is initiated, the Association Initiator proposes a number of Presentation Contexts to be used on that association. The Presentation Contexts proposed by Aixplorer for a C-Find service are defined in Table 3.61.

Presentation Context Table						
Abst	ract Syntax	Transfer S	Transfer Syntax			
Name	UID	Name UID		Role	Negotiation	
FIND Study Root		Implicit VR Little Endian	1.2.840.10008.1.2	SCU	NONE	
Query/Retrieve	1.2.840.10008.5.1.4.1.2.2.1	Explicit VR Little Endian	1.2.840.10008.1.2.1	SCU	NONE	
Information Model		Explicit VR Big Endian	1.2.840.10008.1.2.2	SCU	NONE	

**Table 3.61:** Proposed Presentation Contexts for Activity Query Request

## 3.2.6.3.1.2.1. Extended Negotiation

No extended negotiation is performed. In particular, relational queries are not supported.

#### **3.2.6.3.1.3 SOP Specific Conformance**

## 3.2.6.3.1.3.1. SOP Specific Conformance to C-FIND SOP Classes

FIND-SCU provides standard conformance to the supported C-FIND SOP Classes. Only a single information model, Study Root, is supported. All queries are initiated at the highest level of the information model (the STUDY level), and then for each response received, recursively repeated at the next lower level(the SERIES level), in order to elucidate the "tree" of series available on the remote AE (from which the user may subsequently request a retrieval at Series level).

A CANCEL request will be sent if the number of series receive is greated than a configurable limit.

Table 3.62 show the requested identifier at the Study and Series Information level of the Study Root Query/Retrieve Information Model. The types of Matching supported by the Find SCU is the following:



- "S" indicates the identifier attribute uses Single Value Matching,
- "R" indicates Range Matching,
- "\*" indicates wildcard matching,
- "U" indicates Universal Matching,
- "L" indicates that UID lists are sent,
- "NONE" indicates that no matching is supported, but that values for this Element are requested to be returned (*i.e.* universal matching),
- "UNIQUE" indicates that this is the Unique Key for that query level, in which case Universal Matching or Single Value Matching is used depending on the query level.

## 3.2.6.3.1.3.2. Presentation Context Acceptance Criterion

The Find SCU does not accept associations.

## 3.2.6.3.1.3.3. Transfer Syntax Selection Policies

The Find SCU prefers explicit Transfer Syntaxes. If offered a choice of Transfer Syntaxes in the accepted Presentation Contexts, it will choose the Little-Endian Explicit Transfer Syntax.

## 3.2.6.3.1.3.4. Response Status

The Find SCU will behave as described in Table 3.63 in response to the status returned in the C-FIND response command message(s).

## 3.2.6.3.2 Activity - Retrieve Exam

## 3.2.6.3.2.1 Description and Sequencing of Activity

For series selected from the user interface to be retrieved, a single attempt will be made to retrieve them from the selected remote AE. If the retrieve fails, for whatever reason, no retry will be performed.

## 3.2.6.3.2.2 Proposed presentation Context

Each time an association is initiated, the Association Initiator proposes a number of Presentation Contexts to be used on that association. The Presentation Contexts proposed by Aixplorer for a C-Move service are defined in Table 3.64.



Description	Tag	Type			
Study Level					
Study Date	(0008,0020)	S, *, U, R			
Study Time	(0008,0030)	U			
Accession Number	(0008,0050)	S, *, U			
Patient's Name	(0010,0010)	S, *, U			
Patient ID	(0010,0020)	S, *, U			
Study ID	(0020,0010)	U			
Study Instance UID	(0020,000D)	UNIQUE			
Modalities in Study	(0008,0061)	U			
SOP Classes in Study	(0008,0062)	U			
Referring Physician's Name	(0008,0090)	U			
Study Description	(0008,1030)	U			
Name of Physician(s) Reading Study	(0008,1060)	U			
Patient's Birth Date	(0010,0030)	U			
Patient's Birth Time	(0010,0032)	U			
Patient's Sex	(0010,0040)	U			
Number of Study Related Series	(0020,1206)	NONE			
Retrieve AE Title	(0008,0054)	U			
Series Level					
Series Number	(0020,0011)	U			
Modality	(0008,0060)	S,U			
Series Instance UID	(0020,000E)	UNIQUE			
Number of Study Related Instances	(0020,1208)	NONE			

 Table 3.62: Study Root request identifier for Find SCU



Service Status	Further Meaning	Error Code	Behavior
Refused	Out of Resources	A700	Current query is terminated, remaining queries continue.
Error	Identifier does not match SOP Class	A900	Current query is terminated, remaining queries continue
	Unable to process	Cxxx	Current query is terminated, remaining queries continue
Cancel	Matching terminated due to Cancel request	FE00	A CANCEL request will be sent if the number of series receive is greated than a configurable limit
Success	Matching is complete - No final Identifier is supplied	0000	Current query is terminated, remaining queries continue
Pending	Matches are continuing - Current Match is supplied and any Optional Keys were supported in the same manner as Required Keys	FF00	Identifier used to populate browser and trigger recursive lower level queries
	Matches are continuing - Warning that one or more Optional Keys were not supported for existence and/or matching for this Identifier	FF01	Identifier used to populate browser and trigger recursive lower level queries

 Table 3.63: Response Status for Find SCU and Query Remote AE Request



	Presentation Context Table					
Abst	ract Syntax	Transfer S	Transfer Syntax		Extended	
Name	UID	Name UID		Role	Negotiation	
MOVE Study Root		Implicit VR Little Endian	1.2.840.10008.1.2	SCU	NONE	
Query Retrieve	1.2.840.10008.5.1.4.1.2.2.2	Explicit VR Little Endian	1.2.840.10008.1.2.1	SCU	NONE	
Information Model		Explicit VR Big Endian	1.2.840.10008.1.2.2	SCU	NONE	

**Table 3.64:** Proposed Presentation Contexts for Activity Retrieve Exam Request

## 3.2.6.3.2.2.1. Extended Negotiation

No extended negotiation is performed. In particular, relational retrievals are not supported.

## **3.2.6.3.2.3** SOP Specific Conformance

## 3.2.6.3.2.3.1. SOP Specific Conformance to C-FIND SOP Classes

The Move SCU provides standard conformance to the supported C-MOVE SOP Classes. Only a single information model, Study Root, is supported. A retrieval will be performed at the SERIES level.

No CANCEL requests are ever issued.

The retrieval is performed from the AE that was specified in the Retrieve AE attribute returned from the query performed by FIND-SCU. The instances are retrieved to the current application's local database by specifying the destination as the AE Title of the STORE-SCP AE of the local application.

## 3.2.6.3.2.3.2. Presentation Context Acceptance Criterion

The Move SCU does not accept associations.

## 3.2.6.3.2.3.3. Transfer Syntax Selection Policies

The Move SCU prefers explicit Transfer Syntaxes. If offered a choice of Transfer Syntaxes in the accepted Presentation Contexts, it will choose the Little-Endian Explicit Transfer Syntax.

## 3.2.6.3.2.3.4. Response Status



The Move SCU will behave as described in Table 3.65 in response to the status returned in the C-MOVE response command message(s).

## 3.2.6.3.2.3.5. Sub-operation dependent behavior

Since the C-MOVE operation is dependent on completion of C-STORE sub-operations that are occurring on a separate association, the question of failure of operations on the other association(s) must be considered.

The Move SCU completely ignores whatever activities are taking place in relation to the Storage SCP AE that is receiving the retrieved instances. Once the C-MOVE has been initiated it runs to completion (or failure) as described in the C-MOVE response command message(s). There is no attempt by Move SCU to confirm that instances have actually been successfully received or locally stored. Whether or not completely or partially successfully retrievals are made available in the local database to the user is purely dependent on the success or failure of the C-STORE sub-operations, not on any explicit action by Move SCU.

Whether or not the remote AE attempts to retry any failed C-STORE sub-operations is beyond the control of Move SCU.

If the association on which the C-MOVE was issued is aborted for any reason, whether or not the C- STORE sub-operations continue is dependent on the remote AE; the local Storage SCP will continue to accept associations and storage operations regardless.

## 3.2.6.4 Association Acceptance Policy

The Query/Retrieve AE does not accepts Associations.

# 3.3 Network Interfaces

# 3.3.1 Physical Network Interface

Aixplorer supports a single network interface. The following physical network interfaces are supported:

- Ethernet 10baseT;
- Ethernet 100baseT;
- Ethernet 1000baseT.



Service Status	Further Meaning	Status Code	Related Fields	Behavior
Refused	Out of Resources - Unable to cal- culate number of matches	A701	(0000,0902)	Retrieval is terminated
	Out of Resources - Unable to perform sub-operations	A702	(0000,1020) (0000,1021) (0000,1022) (0000,1023)	Retrieval is terminated
	Move Destination unknown	A801	(0000,0902)	Retrieval is terminated
Failed	Identifier does not match SOP Class	A900	(0000,0901) (0000,0902) (0000,0901)	Retrieval is terminated
	Unable to process	Cxxx	(0000,0902)	Retrieval is terminated
Cancel	Sub-operations terminated due to Cancel Indication	FE00	(0000,1020) (0000,1021) (0000,1022) (0000,1023)	Retrieval is terminated (should never occur, since cancels never issued)
Warning	Sub-operations Complete - One or more Failures	B000	(0000,1020) (0000,1022) (0000,1023)	Retrieval is terminated
Success	Sub-operations Complete - No Failures	0000	(0000,1020) (0000,1021) (0000,1022) (0000,1023)	Retrieval is terminated
Pending	Sub-operations are continuing	FF00	(0000,1020) (0000,1021) (0000,1022) (0000,1023)	Retrieval continues

 Table 3.65: Response Status for Move SCU and retrieve from Remote AE Request



## 3.3.2 Additional Protocols

Aixplorer conforms to the System Management Profiles listed in the Table below. All requested transactions for the listed profiles and actors are supported. Support for optional transactions is listed in the Table 3.66:

Profile Name	Actor	<b>Protocols Used</b>	<b>Optional Transaction</b>
Network Address	DHCP Client	DHCP	N/A
Management	DNS Client	DNS	N/A
Time Synchronization	NTP Client	NTP	N/A
	DHCP Client	DHCP	N/A

Table 3.66: Supported System Management profiles

## 3.3.2.1 DHCP

DHCP can be used to obtain TCP/IP network configuration information. The network parameters obtainable via DHCP are shown in Table 3.67. The Default Value column of the table shows the default used if the DHCP server does not provide a value. Support for DHCP can be configured via the "Network Configuration" Window. If DHCP is not in use, TCP/IP network configuration information can be manually configured via the "Network Configuration" Window. If the DHCP server refuses to renew a lease on the assigned IP address all active DICOM

<b>DHCP Parameter</b>	Default Value	
IP Address	None	
Subnet mask	Derived from IP Address	
Time offset	Site configurable	
MTU	Network Hardware Dependent	

**Table 3.67:** Supported DHCP Parameters

Associations will be aborted.

#### 3.3.2.2 DNS

DNS can be used for address resolution. If DHCP is not in use or the DHCP server does not return any DNS server addresses, the identity of a DNS server can be configured via the "Network Configuration" window.



#### 3.3.2.3 NTP

The NTP client will issue an NTP broadcast to identify any local NTP servers. If no local servers can found via NTP broadcast, the NTP Servers identified by DHCP will be used as time references. Additionally, one NTP Server can be configured via the via the "Regional" window. If no NTP Servers are identified then the local clock will be used as a time reference and a warning written to the system log files.

#### 3.3.2.4 LDAP

LPAD is not supported.

## 3.3.3 IPv4 and IPv6 Support

This product only supports IPv4 connections.

# 3.4 Configuration

# 3.4.1 AE Title/Presentation Address Mapping

All local applications use the AE Titles and TCP/IP Ports configured via the "System Configuration"  $\rightarrow$  "Administration"  $\rightarrow$  "Devices" tab of Aixplorer. The Field Service Engineer can configure Aixplorer's own DICOM parameter via the "System DICOM Options" Window. The AE Title must be configured during installation. This AE Title is shared between all local applications.

Please refer to the user's guide for configuration and use of DICOM Storage.

## 3.4.2 Parameters

Aixplorer configurable parameters are accessible through the "System Configuration"  $\rightarrow$  "Devices Settings"  $\rightarrow$  "System DICOM Options" tab of Aixplorer. The three following boxes allow user to configure each Application Entity :

- "Main DICOM options": this box allow user to configure the basic DICOM services for an acquisition modality (Store SCU, Print SCU, Modality Worklist SCU, Store Commit SCU). The different settings are:
  - AE Title: default is AIXPLORER
  - Debug and Verbose mode: default is disabled
  - Verification port and Store Commit port: default is 8013 (value must be > 1024)
  - Station location: default is echo1



- Number of tries before error logging default is 3
- Retry delay between 2 tries : default is 1000 ms
- Connection Timeout : default is 10 ms
- "Store SCP options": this box allow user to configure the STORE SCP's parameters:
  - AE Title: default is AIXPLORER\_QR
  - listening port : default is 8014
  - deletion method: this option define retrieved instances' deletion policy.
- "Q/R SCU options": this box allow user to configure the Query/Retrieve parameters:
  - AE Title: default is AIXPLORER\_QR
  - Max responses: limit the number of responses received during a request
  - Automatic Query : if activated, sends automatically a query for the current patient at exam creation
  - Automatic Retrieve : if activated, sends automatically a retrieve request for the current patient at exam creation

The Aixplorer User must set the AE Title, port-number, host-name for an unlimited number of remote Storage SCP, remote Storage Commitment SCP, and Print SCP enabling one or more of them.

The Aixplorer User must set the AE Title, port-number, host-name for an unlimited number of remote MWL SCPs and MPPS SCPs, and Query/Retrieve SCPs enabling only one of them at a given time.

Please refer to the user's guide for configuration and use of DICOM Storage.



4

# **Media Interchange**

# 4.1 Implementation Model

## **4.1.1** Application Data flow

The Offline-Media Application Entity exports images and PDF reports to a CD-R, DVD, USB Storage medium. It is associated with the local real-world activities "Export to CD-R, DVD", "Export to USB". These real-world activities are performed upon user request for selected patients, studies or instances (images or PDF reports). The application data flow diagram for media storage is illustrated on figure 4.1.1.

# **4.1.2** Functional Definitions of Application Entities

## **4.1.2.1** Functional Definition of Media Creation Application Entity

Activation of the "Export to CD-R, DVD", "Export to USB" buttons will pass the currently selected patients, studies or instances to the media creation service. The SOP Instances associated with the selection will be collected into one job. The contents of each export job will be written to a single CD-R or DVD media.

# 4.1.3 Sequencing of Real-Word Activities

At least one image must exist and be selected before the media creation service can be invoked. The operator can insert a new media at any time before or after invocation of the service. It will wait indefinitely for a media to be inserted before starting to write to the media device. If no media is available the media creation job can be canceled from the job queue.



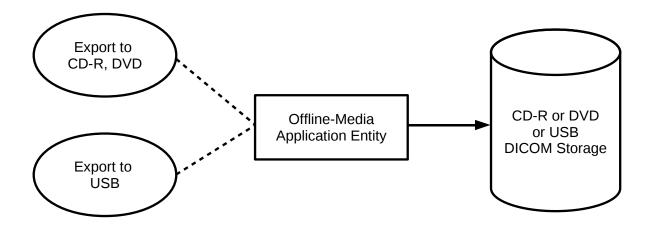


Figure 4.1.1: Application Data Flow for Media Storage



## 4.1.4 File Meta Information for Implementation Class and Version

The implementation information written to the File Meta Header in each file is described in Table 4.1.

Implementation Class UID	1.2.250.1.59.453.280	
Implementation version name	ACC_ETIAM_280	

**Table 4.1:** DICOM Implementation Class and Version for DICOMDIR creation

# 4.2 Application Entity Specifications

## 4.2.1 Offline-Media Application Entity Specification

The Application Entity provides standard conformance to the Media Storage Service Class. The Application Profiles and roles are listed in Table 4.2.

## **4.2.1.1** File Meta Information for the Application Entity

The Source Application Entity Title included in the File Meta Header is the same AE Title than the one configured for Basic DICOM Option.

#### 4.2.1.2 Real-World Activities

## 4.2.1.2.1 Activity – Export to CD-R DVD

The Offline-Media Application Entity acts as an FSC when requested to export SOP Instances from the local database to a CD-R or DVD medium. The medium characteristics are automatically detected by the system and shown to user. After user selection of patients, studies and images from the review list window, an exportation job is created by pressing the "CD-R /DVD" button. The contents of the export job will be written together with a corresponding DICOMDIR to a single-session CDR/DVD. Writing in multi-session mode is not supported. The user can cancel an export job in the job queue.

Please refer to the user's guide for configuration and use of DICOM Storage.

## **4.2.1.2.1.1** Media Storage Application Profiles

The Offline-Media Application Entity support the Application Profile described in Table 4.3.



Application Profile supported	Real World Activity	Role		
Compact Disk - Record	dable			
General Purpose CD-R Profiles (STD-GEN-	Export to CD-R	FSC		
(CD)				
Ultrasound application profile - Single Frame	Export to CD-R	FSC		
Image Display (STD-US-ID-SF-CDR)				
Ultrasound application profile - Single& Multi-	Export to CD-R	FSC		
Frame Image Display (STD-US-ID-MF-CDR)				
120 mm DVD				
General Purpose DVD Interchange with JPEG	Export to DVD	FSC		
(STD-GEN-DVD-JPEG)				
Ultrasound application profile - Single Frame	Export to DVD	FSC		
Image Display (STD-US-ID-SF-DVD)				
Ultrasound application profile - Single& Multi-	Export to DVD	FSC		
Frame (STD-US-ID-MF-DVD)				
DVD Interchange with MPEG2 MP@ML	Export to DVD	FSC		
(STD-DVD-MPEG2-MPML)				
USB connected removable devices <sup>1</sup>				
General Purpose USB Media Interchange with	Export to USB	FSC		
JPEG (STD-GEN-USB-JPEG) )				

<sup>&</sup>lt;sup>1</sup>The DICOMDIR file is not in the root directory of the medium

 Table 4.2: Application Profiles, activities, and roles for Offline Media

Application Profile supported
STD-GEN-CD
STD-US-ID-SF-CDR
STD-US-ID-MF-CDR
STD-GEN-DVD-JPEG
STD-US-ID-SF-DVD
STD-US-ID-MF-DVD
STD-DVD-MPEG2-MPML

 Table 4.3: Media Storage Application Profiles for CDR/DVD



## 4.2.1.2.1.1.1. Options

The Offline-Media Application Entity supports the SOP Classes and Transfer Syntaxes listed in the Table ??. Please note that when a Storage Application Profile is selected, the most adapted Transfer Syntaxes is selected for each IOD. At any time Transfer syntaxes can be forced to any value listed in Table 4.4. In such case, the created DICOM instances may not follow the Application profile. As a result, the DICOM instances will be present on the DICOM media, but won't be referenced in the DICOMDIR.

<b>Information Object Definition</b>	SOP Class UID	Transfer Syntax UID	Transfer Syntax
		Implicit VR Little Endian	1.2.840.10008.1.2
Ultrasound Image Storage	1.2.840.10008.5.1.4.1.1.6.1	Explicit VR Little Endian	1.2.840.10008.1.2.1
		Explicit VR Big Endian	1.2.840.10008.1.2.2
		JPEG Baseline : Default Trans-	
		fer Syntax for Lossy JPEG 8	1.2.840.10008.1.2.4.50
		Bit Image Compression	
		JPEG Lossless Compressed	1.2.840.10008.1.2.4.70
Ultrasound Multi-Frame Image Storage	1.2.840.10008.5.1.4.1.1.3.1	Implicit VR Little Endian	1.2.840.10008.1.2
		Explicit VR Little Endian	1.2.840.10008.1.2.1
		Explicit VR Big Endian	1.2.840.10008.1.2.2
		JPEG Baseline : Default Trans-	
		fer Syntax for Lossy JPEG 8	1.2.840.10008.1.2.4.50
		Bit Image Compression	
		JPEG Lossless Compressed	1.2.840.10008.1.2.4.70
		MPEG2 Main Profile @ Main	1.2.840.10008.1.2.4.100
		Level	1.2.040.10000.1.2.4.100
(Retired) Ultrasound Image Storage	1.2.840.10008.5.1.4.1.1.6	Implicit VR Little Endian	1.2.840.10008.1.2
		Explicit VR Little Endian	1.2.840.10008.1.2.1
		Explicit VR Big Endian	1.2.840.10008.1.2.2
		JPEG Baseline : Default Trans-	
		fer Syntax for Lossy JPEG 8	1.2.840.10008.1.2.4.50
		Bit Image Compression	
		JPEG Lossless Compressed	1.2.840.10008.1.2.4.70
(Retired) Ultrasound Multi-Frame Image Storage	1.2.840.10008.5.1.4.1.1.3	Implicit VR Little Endian	1.2.840.10008.1.2
		Explicit VR Little Endian	1.2.840.10008.1.2.1
		Explicit VR Big Endian	1.2.840.10008.1.2.2
		JPEG Baseline : Default Trans-	
		fer Syntax for Lossy JPEG 8	1.2.840.10008.1.2.4.50
		Bit Image Compression	



		JPEG Lossless Compressed	1.2.840.10008.1.2.4.70
		MPEG2 Main Profile @ Main	1 2 0 4 0 1 0 0 0 0 1 2 4 1 0 0
		Level	1.2.840.10008.1.2.4.100
		Implicit VR Little Endian	1.2.840.10008.1.2
Encapsulated PDF Storage		Explicit VR Little Endian	1.2.840.10008.1.2.1
	1.2.840.10008.5.1.4.1.1.104.1	Explicit VR Big Endian	1.2.840.10008.1.2.2
		JPEG Lossless Compressed	1.2.840.10008.1.2.4.70
		Implicit VR Little Endian	1.2.840.10008.1.2
Comprehensive SR Storage		Explicit VR Little Endian	1.2.840.10008.1.2.1
Completionsive SK Storage	1.2.840.10008.5.1.4.1.1.88.33	Explicit VR Big Endian	1.2.840.10008.1.2.2
		JPEG Lossless Compressed	1.2.840.10008.1.2.4.70

**Table 4.4:** IODs, SOP Classes and Transfer Syntaxes for the CDR/DVD media

#### 4.2.1.2.2 Activity – Export to USB

The Offline-Media Application Entity acts as an FSC when requested to export SOP Instances from the local database to USB medium. The medium characteristics are automatically detected by the system and shown to user. After user selection of patients, studies and images from the review list window, an exportation job is created by pressing the "USB" button. The contents of the export job will be written together with a corresponding DICOMDIR to the following filesystem hierarchy: at the root of the medium a folder named "Aixplorer" is created, in this folder will be created for each job a second folder whose name depends on date and time exportation job was created. Please note that this implementation does not follow the DICOM standard but allow user to create several DICOM media on one USB medium without mixing the contents of two different jobs.

Please refer to the user's guide for configuration and use of DICOM Storage.

#### **4.2.1.2.2.1** Media Storage Application Profiles

The Offline-Media Application Entity support the STD-GEN-USB-JPEG Application Profile.

#### **4.2.1.2.2.2** Media Storage Application Profiles

The Offline-Media Application Entity supports the SOP Classes and Transfer Syntaxes listed in the Table ??. Please note that when a Storage Application Profile is selected, the most adapted Transfer Syntaxes is selected for each IOD. At any time Transfer syntaxes can be forced to any value listed in Table 4.5. In such case, the created DICOM instances may not follow the Application profile. As a result, the DICOM instances will be present on the DICOM media, but won't be referenced in the DICOMDIR.



<b>Information Object Definition</b>	SOP Class UID	Transfer Syntax UID	Transfer Syntax
		Implicit VR Little Endian	1.2.840.10008.1.2
		Explicit VR Little Endian	1.2.840.10008.1.2.1
Ultrasound Image Storage	1.2.840.10008.5.1.4.1.1.6.1	Explicit VR Big Endian	1.2.840.10008.1.2.2
	1.2.840.10008.5.1.4.1.1.0.1	JPEG Baseline : Default Trans-	
		fer Syntax for Lossy JPEG 8	1.2.840.10008.1.2.4.50
		Bit Image Compression	
		JPEG Lossless Compressed	1.2.840.10008.1.2.4.70
		Implicit VR Little Endian	1.2.840.10008.1.2
		Explicit VR Little Endian	1.2.840.10008.1.2.1
Ultrasound Multi-Frame Image	1 2 0 4 0 1 0 0 0 0 5 1 4 1 1 2 1	Explicit VR Big Endian	1.2.840.10008.1.2.2
Storage	1.2.840.10008.5.1.4.1.1.3.1	JPEG Baseline : Default Trans-	
		fer Syntax for Lossy JPEG 8	1.2.840.10008.1.2.4.50
		Bit Image Compression	
		JPEG Lossless Compressed	1.2.840.10008.1.2.4.70
		MPEG2 Main Profile @ Main	
		Level	1.2.840.10008.1.2.4.100
		Implicit VR Little Endian	1.2.840.10008.1.2
		Explicit VR Little Endian	1.2.840.10008.1.2.1
(Retired) Ultrasound Image Storage	1.2.840.10008.5.1.4.1.1.6	Explicit VR Big Endian	1.2.840.10008.1.2.2
		JPEG Baseline : Default Trans-	
		fer Syntax for Lossy JPEG 8	1.2.840.10008.1.2.4.50
		Bit Image Compression	
		JPEG Lossless Compressed	1.2.840.10008.1.2.4.70
		Implicit VR Little Endian	1.2.840.10008.1.2
		Explicit VR Little Endian	1.2.840.10008.1.2.1
(Retired) Ultrasound Multi-Frame Image		Explicit VR Big Endian	1.2.840.10008.1.2.2
Storage	1.2.840.10008.5.1.4.1.1.3	JPEG Baseline : Default Trans-	
		fer Syntax for Lossy JPEG 8	1.2.840.10008.1.2.4.50
		Bit Image Compression	
		JPEG Lossless Compressed	1.2.840.10008.1.2.4.70
		MPEG2 Main Profile @ Main	1 2 0 4 0 1 0 0 0 0 1 2 4 1 0 0
		Level	1.2.840.10008.1.2.4.100
		Implicit VR Little Endian	1.2.840.10008.1.2
Encapsulated PDF Storage		Explicit VR Little Endian	1.2.840.10008.1.2.1
Encupsulated 1 D1 Storage	1.2.840.10008.5.1.4.1.1.104.1	Explicit VR Big Endian	1.2.840.10008.1.2.2
		Implicit VR Little Endian	1.2.840.10008.1.2

Comprehensive SR Storage



E	Explicit VR Little Endian	1.2.840.10008.1.2.1	
E	Explicit VR Big Endian	1.2.840.10008.1.2.2	
J	JPEG Lossless Compressed	1.2.840.10008.1.2.4.70	

Table 4.5: IODs, SOP Classes and Transfer Syntaxes for USB media

### 4.3 Augmented and Private Application Profiles

Aixplorer does not support any augmented for private application profiles.

# 4.4 Media Configuration

The local applications use the AE Titles configured via the "System Configuration"  $\rightarrow$  "Administration"  $\rightarrow$  "Devices" tab of Aixplorer.

Please refer to the user's guide for configuration and use of DICOM Storage.

5

# **Support of Extended Character Sets**

All Aixplorer DICOM applications support the following character set: The character set has to be configured for each remote DICOM server.



DICOM	Character Set	Coverage
ISO_IR 6	ASCII	<u> </u>
ISO_IR 100	Latin alphabet #1	Afrikaans, Albanian, Breton, Catalan, Danish, En-
		glish (UK and US), Faroese, Galician, German, Ice-
		landic, Irish (new orthography), Italian, Kurdish (The
		Kurdish Unified Alphabet), Latin (basic classical or-
		thography), Leonese, Luxembourgish (basic classical
		orthography), Norwegian (Bokmål and Nynorsk), Oc-
		citan, Portuguese (Portuguese and Brazilian), Rhaeto-
		Romanic, Scottish Gaelic, Spanish, Swahili, Swedish,
		Walloon, Basque
ISO_IR 101	Latin alphabet #2	Bosnian, Croatian, Czech, German, Hungarian, Pol-
		ish, Romanian, Serbian (when in the Latin script),
		Slovak, Slovene, Upper Sorbian, and Lower Sorbian
ISO_IR 109	Latin alphabet #3	Turkish, Maltese and Esperanto
ISO_IR 110	Latin alphabet #4	Estonian, Latvian, Lithuanian, Greenlandic, and Sami
ISO_IR 144	Cyrillic	Bulgarian, Russian, Rusyn, Bosnian, Serbian, Mace-
		donian, Ukrainian, Moldovan, Kazakh, Uzbek, Kyr-
		gyz, Tajik, Tuvan, Mongolian
ISO_IR 127	Arabic	
ISO_IR 126	Greek	
ISO_IR 138	Hebrew	
ISO_IR 148	Latin alphabet #5	Turkish
ISO-2022-JP	Japanese	
GB18030	Chinese	
ISO_IR 192	Unicode	

 Table 5.1: Supported Character Set

6

# **Security**

Aixplorer does not support any specific security measures. It is assumed that Aixplorer is used within a secured environment. It is assumed that a secured environment includes at a minimum:

- 1. Firewall or router protections to ensure that only approved external hosts have network access to Aixplorer.
- 2. Firewall or router protections to ensure that Aixplorer only has network access to approved external hosts and services.
- 3. Any communication with external hosts and services outside the locally secured environment use appropriate secure network channels (*e.g.* such as a Virtual Private Network (VPN)).

Other network security procedures such as automated intrusion detection may be appropriate in some environments. Additional security features may be established by the local security policy and are beyond the scope of this conformance statement.



**Appendix** 

A

### **IOD** contents

### A.1 Created SOP instances

Examples of Ultrasound images, Encapsulated PDF Reports and Structured reports created by Aixplorer can be downloaded from: http://www.supersonicimagine.com/images

The following tables use a number of abbreviations. The abbreviations used in the "Presence of ..." column are:

- VNAP: Value Not Always Present (attribute sent zero length if no value is present);
- ANAP: Attribute Not Always Present;
- ALWAYS: Always Present;
- EMPTY: Attribute is sent without a value;

The abbreviations used in the "Source" column:

- MWL: the attribute value source Modality Worklist
- USER: the attribute value source is from User input
- AUTO: the attribute value is generated automatically
- MPPS: the attribute value is the same as that use for Modality Performed Procedure Step
- CONFIG: the attribute value source is a configurable parameter

Note: All dates and times are encoded in the local configured calendar and time. Date, Time and Time zone are configured using the "System Configuration"  $\rightarrow$  "System Display"  $\rightarrow$  "Regional" tab.



### **A.1.1 US Image IOD Modules**

See Table A.1.

IE	Module	Reference	Presence of Module
Patient	Patient	Table A.5	ALWAYS
Study	General Study	Table A.6	ALWAYS
Study	Patient Study	Table A.7	ALWAYS
Series	General Series	Table A.8	ALWAYS
Equipment	General Equipment	Table A.11	ALWAYS
	General Image		ALWAYS
	Image Pixel	Table A.15	ALWAYS
	Contrast/bolus	Table A.16	ANAP
Image	Device	Table A.13	ANAP
	US Region Calibration	Table A.19	ALWAYS
	US Image	Table A.20	ALWAYS
	VOI LUT	Table A.21	ANAP
	SOP Common	Table A.23	ALWAYS
Extended Attributes	Private Application	Table B.1	ANAP
Extended Attributes	Extra Module	Table A.29	ALWAYS

**Table A.1:** US Image IOD Modules

# **A.1.2** US Multi-Frame Image IOD Module

See table A.2.

### **A.1.3** Encapsulated PDF IOD Module

See table A.3.



IE	Module	Reference	Presence of Module
Patient	Patient	Table A.5	ALWAYS
Study	General Study	Table A.6	ALWAYS
Study	Patient Study	Table A.7	ALWAYS
Series	General Series	Table A.8	ALWAYS
Equipment	General Equipment	Table A.11	ALWAYS
	General Image	Table A.14	ALWAYS
	Image Pixel	Table A.15	ALWAYS
	Contrast/bolus	Table A.16	ANAP
	Cine	Table A.17	ALWAYS
Image	Multi-Frame	Table A.18	ALWAYS
	Device	Table A.13	ANAP
	US Region Calibration	Table A.19	ALWAYS
	US Image	Table A.20	ALWAYS
	VOI LUT	Table A.21	ANAP
	SOP Common	Table A.23	ALWAYS
Extended Attributes	Extra Module	Table A.29	ALWAYS

 Table A.2: US Multi-Frame Image IOD Module

IE	Module	Reference	Presence of Module
Patient	Patient	Table A.5	ALWAYS
Study	General Study	Table A.6	ALWAYS
Study	Patient Study	Table A.7	ALWAYS
Series	Encapsulated Doc-	Table A.9	ALWAYS
	ument Series		
Equipment	General Equipment	Table A.11	ALWAYS
Equipment	SC Equipment	Table A.22	ALWAYS
Encapsulated	Encapsulated Doc-	Table A.24	ALWAYS
Document	ument		
	SOP Common	Table A.23	ALWAYS
Extended Attributes	Extra Module	Table A.30	ALWAYS

 Table A.3: Encapsulated PDF IOD Module



# **A.1.4** Comprehensive SR IOD Module

See table A.4.

IE	Module	Reference	Presence of Module
Patient	Patient	Table A.5	ALWAYS
Study	General Study	Table A.6	ALWAYS
Study	Patient Study	Table A.7	ALWAYS
Series	SR Document Series	Table A.10	ALWAYS
Equipment	General Equipment	Table A.11	ALWAYS
	SR Document General	Table A.25	ALWAYS
Document	SR Document Content	Table A.26	ALWAYS
	SOP Common	Table A.23	ALWAYS
Extended Attributes	Extra Module	Table A.30	ALWAYS

 Table A.4: Comprehensive SR IOD Module



## **A.1.5** Common Modules

Attribute Name	Tag	VR	Value	Presence of Value	Source
Patient's Name	(0010,0010)	PN	From Modality Worklist or user input. Values supplied via Modality Worklist will be entered as received.	VNAP	MWL/ USER
Patient ID	(0010,0020)	LO	From Modality Worklist or user input	VNAP	MWL/ USER
Issuer of Patient ID	(0010,0021)	LO	From Modality Worklist or empty	VNAP	MWL
Patient's Birth Date	(0010,0030)	DA	From Modality Worklist or user input	VNAP	MWL/ USER
Patient's Sex	(0010,0040)	CS	From Modality Worklist or user input	VNAP	MWL/ USER
Other Patient IDs	(0010,1000)	LO	From Modality Worklist	VNAP	MWL
Referenced Patient Sequence	(0008,1120)	SQ	From Modality Worklist	VNAP	MWL
>Referenced SOP Class UID	(0008,1150)	UI	From Modality Worklist	ALWAYS	AUTO
>Referenced SOP Instance UID	(0008,1155)	UI	From Modality Worklist	ALWAYS	AUTO
Patient's Birth Time	(0010,0032)	TM	From Modality Worklist	VNAP	MWL
Other Patient ID	(0010,1000)	LO	From Modality Worklist	VNAP	MWL
Patient Comments	(0010,4000)	LT	From Modality Worklist or user input	VNAP	USER
Patient Identity Removed	(0012,0062)	CS	de-identification selected by user	VNAP	USER
De-identification Method	(0012,0063)	LO	de-identification selected by user	VNAP	USER
Ethnic Group	(0010,2160)	SH	From Modality Worklist	VNAP	MWL

**Table A.5:** Patient Module Attributes of created SOP Instances



Attribute Name	Tag	VR	Value	Presence of Value	Source
Study Instance UID	(0020,000D)	UI	From Modality Worklist or generated by the device.	ALWAYS	MWL/ USER
Study Date	(0008,0020)	DA	<yyyymmdd></yyyymmdd>	ALWAYS	AUTO
Study Time	(0008,0030)	TM	<hhmm></hhmm>	ALWAYS	AUTO
Referring Physician's Name	(0008,0090)	PN	From Modality Worklist or user input	VNAP	MWL/ USER
Study ID	(0020,0010)	SH	Generated by the device	ALWAYS	MWL/ AUTO
Accession Number	(0008,0050)	SH	From Modality Worklist or user input.	VNAP	AUTO
Study Description	(0008,1030)	LO	user input	VNAP	USER
Referenced Study Sequence	(0008,1110)	SQ	From Modality Worklist	VNAP	AUTO
>Referenced SOP Class UID	(0008,1150)	UI	From Modality Worklist	ALWAYS	AUTO
>Referenced SOP Instance UID	(0008,1155)	UI	From Modality Worklist	ALWAYS	AUTO
Procedure Code Sequence	(0008,1032)	SQ	From Modality Worklist	VNAP	AUTO
>Code Value	(0008,0100)	SH	From Modality Worklist	ALWAYS	AUTO
>Coding Scheme Designator	(0008,0102)	SH	From Modality Worklist	ALWAYS	AUTO
>Coding Scheme Version	(0008,0103)	SH	From Modality Worklist	ALWAYS	AUTO
>Code Meaning	(0008,0104)	LO	From Modality Worklist	ALWAYS	AUTO
Physician(s) of Record	(0008,1048)	PN	From Modality Worklist	VNAP	AUTO

 Table A.6: General Study Module of created SOP Instances



Attribute Name	Tag	VR	Value	Presence of Value	Source
Patient's Age	(0010,1010)	AS	Generated from Patient's Birth Date	VNAP	AUTO
Patient's Size	(0010,1020)	DS	user input or from Modality Worklist	VNAP	USER/ MWL
Patient's Weight	(0010,1030)	DS	user input or from Modality Worklist	VNAP	USER/ MWL
Additional Patient's History	(0010,21B0)	LT	From Modality Worklist	VNAP	MWL
Admission ID	(0038,0010)	LO	From Modality Worklist	VNAP	USER

 Table A.7: Patient Study Module of created SOP Instances



Attribute Name	Tag	VR	Value	Presence of Value	Source
Modality	(0008,0060)	CS	US	ALWAYS	AUTO
Series Instance UID	(0020,000E)	UI	Generated by device	ALWAYS	AUTO
Series Number	(0020,0011)	IS	Generated by device	ALWAYS	AUTO
Laterality	(0020,0060)	CS	Empty	ALWAYS	AUTO
Series Date	(0008,0021)	DA	<yyyymmdd></yyyymmdd>	ALWAYS	AUTO
Series Time	(0008,0031)	TM	<hhmm></hhmm>	ALWAYS	AUTO
Series Description	(0008,103E)	LO	User input	VNAP	USER
Performing Physician's Name	(0008,1050)	PN	User input	VNAP	USER
Protocol Name	(0018,1030)	LO	Free Form	ALWAYS	AUTO
Operators' Name	(0008,1070)	PN	Copy from Performing Physician's Name (0008,1050)	VNAP	USER
Referenced Performed Procedure Step Sequence	(0008,1111)	SQ		ALWAYS	MPPS
>Referenced SOP Class UID	(0008,1150)	UI		ALWAYS	AUTO
>Referenced SOP Instance UID	(0008,1155)	UI		ALWAYS	MPPS
Patient Position	(0018,5100)	CS	Empty	ALWAYS	AUTO
Request Attributes Sequence	(0040,0275)	SQ		ALWAYS	AUTO
>Requested Procedure ID	(0040,1001)	SH	From Modality Worklist	ALWAYS	AUTO
>Accession Number	(0008,0050)	SH	From Modality Worklist	ALWAYS	AUTO
>Scheduled Procedure Step ID	(0040,0009)	SH	From Modality Worklist	ALWAYS	AUTO
>Scheduled Procedure Step Description	(0040,0007)	LO	From Modality Worklist	ALWAYS	AUTO
>Scheduled Protocol Code Sequence	(0040,0008)	SQ	From Modality Worklist	ALWAYS	AUTO
>>Code Value	(0008,0100)	SH	From Configuration	ALWAYS	AUTO
>>Coding Scheme Designator	(0008,0102)	SH	From Configuration	ALWAYS	AUTO
> >Coding Scheme Version	(0008,0103)	SH	From Configuration	ALWAYS	AUTO
>>Code Meaning	(0008,0104)	LO	From Configuration	ALWAYS	AUTO
	•		•		

 Table A.8: General Series Module of created SOP Instances



Attribute Name	Tag	VR	Value	Presence of Value	Source
Modality	(0008,0060)	CS	set to US	ALWAYS	AUTO
Series Instance UID	(0020,000E)	UI	Generated by device	ALWAYS	AUTO
Series Number	(0020,0011)	IS	Generated by device	ALWAYS	AUTO
Laterality	(0020,0060)	CS	Empty	ALWAYS	AUTO
Series Date	(0008,0021)	DA	Generated by device	ALWAYS	AUTO
Series Time	(0008,0031)	TM	Generated by device	ALWAYS	AUTO
Performing Physicians' Name	(0008,1050)	PN	From Modality Worklist or User input	ANAP	MWL/ USER
Series Description	(0008,103E)	LO	User input	VNAP	AUTO
Protocol Name	(0018,1030)	LO	set to Free Form	ALWAYS	AUTO
Operators' Name	(0008,1050)	PN	From Modality Worklist or User input	ANAP	MWL/ USER
Patient Position	(0018,5100)	CS	empty	ALWAYS	AUTO

 Table A.9: Encapsulated Document Series Module of created SOP Instances

Attribute Name	Tag	VR	Value	Presence of Value	Source
Modality	(0008,0060)	CS	set to SR	ALWAYS	AUTO
Series Instance UID	(0020,000E)	UI	Generated by device	ALWAYS	AUTO
Series Number	(0020,0011)	IS	Generated by device	ALWAYS	AUTO
Series Date	(0008,0021)	DA	Generated by device	ALWAYS	AUTO
Series Time	(0008,0031)	TM	Generated by device	ALWAYS	AUTO
Series Description	(0008,103E)	LO	User input	VNAP	AUTO
Referenced Performed Procedure Step Sequence	(0008,1111)	SQ		ALWAYS	MPPS
>Referenced SOP Class UID	(0008,1150)	UI		ALWAYS	MPPS
>Referenced SOP Instance UID	(0008,1155)	UI		ALWAYS	MPPS

Table A.10: SR Document Series Module of created SOP Instances



Attribute Name	Tag	VR	Value	Presence of Value	Source
Manufacturer	(0008,0070)	LO	SuperSonic Imagine SA	ALWAYS	AUTO
Institution Name	(0008,0080)	LO	Configuration	ALWAYS	AUTO
Institution Address	(0008,0081)	ST	Configuration	ALWAYS	AUTO
Station Name	(0008,1010)	SH	Configuration	ALWAYS	AUTO
Manufacturer's Model Name	(0008,1090)	LO	Aixplorer	ALWAYS	AUTO
Device Serial Number	(0018,1000)	LO	Device Serial Number	ALWAYS	AUTO
Software Versions	(0018,1020)	LO	Software Versions	ALWAYS	AUTO

Table A.11: General Equipment Module of created SOP Instances

Attribute Name	Tag	VR	Value	Presence of Value	Source
Manufacturer	(0008,0070)	LO	SuperSonic Imagine SA	ALWAYS	AUTO
Manufacturer's Model Name	(0008,1090)	LO	Aixplorer	ALWAYS	AUTO
Device Serial Number	(0018,1000)	LO	Device Serial Number	ALWAYS	AUTO
Software Versions	(0018,1020)	LO	Software Versions	ALWAYS	AUTO

 Table A.12: Enhanced General Equipment Module of created SOP Instances

Attribute Name	Tag	VR	Value	Presence of Value	Source
Manufacturer	(0008,0070)	LO	SuperSonic Imagine SA	ALWAYS	AUTO
Manufacturer's Model Name	(0008,1090)	LO	Aixplorer.	ALWAYS	AUTO
Device Serial Number	(0018,1000)	LO	Generated by device.	ALWAYS	AUTO

 Table A.13: Device Module of created SOP Instances



Attribute Name	Tag	VR	Value	Presence of Value	Source
Instance Number	(0020,0013)	IS	Generated by the device	ALWAYS	AUTO
Patient Orientation	(0020,0020)	CS	Always empty.	EMPTY	AUTO
Content Date	(0008,0023)	DA	Generated by device	ALWAYS	AUTO
Content Time	(0008,0033)	TM	Generated by device	ALWAYS	AUTO
Image Type	(0008,0008)	CS	ORIGINAL, DERIVED, PRIMARY	ALWAYS	AUTO
Acquisition Number	(0020,0012)	IS	Generated by device	ALWAYS	AUTO
Acquisition Date	(0008,0022)	DA	Generated by device	ALWAYS	AUTO
Acquisition Time	(0008,0032)	TM	Generated by device	ALWAYS	AUTO
Acquisition DateTime	(0008,002A)	DT	Generated by device	ALWAYS	AUTO
Burned In Annotation	(0028,0301)	CS	Generated by device	ALWAYS	AUTO
Lossy Image Compression	(0028,2110)	CS	Generated by device	ANAP	AUTO
Lossy Image Compression Method	(0028,2114)	CS	Generated by device	ANAP	AUTO
Lossy Image Compression Ratio	(0028,2112)	CS	Generated by device	ANAP	AUTO

 Table A.14: General Image Module of created SOP Instances

Attribute Name	Tag	VR	Value	Presence of Value	Source
Samples per Pixel	(0028,0002)	US	3	ALWAYS	AUTO
Photometric Interpretation	(0028,0004)	CS	RGB, YBR_FULL_422, MONOCHROME2	ALWAYS	AUTO
Rows	(0028,0010)	US	Configuration (max 1050)	ALWAYS	AUTO
Columns	(0028,0011)	US	Configuration (max 1400)	ALWAYS	AUTO
Pixel Aspect Ratio	(0028,0034)	US	1:1	ALWAYS	AUTO
Bits Allocated	(0028,0100)	US	8	ALWAYS	AUTO
Bits Stored	(0028,0101)	US	8	ALWAYS	AUTO
High Bit	(0028,0102)	US	7	ALWAYS	AUTO
Pixel Representation	(0028,0103)	US	0000H	ALWAYS	AUTO
Pixel Data	(7FE0,0010)	OW		ALWAYS	AUTO
Planar Configuration	(0028,0006)	US	0	ALWAYS	AUTO

 Table A.15: Image Pixel Module of created SOP Instances



Attribute Name	Tag	VR	Value	Presence of Value	Source
Contrast/Bolus Agent	(0018,0010)	LO	Selected contrast agent	ANAP	AUTO

Table A.16: Contrast/Bolus Module of created SOP Instances

Attribute Name	Tag	VR	Value	Presence of Value	Source
Frame Time	(0018,1063)	DS	Only for US-MF image	ANAP	AUTO

 Table A.17: Cine Module of created US Multi-frame SOP Instances

Attribute Name	Tag	VR	Value	Presence of Value	Source
Number of Frames	(0028,0008)	IS	Only for US-MF image	ANAP	AUTO
Frame Increment Pointer	(0028,0009)	АТ	Only for US-MF image	ANAP	AUTO

Table A.18: Multi-Frame Module of created US Multi-frame SOP Instances

Attribute Name	Tag	VR	Value	Presence of Value	Source
Sequence of Ultrasound Regions	(0018,6011)	SQ		ANAP	AUTO
>Region Location Min x0	(0018,6018)	UL		ANAP	AUTO
>Region Location Min y0	(0018,601A)	UL		ANAP	AUTO
>Region Location Max x1	(0018,601C)	UL		ANAP	AUTO
>Region Location Max y1	(0018,601E)	UL		ANAP	AUTO
>Physical Units X Direction	(0018,6024)	US		ANAP	AUTO
>Physical Units Y Direction	(0018,6026)	US		ANAP	AUTO
>Physical Delta X	(0018,602C)	FD		ANAP	AUTO
>Physical Delta Y	(0018,602E)	FD		ANAP	AUTO
>Region Spatial Format	(0018,6012)	US		ANAP	AUTO
>Region Data Type	(0018,6014)	US		ANAP	AUTO
>Region Flags	(0018,6016)	UL		ANAP	AUTO

 Table A.19: US Region Calibration Module of created SOP Instances



Attribute Name	Tag	VR	Value	Presence of Value	Source
Samples per Pixel	(0028,0002)	US	3	ALWAYS	AUTO
Photometric Interpretation	(0028,0004)	CS	RGB or YBR_FULL_422	ALWAYS	AUTO
Planar Configuration	(0028,0006)	US	0	ALWAYS	AUTO
Bits Allocated	(0028,0100)	US	8	ALWAYS	AUTO
Bits Stored	(0028,0101)	US	8	ALWAYS	AUTO
High Bit	(0028,0102)	US	7	ALWAYS	AUTO
Pixel Representation	(0028,0103)	US	0000H	ALWAYS	AUTO
Image Type	(0008,0008)	CS	ORIGINAL, DERIVED, PRIMARY	ALWAYS	AUTO
Lossy Image Compression	(0028,2110)	CS	Generated by device	ANAP	AUTO
Ultrasound Color Data Present	(0028,0014)	CS	Generated by device	ANAP	AUTO
Acquisition DateTime	(0008,002A)	DT		ALWAYS	AUTO

Table A.20: US Image Module of created SOP Instances

Attribute Name	Tag	VR	Value	Presence of Value	Source
Window Center	(0028,1050)	DS	Set to 127	ANAP	CONFIG
Window Width	(0028,1051)	DS	Set to 254	ANAP	CONFIG

Table A.21: VOI LUT Module of created SOP Instances

Attribute Name	Tag	VR	Value	Presence of Value	Source
Conversion Type	(0008,0064)	CS	SD	ALWAYS	AUTO
Modality	(0008,0060)	CS	US	ALWAYS	AUTO
Secondary Capture Device ID	(0018,1010)	LO	Device serial number	ALWAYS	AUTO
Secondary Capture Device Manufacturer	(0018,1016)	LO	SuperSonic Imagine SA	ALWAYS	AUTO
Secondary Capture Device Manufacturer's Model Name	(0018,1018)	LO	Aixplorer	ALWAYS	AUTO
Secondary Capture Device Software Versions	(0018,1018)	LO		ALWAYS	AUTO

 Table A.22: SC Equipment Module of created SOP Instances



Attribute Name	Tag	VR	Value	Presence of Value	Source
Specific Character Set	(0008,0005)	CS	See table 5.1	ALWAYS	AUTO
SOP Class UID	(0008,0016)	UI	Configuration (US-SF, US-MF, Retired US-SF, Retired US-MF, encapsulated PDF)	ALWAYS	AUTO
SOP Instance UID	(0008,0018)	UI		ALWAYS	AUTO
Instance Creator Date	(0008,0012)	DA		ALWAYS	AUTO
Instance Creator Time	(0008,0013)	TM		ALWAYS	AUTO
Instance Creator UID	(0008,0014)	UI		ALWAYS	AUTO
Instance Number	(0020,0013)	IS		ALWAYS	AUTO

 Table A.23: SOP Common Module of created SOP Instances

Attribute Name	Tag	VR	Value	Presence of Value	Source
Instance Number	(0020,0013)	IS		ALWAYS	AUTO
Content Date	(0008,0023)	DA		ALWAYS	AUTO
Content Time	(0008,0033)	TM		ALWAYS	AUTO
Acquisition DateTime	(0008,002A)	DT		ALWAYS	AUTO
Burned In Annotation	(0028,0301)	CS		ALWAYS	AUTO

 Table A.24: Encapsulated Document Module of created SOP Instances



Attribute Name	Tag	VR	Value	Presence of Value	Source
Instance Number	(0020,0013)	IS		ALWAYS	AUTO
Preliminary Flag	(0040,A496)	CS	PRELIMINARY	ALWAYS	AUTO
Completion Flag	(0040,A491)	CS	PARTIAL	ALWAYS	AUTO
Completion Flag Description	(0040,A492)	LO	"This report precedes the final report"	ALWAYS	AUTO
Verification Flag	(0040,A493)	CS	UNVERIFIED	ALWAYS	AUTO
Content Date	(0008,0023)	DA		ALWAYS	AUTO
Content Time	(0008,0033)	TM		ALWAYS	AUTO
Author Observer Sequence	(0040,A078)	SQ	From Configuration	ALWAYS	AUTO
>Observer Type	(0040,A084)	CS	PSN	ALWAYS	AUTO
>Person Name	(0040,A123)	PN	From Configuration	ALWAYS	AUTO
>Person Identification Code Sequence	(0040,1101)	SQ		ALWAYS	AUTO
>>Code Value	(0008,0100)	SH	From Configuration	ALWAYS	AUTO
>>Coding Scheme Designator	(0008,0102)	SH	From Configuration	ALWAYS	AUTO
> >Coding Scheme Version	(0008,0103)	SH	From Configuration	ALWAYS	AUTO
>>Code Meaning	(0008,0104)	LO	From Configuration	ALWAYS	AUTO
Participant Sequence	(0040,A07A)	SQ		ALWAYS	AUTO
>Participation Type	(0040,A080)	CS	SOURCE	ALWAYS	AUTO
>Participation DateTime	(0040,A082)	DT		ALWAYS	AUTO
>>Observer Type	(0040,A084)	CS	DEV	ALWAYS	AUTO
>>Station Name	(0008,1010)	SH	From Configuration	ALWAYS	AUTO
>>Device UID	(0018,1002)	UI		ALWAYS	AUTO
>>Manufacturer	(0008,0070)	LO	SuperSonic Imagine SA	ALWAYS	AUTO
>>Manufacturer's Model Name	(0008,1090)	LO	Aixplorer.	ALWAYS	AUTO
>>Institution Name	(0008,0080)	LO	From Configuration	ALWAYS	AUTO
Predecessor Documents Sequence	(0040,A360)	SQ	-	ANAP	AUTO
>Study Instance UID	(0020,000D)	UI		ALWAYS	AUTO
>Referenced Series Sequence	(0008,1115)	SQ		ALWAYS	AUTO
>>Series Instance UID	(0020,000E)	UI		ALWAYS	AUTO



> >Referenced SOP Sequence	(0008,1199)	SQ		ALWAYS	AUTO
> > Referenced SOP Class UID	(0008,1150)	UI		ALWAYS	AUTO
>> Referenced SOP Instance UID	(0008,1155)	UI		ALWAYS	AUTO
Referenced Request Sequence	(0040,A370)	SQ	From Modality Work- list	ALWAYS	MWL
>Study Instance UID	(0020,000D)	UI		ALWAYS	AUTO
>Referenced Study Sequence	(0008,1110)	UI	From Modality Work- list	ALWAYS	MWL
>Requested Procedure Description	(0032,1060)	LO	From Modality Work- list	ALWAYS	MWL
>Requested Procedure Code Sequence	(0032,1064)	SQ	From Modality Work- list	ALWAYS	MWL
Performed Procedure Code Sequence	(0040,A372)	SQ	From Modality Work- list	ALWAYS	MWL
Current Requested Procedure Evidence Sequence	(0040,A375)	SQ	From Modality Work- list	ALWAYS	MWL
>Study Instance UID	(0020,000D)	UI		ALWAYS	AUTO
>Referenced Series Sequence	(0008,1115)	SQ		ALWAYS	AUTO
>>Series Instance UID	(0020,000E)	UI		ALWAYS	AUTO
> >Referenced SOP Sequence	(0008,1199)	SQ		ALWAYS	AUTO
> > Referenced SOP Class UID	(0008,1150)	UI		ALWAYS	AUTO
>> Referenced SOP Instance UID	(0008,1155)	UI		ALWAYS	AUTO

 Table A.25: SR Document General Module of created SOP Instances

Attribute Name	Tag	VR	Value	Presence of Value	Source			
Include Table A.27								
	Incl	ude Ta	ble A.28					

 Table A.26: SR Document Content Module of created SOP Instances



Attribute Name	Tag	VR	Value	Presence of Value	Source
Value Type	(0040,A040)	CS		ALWAYS	AUTO
Concept Name Code Sequence	(0040,A043)	SQ		ALWAYS	AUTO
>Code Value	(0008,0100)	SH		ALWAYS	AUTO
>Coding Scheme Designator	(0008,0102)	SH		ALWAYS	AUTO
>Coding Scheme Version	(0008,0103)	SH		ALWAYS	AUTO
>Code Meaning	(0008,0104)	LO		ALWAYS	AUTO
Text Value	(0040,A160)	UT		ANAP	AUTO
DateTime	(0040,A120)	DT		ANAP	AUTO
Date	(0040,A121)	DA		ANAP	AUTO
Time	(0040,A122)	TM		ANAP	AUTO
Person Name	(0040,A123)	PN		ANAP	AUTO
UID	(0040,A124)	UI		ANAP	AUTO
Measured Value Sequence	(0040,A300)	SQ		ANAP	AUTO
>Numeric Value	(0040,A30A)	DS		ALWAYS	AUTO
>Measurement Units Code Sequence	(0040,08EA)	SQ		ALWAYS	AUTO
>>Code Value	(0008,0100)	SH		ALWAYS	AUTO
> >Coding Scheme Designator	(0008,0102)	SH		ALWAYS	AUTO
> >Coding Scheme Version	(0008,0103)	SH		ALWAYS	AUTO
>>Code Meaning	(0008,0104)	LO		ALWAYS	AUTO
Concept Code Sequence	(0040,A168)	SQ		ANAP	AUTO
>>Code Value	(0008,0100)	SH		ALWAYS	AUTO
> >Coding Scheme Designator	(0008,0102)	SH		ALWAYS	AUTO
> >Coding Scheme Version	(0008,0103)	SH		ALWAYS	AUTO
>>Code Meaning	(0008,0104)	LO		ALWAYS	AUTO
Continuity of Content	(0040,A050)	CS		ANAP	AUTO
Content Template Sequence	(0040,A504)	SQ		ANAP	AUTO
>Mapping Resource	(0008,0105)	CS		ALWAYS	AUTO
>Template Identifier	(0040,DB00)	CS		ALWAYS	AUTO

Table A.27: Document Content Macro



Attribute Name	Tag	VR	Value	Presence of Value	Source
Observation Date- Time	(0040,A032)	DT		ANAP	AUTO
Content Sequence	(0040,A730)	SQ		ANAP	AUTO
>Relationship Type	(0040,A010)	CS		ANAP	AUTO
>Include Table A.28		•			
>Include Table A.27					

 Table A.28: Document Relationship Macro



### A.1.6 Extra Modules

These attributes extend the standard US Image and US Multiframe Image IODs

Attribute Name	Tag	VR	Value	Presence of Value	Source
Requesting Physician	(0032,1032)	PN	From Modality Worklist	VNAP	MWL
Medical Alerts	(0010,2000)	LO	From Modality Worklist	VNAP	MWL
Allergies	(0010,2110)	LO	From Modality Worklist	VNAP	MWL
Pregnancy Status	(0010,21C0)	CS	From Modality Worklist	VNAP	MWL
Presentation Intent Type	(0008,0068)	CS		ALWAYS	AUTO
Last Menstrual Date	(0010,21d0)	DA	From Modality Worklist	VNAP	MWL
Requesting Service	(0032,1033)	LO	From Modality Worklist	VNAP	MWL
Special Needs	(0038,0050)	LO	From Modality Worklist	VNAP	MWL
Patient State	(0038,0500)	LO	From Modality Worklist	VNAP	MWL
Performed Location	(0040,0243)	SH	From Configuration	ALWAYS	AUTO
Acquisition Context Description	(0040,0556)	ST		ALWAYS	AUTO
Names Of Intended Recipients Of Results	(0040,1010)	PN	From Modality Worklist	VNAP	MWL
Reason For The Imaging Service Request	(0040,2001)	LO	From Modality Worklist	VNAP	MWL
Imaging Service Request Comments	(0040,2400)	LT	From Modality Worklist	VNAP	MWL
Confidentiality Constraint On Patient Data Description	(0040,3001)	LO	From Modality Worklist	VNAP	MWL
Placer Order num- ber/imaging service request	(0040,2016)	LO	From Modality Worklist	VNAP	MWL

 Table A.29: Extra Module of created SOP Instances

These attributes extend the standard Encapsulated PDF IOD.



Attribute Name	Tag	VR	Value	Presence of Value	Source
Requesting Physician	(0032,1032)	PN	From Modality Worklist	VNAP	MWL
Medical Alerts	(0010,2000)	LO	From Modality Worklist	VNAP	MWL
Allergies	(0010,2110)	LO	From Modality Worklist	VNAP	MWL
Pregnancy Status	(0010,21C0)	CS	From Modality Worklist	VNAP	MWL
Presentation Intent Type	(0008,0068)	CS		ALWAYS	AUTO
Last Menstrual Date	(0010,21d0)	DA	From Modality Worklist	VNAP	MWL
Requesting Service	(0032,1033)	LO	From Modality Worklist	VNAP	MWL
Special Needs	(0038,0050)	LO	From Modality Worklist	VNAP	MWL
Patient State	(0038,0500)	LO	From Modality Worklist	VNAP	MWL
Performed Location	(0040,0243)	SH	From Configuration	ALWAYS	AUTO
Acquisition Context Description	(0040,0556)	ST		ALWAYS	AUTO
Names Of Intended Recipients Of Results	(0040,1010)	PN	From Modality Worklist	VNAP	MWL
Reason For The Imaging Service Request	(0040,2001)	LO	From Modality Worklist	VNAP	MWL
Imaging Service Request Comments	(0040,2400)	LT	From Modality Worklist	VNAP	MWL
Confidentiality Constraint On Patient Data Description	(0040,3001)	LT	From Modality Worklist	VNAP	MWL
Placer Order num- ber/imaging service request	(0040,2016)	LO	From Modality Worklist	VNAP	MWL
Series Date	(0008,0021)	DA	From Configuration	ALWAYS	AUTO
Acquisition Date	(0008,0022)	DA	From Configuration	ALWAYS	AUTO
Series Time	(0008,0031)	TM	From Configuration	ALWAYS	AUTO
Acquisition Time	(0008,0032)	TM	From Configuration	ALWAYS	AUTO
Performing Physician's Name	(0008,1050)	PN	User input	VNAP	AUTO
Operators' Name	(0008,1070)	PN	User input	VNAP	AUTO

 Table A.30: Extra Module of created SOP Instances for Encapsulated PDF IOD



#### A.2 Used Fields in received IOD

No SOP Class specific fields are required.

The local database, remote query and directory browsers make use of the conventional identification attributes to distinguish patients, studies, series and instances. In particular, if two patients have the same value for Patient ID, they will be treated as the same in the browser and the local database. The usage of attributes received by Modality Worklist is described in section 3.2.2.3.1.3.

### A.3 Attribute Mapping

### **A.3.1** Worklist-Instances-MPPS IOD mapping

The relationships between attributes received via Modality Worklist, stored in acquired images and communicated via MPPS are summarized in Table A.31. The format and conventions used are the same as the corresponding table in DICOM Part 4, Annex M.6 [DICOM].

Modality Worklist	Image IOD	MPPS IOD		
Patient Name	Patient Name	Patient Name		
Patient ID	Patient ID	Patient ID		
Issuer Of Patient ID	Issuer Of Patient ID	Issuer Of Patient ID		
Other Patient IDs	Other Patient IDs	Other Patient IDs		
Patient's Birth Date	Patient's Birth Date	Patient's Birth Date		
Patient's Sex	Patient's Sex	Patient's Sex		
Referenced Patient Sequence		Referenced Patient Sequence		
Admission ID	Admission ID	Admission ID		
Patient's Weight	Patient's Weight			
Referring Physician's Name	Referring Physician's Name			
		Scheduled Step Attributes Se-		
		quence		
Study Instance UID	Study Instance UID	>Study Instance UID		
Referenced Study Sequence	Referenced Study Sequence	>Referenced Study Sequence		
Accession Number	Accession Number	>Accession Number		
Placer Order Number / Imag-	_	> Placer Order Number /		
ing Service Request		Imaging Service Request		
	Request Attributes Sequence			
Requested Procedure ID	>Requested Procedure ID	>Requested Procedure ID		
Requested Procedure De-	Requested Procedure De-	>Requested Procedure De-		
scription	scription	scription		



Scheduled Procedure Step ID	>Scheduled Procedure Step ID	>Scheduled Procedure Step ID		
Scheduled Procedure Step	>Scheduled Procedure Step	>Scheduled Procedure Step		
Description	Description	Description		
Scheduled Protocol Code Se-	>Scheduled Protocol Code	>Scheduled Protocol Code		
quence	Sequence	Sequence		
	Performed Protocol Code Se-	Performed Protocol Code Se-		
	quence	quence		
	Study ID	Study ID		
	Performed Procedure Step ID	Performed Procedure Step ID		
	Study Date	Performed Procedure Step		
	Study Date	Start Date		
	Study Time	Performed Procedure Step		
	Study Time	Start Time		
	Study Description	Performed Procedure Step		
	1	Description		
	Study ID	Study ID		
Comments on the Scheduled	Comments on the Performed	Comments on the Performed		
Procedure Step	Procedure Step	Procedure Step		
		Performed Series Sequence		
Scheduled Performing Physi-	Performing Physician's	>Performing Physician's		
cian's Name	Name	Name		
Requested Procedure Code		Procedure Code Sequence,		
Sequence Sequence	Procedure Code Sequence	Requested Procedure Code		
sequence		Sequence		
	Referenced Study Compo-			
	nent Sequence			
	>Referenced SOP Class UID	SOP Class UID		
	>Referenced SOP Instance	SOP Instance UID		
	UID			
	Protocol Name	Protocol Name		

**Table A.31:** Attribute Mapping between Modality Worklist, Images and MPPS

### A.3.2 Worklist attribute mapping in Aixplorer's user interface

The relationships between attributes received via Modality Worklist, fields displayed in Worklist and Patient Data window are summarized in Table A.32.

Module Name	Тоя	VD	X/N/I	DDE	Workligt
Attribute Name	Tag	VK	V IVI	PDE	WOLKIIST



Specific Character Set	SOP Common					
Scheduled Procedure Step   Scheduled Procedure Step Sequence   Scheduled Procedure Step Start Time   Scheduled Procedure Step Start Time   O0040,0001   Max   1 step Start Time   Scheduled Procedure Step Start Time   O0040,0000   TM   1 step Start Time   Scheduled Procedure Step End Date   Scheduled Procedure Step End Date   O0040,0000   TM   1 step Start Time   Scheduled Procedure Step End Date   O0040,0000   TM   1 step End Time   O0040,0000   TM   1 step Description   Scheduled Procedure Step Description   O0040,0000   St   1 step End Time   O0040,0000   TM   1 step Description   Scheduled Procedure Step Description   O0040,0000   St   1 step End Time   Scheduled Procedure Step End Time   O0040,0000   St   1 step End Time   Scheduled Procedure Step End Time   O0040,0000   St   1 step End Time   Scheduled Procedure Step End Time   O0040,0000   St   1 step End Time   Scheduled Procedure   Sequence   O0040,0000   St   1 step End Time   Scheduled Procedure   Sequence   O0040,0000   St   1 step End Time   Scheduled Procedure   Sequence   O0040,0000   St   1 step End Time   Scheduled Procedure   Sequence   O0040,0000   St   1 step End Time   Scheduled Procedure   O0040,0000   St   1 step End Time   Sequence   O0040,0000   St   1 step End Time   Scheduled Procedure   Sequence   O0040,0000   St   1 step End Time   Scheduled Procedure   Sequence   Scheduled Procedure   O0040,0000   St   1 step End Time   Scheduled Procedure   Scheduled Procedure   O0040,0000   St   1 ste		(0008 0005)	CS	1_n		
Scheduled Procedure Step Sequence		(0000,0003)	CB	1 11		
S Scheduled Station AET         O0040,00010         AE         1-n         Station AET         Date           > Scheduled Procedure Step Start Time         (0040,0002)         AA         1         Step Start Date         Date           > Scheduled Procedure Step End Time         (0040,0003)         TM         1         Step Start Time         Date           > Scheduled Procedure Step End Time         (0040,0004)         AB         1         Step End Date           > Scheduled Procedure Step End Time         (0040,0004)         COMM,0005         TM         1         Step End Time           > Scheduled Procedure Step Description         (0040,0007)         LO         1         Step Description         Scheduled Procedure Step Description           > Scheduled Procedure Step Location         (0040,0001)         SH         1         Location         Scheduled Procedure Step End Station Name           > Scheduled Procedure Step End Station Step ID         (0040,0008)         SQ         1         Location         Scheduled Procedure Step End Station Step ID         Step Status S		(0040.0100)	SO	1	Scheduled procedure	
Scheduled Procedure Step Start Date   Scheduled Procedure Step Start Time   Scheduled Procedure Step Start Time   Scheduled Procedure Step End Time   (0040,0003)   DA   1   Step Start Time   Scheduled Procedure Step End Time   (0040,0003)   DA   1   Step Start Time   Step End Date   Scheduled Procedure Step End Time   (0040,0003)   DA   1   Step Start Time   Step End Date   Scheduled Procedure Step End Time   (0040,0003)   DA   1   Step Start Time   Step End Date   Scheduled Procedure Step End Time   (0040,0005)   DA   1   Step End Time   Step End Time   Scheduled Starton Name   Scheduled Procedure Step Docartion   (0040,0007)   SH   1-n   Step Description   Scheduled Procedure Step ID   (0040,0007)   SH   1-n   Step Description   Scheduled Procedure Step ID   (0040,0004)   SH   1-n   Scheduled Protecol   Scheduled Procedure Step ID   (0040,0009)   SH   1   Scheduled Procedure Step ID   (0040,0009)   SH   1   Step ID   (0040,0009)   SH   1   Scheduled Procedure   Step ID   (0040,0009)   SH   1   Step ID   (0040,0009)   ST   1   Step ID   (0040,0009)   ST   1   Step ID   Scheduled Procedure   Step ID   (0040,0009)   SH   1   Step ID   Step ID   Step ID   (0040,0009)   SH   1   Step ID   Step	Scheduled Procedure Step Sequence	(0040,0100)	SQ	1	_	
Scheduled Procedure Step Start Time   Scheduled Procedure Step End Date   O0040,0003   TM   1   Step Start Time   Scheduled Procedure Step End Date   O0040,0004   TM   1   Step End Time   O0040,0004   TM   1   Step End Time   O0040,0005   TM   1   Step End Date   Scheduled Procedure Step End Time   O0040,0005   TM   1   Step End Time   O0040,0005   PN   1   Step Description   Scheduled Procedure Step Description   O0040,0007   LO   1   Step Description   Scheduled Procedure Step Description   O0040,0001   SH   1-n   Station Name   Scheduled Procedure Step Location   O0040,0001   SH   1   Location   Scheduled Station Name   Scheduled Procedure Step ID   O0040,0009   SH   1   Step Description   Scheduled Procedure Step ID   O0040,0009   SH   1   Step ID   Step ID   Step ID   Scheduled Procedure Step ID   O0040,0009   SH   1   Step ID   Step ID   Step ID   Scheduled Procedure Step ID   O0040,0009   SH   1   Step Istar   Scheduled Procedure Step ID   O0040,0009   SH   1   Step Istar   Scheduled Procedure Step ID   O0040,0009   SH   1   Step Istar   Step Istar   Scheduled Procedure Step ID   O0040,0000   SH   1   Step Istar	S Cahadulad Station AET	(0040,0001)	A E	1		
Scheduled Procedure Step End Date   Oo40,0003   TM   1   Step Start Time   Scheduled Procedure Step End Date   O040,0005   TM   1   Step End Date   Scheduled Procedure Step End Time   O0040,0005   TM   1   Step End Time   O040,0005   TM   1   Step End Time   O040,0005   TM   1   Step End Time   O040,0007   TM   1   Step End Time   Scheduled Procedure Step Description   O040,0007   Do						Data
Scheduled Procedure Step End Tane   C0040,0005   TM   Step End Tane   C0040,0005   TM   Step End Tane   C0040,0005   TM   Step End Tane   C0040,0006   PN   Scheduled Procedure Step Description   C0040,0007   LO   1   Step End Tane   C0040,0007   LO   1   Step End Tane   C0040,0007   LO   1   Step End Tane   C0040,0007   LO   1   Step Description   Scheduled Procedure Step Description   C0040,0007   LO   1   Step Description   Scheduled Station Name   Scheduled Station Name   Scheduled Station Name   Scheduled Protecol Code Sequence   C0040,0008   SQ   1   Scheduled Protecol Code Sequence   Pre-Medication   Scheduled Procedure Step ID   C0040,0009   SH   1   Step ID   Scheduled Procedure Step ID   C0040,0009   SH   1   Step ID   Scheduled Procedure Step ID   C0040,0009   SH   1   Step ID   Scheduled Procedure Step ID   C0040,0009   SH   1   Step ID   Scheduled Procedure Step ID   C0040,0009   SH   1   Step ID   Scheduled Procedure Step ID   C0040,0009   SH   1   Step ID   Scheduled Procedure Step ID   C0040,0009   SH   1   Step ID   Scheduled Procedure ID   Scheduled Procedure ID   C0040,0009   SH   1   Step ID			I			l .
Scheduled Procedure Step End Time						Date
Nodality						
Scheduled Procedure Step Description	1				Step End Time	
> Scheduled Procedure Step Description         (0040,0007)         LO         1         Station Name         Scheduled Station Name         Station Name         Scheduled Station Name         Scheduled Procedure Step Location         (0040,0001)         SH         1 n         Location         Scheduled Procedure Step Docation         (0040,0001)         SH         1         Location         Scheduled Protocol Code Sequence         (0040,0001)         SQ         1         Scheduled Protocol Code Sequence         Code Sequence         Scheduled Procedure Step ID         (0040,0000)         SH         1         Step ID         Contrast Agent         (SS2,1070)         LO         1         Step ID         Contrast Agent         (SS2,1070)         LO         1         Contrast Agent         Scheduled Procedure Step Status         Comments on the Scheduled Procedure Step Status         Comments         Exam			I			
Scheduled Station Name						Performing Physician
Scheduled Procedure Step Location	> Scheduled Procedure Step Description	(0040,0007)	LO	1	Step Description	
> Scheduled Procedure Step Location         (0040,0001)         SH         1         Location         Scheduled Station Location           > Scheduled Protocol Code Sequence         (0040,0008)         SQ         1         Scheduled Protocol Code Sequence           > Pre-Mediciation         (0040,0009)         SH         1         Step ID           > Scheduled Procedure Step ID         (0040,0009)         SH         1         Step ID           > Scheduled Procedure Step Status         (0040,0009)         COntrast Agent         Step ID           > Scheduled Procedure Step Status         (0040,0009)         COmments on the Scheduled Procedure Step Step Status         (0040,0009)         LT         I         Comments on the Scheduled Procedure Step Step Step Status         (0040,0009)         LT         I         Comments on the Scheduled Procedure Step Step Status         (0040,0009)         LT         I         Comments on the Scheduled Procedure Step Status	> Scheduled Station Name	(0040,0010)	SH	1-n	Station Name	Scheduled Station
Scheduled Protocol Code Sequence						Name
Scheduled Protocol Code Sequence	> Scheduled Procedure Step Location	(0040,0011)	SH	1	Location	Scheduled Station Lo-
Septendication						cation
September   Sep	> Scheduled Protocol Code Sequence	(0040,0008)	SQ	1	Scheduled Protocol	
SPRe-Medication   (0040,0012)   LO   1   Pre-Medication   Step ID   (0040,0009)   SH   1   Step ID   Contrast Agent   (0032,1070)   LO   1   Contrast Agent   Step ID   Contrast Agent   (0040,0009)   SH   1   Step ID   Contrast Agent   Step ID   Contrast Agent   Step IS ID   Contrast Agent   Contrast Agent   Step IS IS ID   Contrast Agent   Contrast Agent   Step IS	1		`		Code Sequence	
Scheduled Procedure Step ID	> Pre-Medication	(0040.0012)	LO	1		
Nequested Contrast Agent   (0032,1070)   LO			I			
Scheduled Procedure Step status						
Sequested Procedure   Content   Co					_	
Requested Procedure   Requested Procedure   Requested Procedure Description   (0032,1060)   LO   1   Procedure Description   (0032,1060)   LO   1   Procedure Description   (0020,000D)   UI   1   Requested Procedure Study Instance UID   (0020,000D)   UI   1   Study Instance UID   Referenced Study Sequence   (0008,1110)   SQ   1   Referenced Study Sequence   (0008,1150)   UI   1   SOP Class UID   SOP Instance UID   SOP Instance UID   (0008,1155)   UI   1   SOP Class UID   SOP Instance UID   (0008,1155)   UI   1   SOP Class UID   SOP Instance UID   (0008,1155)   UI   1   SOP Class UID   (0008,0009)   UI   UI   UI   UI   UI   UI   UI   U	1				_	
Requested Procedure ID		(0040,0400)	LI	1	Comments	
Requested Procedure Description   (0032,1060)   LO		(0040 1001)	CII	1	D d. d ID	
Reason for the Requested Procedure   (0040,1002)   LO   1   Reason for Procedure   Study Instance UID   (0020,000D)   UI   1   Study Instance UID   Referenced Study Sequence   (0008,1110)   SQ   1   Referenced Study Sequence   Names of Procedure   Names of Intended recipients of results   (0040,1004)   LO   1   SOP Class UID   Requested Procedure Code Sequence   (0032,1064)   SQ   1   Requested Procedure Code Sequence   (0040,1004)   LO   1   Requested Procedure Code Sequence   (0040,1004)   LT   1   LT   1   Requested Procedure Code Sequence   (0040,1004)   LT   1   LT   1   Requested Procedure Code Sequence   (0040,1004)   LT   1   LT   1   Requested Procedure Code Sequence   (0040,1004)   LT   1   Requesting Service Request   (0040,1004)   LT   1   Requesting Prysician   (0040,1004)   LT   1   Requesting MD   Referring Physician's Name   (0008,0090)   PN   1   Requesting MD   Requesting Service Request (RET)   (0040,2001)   LO   1   Reason   (0040,2001)   LO   1   Reason   (0040,2001)   LO   1   Reason   (0040,2001)   LO   1   Reason   (0040,2001)   LO   1   Referenced Procedure Code Sequence   (0040,2001)   LO   1   Referenced Procedure Code Sequence   (0040,2001)   LO   1   Reason   (0040						
Reason for the Requested Procedure   (0040,1002)   LO   1   Reason for Procedure   Study Instance UID   (0020,000D)   UI   1   Study Instance UID   Referenced Study Sequence   (0008,1115)   UI   1   SOP Class UID   SOP Class UID   SOP Class UID   SOP Class UID   SOP Instance UID   (0008,1155)   UI   1   SOP Class UID   SOP Instance UID   (0040,1003)   SH   1   Requested Procedure Priority   (0040,1003)   SH   1   Requested Procedure Priority   (0040,1003)   SH   1   Requested Procedure Code Sequence   (0032,1064)   SQ   1   Requested Procedure   Recipients   (0040,1004)   LO   1   Requested Procedure Code Sequence   (0040,1004)   LT   1   Comments   (0040,1004)   LT   1   Comments   (0040,1004)   LT   1   Comments   (0040,1004)   LT   1   Comments   (0040,1004)   LT   1   Requested Procedure   (0040,1004)   LT   1   Requested Procedure   (0040,1004)   LT   1   Requesting MD   (008,0050)   Requesting Physician   (0032,1032)   PN   1   Requesting MD   Requesting Service Request (RET)   (0040,2001)   LO   1   Requesting Service   (0032,1033)   LO   1   Requesting Service   (0040,2004)   LT   1   Comments   (0040,2004)   LT   1   Comments   (0040,2004)   LT   1   (0040,2004)   L	Requested Procedure Description	(0032,1060)	LO	I	_	Exam
Study Instance UID   (0020,000D)   UI   1   Study Instance UID   Referenced Study Sequence						
Referenced Study Sequence						
Names of intended recipients of results   Requested Procedure Code Sequence						
Names of intended recipients of results   (0040,1010)   PN   1-n   Requested Procedure Code Sequence   (0040,1004)   LO   1   Requested Procedure Code Sequence   (0040,1004)   LO   1   Requested Procedure Code Sequence   (0040,1010)   PN   1-n   Recipients   (0040,1010)   LT   1   Comments   (0040,1010)   LT   (0	Referenced Study Sequence	(0008,1110)	SQ	1	Referenced Study Se-	
Names of intended recipients of results   (0040,1003)   SH   1   (0040,1003)   SH   1   (0040,1004)   LO   1   (0040,1010)   PN   1-n   (0040,1010)   PN   1-n   (0040,1010)   LT   1   Loation   LT   1   (0040,1010)   LT   (0040,1010)   LT   1   (0040,1010)   LT   (0040,1					quence	
Requested Procedure Priority	> Referenced SOP Class UID	(0008,1150)	UI	1	SOP Class UID	
Patient Transport Arrangements   (0040,1004)   LO	> Referenced SOP Instance UID	(0008,1155)	UI	1	SOP Instance UID	
Requested Procedure Code Sequence	Requested Procedure Priority	(0040,1003)	SH	1		
Requested Procedure Code Sequence	Patient Transport Arrangements	(0040, 1004)	LO	1		
Names of intended recipients of results   (0040,1010)   PN   1-n   Requested Procedure Comments   (0040,1400)   LT   1   Comments			SQ	1	Requested Procedure	
Names of intended recipients of results   Requested Procedure Comments   Requested Procedure Comments   Requested Procedure Comments   Requested Procedure Comments	1		`			
Requested Procedure Comments   (0040,1400)   LT   1   Comments	Names of intended recipients of results	(0040.1010)	PN	1-n		
Imaging Service Request					1 1	
Accession Number		(0010,1100)	DI.		Comments	
Requesting Physician (0032,1032) PN 1 Requesting MD Referring Physician's Name (0008,0090) PN 1 Referring MD Requesting Service (0032,1033) LO 1 Requesting Service Reason for the Imaging Service Request (RET) (0040,2001) LO 1 Reason Comments (0040,2400) LT 1 Comments Placer Order number/imaging service request (0040,2016) LO 1 Visit Identification Admission ID (0038,0010) LO 1 Admission ID Visit Status Current Patient Location (0038,0300) LO 1 Patient Location Visit Relationship Referenced Patient Sequence Sequence Sequence Sequence Sequence Sequence Sequence Sop Class UID Sequence Sop Class UID (0008,1150) UI 1 SOP Instance UID Patient Identification Patient Identification Patient Name (0010,0010) PN 1 Last Name, First Name Name, MI		(0008 0050)	SH	1	Accession #	Accession Number
Referring Physician's Name Requesting Service Reason for the Imaging Service Request (RET) Imaging service request comments Placer Order number/imaging service request  Visit Identification Admission ID  Visit Status Current Patient Location  Visit Relationship Referenced Patient Sequence  > Referenced SOP Class UID > Referenced SOP Instance UID  Patient Identification Patient Name  (0010,0010)  PN 1 Last Name, First Name  Referring MD Referring MD Referring MD Requesting Service (0040,2103) LO 1 Reason Comments  1 Admission ID  Referring MD Requesting Service Requesting Service 1 Referring MD Requesting Service 1 Reason Comments  1 Admission ID  Referenced 1 Referring MD Requesting Service 1 Referenced 1 Referenced 1 Referenced 1 Patient Location  1 Referring MD Requesting Service 1 Reason Comments  1 Referring MD Reason Comments 1 Referenced 1 Reason Comments 1 Referring MD Reason Comments 1 Reference Patient Jeurity Comments 1 Reason						Accession Number
Requesting Service Reason for the Imaging Service Request (RET) Imaging service request comments Placer Order number/imaging service request  Visit Identification Admission ID  Visit Status Current Patient Location  Visit Relationship Referenced Patient Sequence  > Referenced SOP Class UID > Referenced SOP Instance UID  Patient Identification Patient Name  (0010,0010)  Patient Name  (0010,0010)  Patient Name  (0032,1033) LO 1 Requesting Service Reason comments  1 Reason Comments  Patient Location  1 Requesting Service Reason Comments  1 Re						
Reason for the Imaging Service Request (RET) Imaging service request comments Placer Order number/imaging service request  Visit Identification Admission ID  Visit Status Current Patient Location  Visit Relationship Referenced Patient Sequence  > Referenced SOP Class UID > Referenced SOP Instance UID  Patient Identification Patient Name  (0010,0010)  Patient Name  (0010,0010)  LO 1 Reason comments  1 Referenced 1 Reason comments  1 Referenced 1 Reason comments  1 R			I			
Imaging service request comments Placer Order number/imaging service request  Visit Identification Admission ID  Visit Status Current Patient Location  Visit Relationship Referenced Patient Sequence  > Referenced SOP Class UID > Referenced SOP Instance UID  Patient Identification Patient Name  (0010,0010)  LO 1 Admission ID  Admission ID  Patient Location  1 Referenced Patient Sequence  (0008,1120)  (0008,1120)  VII 1 1 2 2 3 3 3 3 4 3 4 4 4 4 5 5 7 8 7 8 8 7 8 8 8 8 8 8 8 8 8 8 8 8						
Placer Order number/imaging service request   (0040,2016)   LO						
Visit Identification					comments	
Admission ID		(0040,2016)	LO	1		
Visit Status Current Patient Location  Visit Relationship Referenced Patient Sequence  > Referenced SOP Class UID > Referenced SOP Instance UID  Patient Identification Patient Name  (0010,0010)  Patient Status  (0038,0300)  LO 1 Patient Location  Referenced Patient Sequence SoP Class UID (0008,1120)  UI 1 SOP Class UID SOP Instance UID  Patient Name (0010,0010)  PN 1 Last Name, First Name Name, MI						
Current Patient Location         (0038,0300)         LO         1         Patient Location           Visit Relationship Referenced Patient Sequence         (0008,1120)         SQ         1         Referenced Patient Sequence           > Referenced SOP Class UID > Referenced SOP Instance UID         (0008,1150)         UI         1         SOP Class UID SOP Instance UID           Patient Identification Patient Name         (0010,0010)         PN         1         Last Name, First Name Name, MI         Name	Admission ID	(0038,0010)	LO	1	Admission ID	
Visit Relationship Referenced Patient Sequence  > Referenced SOP Class UID > Referenced SOP Instance UID  Patient Identification Patient Name  (0010,0010)  Patient Name    Value of the patient Sequence   Comparison of the patient o						
Referenced Patient Sequence   (0008,1120)   SQ   1   Referenced Patient   Sequence	Current Patient Location	(0038,0300)	LO	1	Patient Location	
Referenced Patient Sequence   (0008,1120)   SQ   1   Referenced Patient   Sequence	Visit Relationship					
Sequence   SOP Class UID   (0008,1150)   UI   1   SOP Class UID   SOP Instance UID   SOP Instance UID   Patient Identification   Patient Name   (0010,0010)   PN   1   Last Name, First Name   Name, MI   Name   Name, MI   Name	Referenced Patient Sequence	(0008,1120)	SO	1	Referenced Patient	
> Referenced SOP Class UID         (0008,1150)         UI         1         SOP Class UID           > Referenced SOP Instance UID         (0008,1155)         UI         1         SOP Instance UID           Patient Identification         Patient Name         (0010,0010)         PN         1         Last Name, First Name         Name, MI	1	, , , ,	\			
> Referenced SOP Instance UID (0008,1155) UI 1 SOP Instance UID  Patient Identification Patient Name (0010,0010) PN 1 Last Name, First Name Name, MI	> Referenced SOP Class UID	(0008 1150)	ĮΠ	1		
Patient Identification Patient Name (0010,0010) PN 1 Last Name, First Name Name, MI						
Patient Name (0010,0010) PN 1 Last Name, First Name Name, MI		(0000,1133)	O1	1	501 Instance OID	
Name, MI		(0010 0010)	DAT	1	Last North Et	Nama
	rauent Name	(0010,0010)	PN	1		name
Patient ID   (0010,0020)   LO   1   Patient ID   Patient ID	n d and	(0010.0020)				D.C. (ID
	rauent ID	(0010,0020)	LO	1	Patient ID	ratient ID



Issuer of Patient ID	(0010,0021)	LO	1		
Other Patient IDs	(0010,1000)	LO	1-n	Other ID	
Patient Demographic					
Patient's Birth Date	(0010,0030)	DA	1	Date of Birth	
Patient's Birth time	(0010,0032)	TM	1		
Patient's Sex	(0010,0040)	CS	1	Gender	Gender
Patient's Weight	(0010,1030)	DS	1	Weight	
Patient's Size	(0010,1020)	DS	1	Height	
Confidentiality constraint on patient data	(0040,3001)	LO	1		
Patient comments	(0010,4000)	LT	1	Comments	
Ethnic Group	(0010,2160)	SH	1		
Patient Medical					
Patient State	(0038,0500)	LO	1	Patient State	
Pregnancy Status	(0010,21C0)	US	1	Pregnancy Status &	
				Pregnant	
Medical Alerts	(0010,2000)	LO	1-n	Medical Alerts	
Allergies	(0010,2110)	LO	1-n	Allergies	
Special Needs	(0038,0050)	LO	1	Special Needs	
Additional patient History	(0010,21B0)	LT	1		
Last Menstrual Date	(0010,21D0)	DA	1	Last Menstrual Date&	
				LMP& LMP	

Table A.32: Attribute Mapping between Modality Worklist, Worklist and Patient Data windows

### A.4 Coerced/Modified Fields

The Modality Worklist AE will truncate attribute values received in the response to a Modality Worklist Query if the value length is longer than the maximum length permitted by the attribute's VR.

When the "Image De-Identification" option is enabled the attributes described in Table A.33 will be altered.



Attribute Name	Tag	De-Identification Method
Instance Creator UID	(0008,0014)	Not Present
SOP Instance UID	(0008,0018)	De-Identified value
Accession Number	(0008,0050)	De-Identified value
Institution Name	(0008,0080)	Not Present
Institution Address	(0008,0081)	Not Present
Referring Physician's Name	(0008,0090)	Not Present
Referring Physician's Address	(0008,0092)	Not Present
Station Name	(0008,1010)	Not Present
Study Description	(0008,1030)	Not Present
Series Description	(0008,103E)	Not Present
Performing Physicians' Name	(0008,1050)	Not Present
Operators' Name	(0008,1070)	Not Present
Referenced SOP Instance UID	(0008,1155)	Not Present
Patient's Name	(0010,0010)	Not Present
Patient ID	(0010,0020)	De-Identified value
Patient's Birth Date	(0010,0030)	Empty Value
Patient's Birth Time	(0010,0032)	Empty Value
Patient's Sex	(0010,0040)	Empty Value
Other Patient Ids	(0010,1000)	Empty Value
Patient's Age	(0010,1010)	Empty Value
Patient's Size	(0010,1020)	Not Present
Patient's Weight	(0010,1030)	Not Present
Ethnic Group	(0010,2160)	Not Present
Additional Patient's History	(0010,21B0)	Not Present
Patient Comments	(0010,4000)	Empty Value
Device Serial Number	(0018,1000)	Empty Value
Protocol Name	(0018,1030)	Empty Value
Study Instance UID	(0020,000D)	De-Identified value
Series Instance UID	(0020,000E)	De-Identified value
Study ID	(0020,0010)	Empty Value
Request Attributes Sequence	(0040,0275)	zero length
Issuer Of PatientID	(0010,0021)	Empty Value
Medical Alerts	(0010,2000)	Empty Value
Allergies	(0010,2110)	Empty Value
SpecialNeeds	(0038,0050)	Empty Value
PatientState	(0038,0500)	Empty Value
Performed Procedure Step Start Date	(0040,0244)	Empty Value
Performed Procedure Step Start Time	(0040,0245)	Empty Value
Performed Procedure Step Description	(0040,0254)	Empty Value
Placer Order number/imaging service request	(0040,2016)	Not Present

 Table A.33: De-Identified attributes





# **Data Dictionary of Private Attributes**

If appropriate options are set the Aixplorer may include private attributes in the US Image IODs. The Private Attributes added to created SOP Instances are listed in the Table B.1. Aixplorer reserves blocks of private attributes in groups 2FF1 and 8FF1. Further details on usage of these private attributes are contained in Section A.



Name	Description	Tag	VR	VM	Value
Contrast Quantification Private Creator	Private creator data ele- ment	(2FF1, 0060)	LO	1	SSI Contrast Quantifica-
Contrast Quantification Version	Private Creator Data Ver-	(2FF1, 6001)	LO	1	1.0
Contrast Quantification version	sion	(2111,0001)	LO	1	1.0
Region Location Min X2	Location of the Contrast	ion of the Contrast (2FF1, 6018) IS 1			
	image (pixel coordinates)				
Region Location Min Y2	Location of the Contrast	(2FF1, 601A)	IS	1	
	image (pixel coordinates)				
Region Location Min X3	Location of the Contrast	(2FF1, 601C)	IS	1	
	image (pixel coordinates)				
Region Location Min Y3	Location of the Contrast	(2FF1, 601E)	IS	1	
	image (pixel coordinates)				
Region Location Min X4	Location of the Contrast	(2FF1, 6019)	IS	1	
	image (pixel coordinates)				
Region Location Min Y4	Location of the Contrast	(2FF1, 601B)	IS	1	
	image (pixel coordinates)	(2000)	10		
Region Location Min X5	Location of the B-Mode	(2FF1, 601D)	IS	1	
D : 1 15 375	image (pixel coordinates)	(2EE1 (01E)	10		
Region Location Min Y5	Location of the B-Mode	(2FF1, 601F)	IS	1	
Las Camanasian Mathad	image (pixel coordinates)	(2FF1, 6031)	IS	1	
Log-Compression Method			15	1	
Anti-Log Law Vector / Coefficient Table	compression Inverse log-compression	(2FF1, 6032)	FL	256	
Anti-Log Law Vector / Coefficient Table	law for data linearization	(211, 0032)	LL	230	
TGC Contrast Gain Vector	Unit: dB	(2FF1, 6032)	DS	256	
Palette Name	Cint. UD	(2FF1, 6035)	LO	1	
Contrast Red Palette Data	Contrast palette RGB val-	(2FF1, 6036)	IS	256	
Contrast Red Latette Data	ues	(2111,0030)	15	230	
Contrast Green Palette Data	Contrast palette RGB val-	(2FF1, 6037)	IS	256	
Community Croom I whether Dunin	ues	(2111, 0007)	15	200	
Contrast Blue Palette Data	Contrast palette RGB val-	(2FF1, 6038)	IS	256	
	ues	, , , , , , ,			
Transducer name		(2FF1, 6040)	40) LO 1		
SSI O Private Creator	Private creator data ele-	(8FF1, 0013)	LO	1	SSI Rich Quantification
	ment for header				Group
SSI Q Blob	Binary data	(8FF1, 1301)	OB	1	1
SSI Image enhancement Private Creator	Private creator data ele-	(8FF1, 0013)	LO	1	SSI Image enhancement
	ment for header	(0111,0015)	~~	-	Group
Gamma Value	Gamma Value (8FF1, 1401) DS 1		1		
SSI Image enhancement Group Version	Private Creator Data Ver-	(8FF1,1410)	LO	1	2.0
	sion	` ' ' '			
RGB LUT	RGB LUT	(8FF1,1420)	IS	256	LUT values
LUT Description	LUT Description	(8FF1,1424)	LO	1	
LUT Description					LU1 values

 Table B.1: Data Dictionary of Private Attributes



### **Coded Terminology and Templates**

#### **C.1** Context Groups

The Workflow AE is capable of supporting arbitrary coding schemes for Procedure and Protocol Codes. The contents of Requested Procedure Code Sequence (0032,1064) and Scheduled Protocol Code Sequence (0040,0008) supplied in Worklist Items will be mapped to Image IOD and MPPS attributes as described in Table A.32.

As shown in Table C.1, the contents of Performed Procedure Step Discontinuation Reason Code Sequence (0040,0281) for a discontinued MPPS will be filled with a code selected by the user from a fixed list corresponding to Context Group 9300. Besides, since Aixplorer has the abilty to export structured report, a subset of the context groups described in TID 5000 OB-GYN ultrasound procedure report may also be used.

#### **C.2** Template Specifications

Aixplorer supports the root Templates described in Table C.2.

#### **C.3** Private Code definitions

The private codes used by axplorer are described in Table C.3.

Code	Coding Scheme	Code	Code Meaning
Value	Designator	Version	
SSI-666-2	SMS	20030130	AC by GA, CFEF 2000
SSI-666-3	SMS	20030130	BPD by GA, CFEF 2000
SSI-666-34	SMS	20030130	BPD by GA, Jeanty 1984
SSI-666-37	SMS	20030130	CRL by GA, Hansmann 1986
SSI-666-32	SMS	20030130	CRL by GA, Jeanty 1984
SSI-666-38	SMS	20030130	EFW by AC, BPD, Merz 1991



SSI-666-5	SMS	20030130	FL by GA, CFEF 2000
SSI-666-35	SMS	20030130	FL by GA, Jeanty 1984
SSI-666-7	SMS	20030130	GA by AC, FEF 2000
SSI-666-20	SMS	20030130	GA by BPD, ASUM 2000
SSI-666-9	SMS	20030130	GA by BPD, CFEF 2000
SSI-666-21	SMS	20030130	GA by FL, ASUM 2000
SSI-666-11	SMS	20030130	GA by FL, FEF 2000
SSI-666-22	SMS	20030130	GA by GS, Daya1991
SSI-666-13	SMS	20030130	GA by HC, CFEF 2000
SSI-666-15	SMS	20030130	GA by TAD, CFEF 2000
SSI-666-17	SMS	20030130	HC by GA, CFEF 2000
SSI-666-30	SMS	20030130	HC by GA, Jeanty 1984
SSI-666-31	SMS	20030130	HL by GA, Jeanty 1984
SSI-666-19	SMS	20030130	TAD by GA, CFEF 2000
SSI-666-36	SMS	20030130	TIB by GA, Jeanty 1984
SSI-666-33	SMS	20030130	ULNA by GA, Jeanty 1984

 Table C.3: OB-Gyn Private code



Context Group	Default Value Set	Configurable	Use
Procedure Discontinuation Reasons	Subset of CID	No	Mapped from popup window "Cancel Exam". Used
	9300 (CID 9302		in Performed Procedure Step Discontinuation Reason
	not included)		Code Sequence (0040,0281). User can select one item
			from the list. Default value is "Doctor cancelled pro-
			cedure".
OB-GYN Dates	CID 12003	No	OB-GYN ultrasound procedure report (Table D.1)
Fetal Biometry Ratios	CID 12004	No	OB-GYN ultrasound procedure report (Table D.2)
Fetal Biometry Measurements	CID 12005	No	OB-GYN ultrasound procedure report (Table D.3)
Fetal Long Bones Biometry Measurements	CID 12006	No	OB-GYN ultrasound procedure report (Table D.4)
Fetal Cranium	CID 12007	No	OB-GYN ultrasound procedure report (Table D.5)
OB-GYN Amniotic Sac	CID 12008	No	OB-GYN ultrasound procedure report (Table D.6)
Early Gestation Biometry Measurements	CID 12009	No	OB-GYN ultrasound procedure report (Table D.7)
Ultrasound Pelvis and Uterus	CID 12011	No	OB-GYN ultrasound procedure report (Table D.8)
OB Equations and Tables	CID 12012	No	OB-GYN ultrasound procedure report (Table D.22)
Gestational Age Equations and Tables	CID 12013	No	OB-GYN ultrasound procedure report (Table D.22)
OB Fetal Body Weight Equations and Tables	CID 12014	No	OB-GYN ultrasound procedure report (Table D.22)
Fetal Growth Equations and Tables	CID 12015	No	OB-GYN ultrasound procedure report (Table D.22)
Estimated Fetal Weight Percentile Equations	CID 12016	No	OB-GYN ultrasound procedure report (Table D.22)
and Tables			
Growth Distribution Rank	CID 12017	No	OB-GYN ultrasound procedure report (Table D.9)
OB-GYN Summary	CID 12018	No	OB-GYN ultrasound procedure report (Table D.10)
OB-GYN Fetus Summary	CID 12019	No	OB-GYN ultrasound procedure report (Table D.11)
Measurement Orientation	CID 12118	No	OB-GYN ultrasound procedure report (Table D.12)
Vascular Ultrasound Property	CID 12119	No	OB-GYN ultrasound procedure report (Table D.13)
Blood Velocity Measurements by Ultra-	CID 12120	No	OB-GYN ultrasound procedure report (Table D.14)
sound			
Vascular Indices and Ratios	CID 12121	No	OB-GYN ultrasound procedure report (Table D.15)
Other Vascular Properties	CID 12122	No	OB-GYN ultrasound procedure report (Table D.16)
Pelvic Vasculature Anatomical Location	CID 12140	No	OB-GYN ultrasound procedure report (Table D.17)
Fetal Vasculature Anatomical Location	CID 12141	No	OB-GYN ultrasound procedure report (Table D.18)
Measurement Type	CID 3627	No	OB-GYN ultrasound procedure report (Table D.19)
Equation or Table	CID 228	No	OB-GYN ultrasound procedure report (Table D.20)
Laterality	CID 244	No	OB-GYN ultrasound procedure report (Table D.21)

 Table C.1: Context Groups

SOP Class	Template ID	Template Name	Use
Comprehensive SR	5000	"OB-GYN Ultrasound Procedure Report" (see annex D)	Create

 Table C.2: Structured Report Root Templates





## **OB-GYN Ultrasound Procedure Report**

OB-GYN Ultrasound Procedure Reports are always created when images are acquired with the following preset:

- GYN;
- Early OB;
- Gen OB.

They are pushed to any DICOM Store in accordance with the "Enable export of SR" option.

### **D.1** OB-Gyn measurements

Label	Code	Coding Scheme	Code	Code Meaning
	Value	Designator	Version	
EDD	11778-8	LN	20030130	EDD
EDD from LMP	11779-6	LN	20030130	EDD from LMP
EDD from AUA	11781-2	LN	20030130	EDD from average ultrasound age
EDD from ovulation	11780-4	LN	20030130	EDD from ovulation date
LMP	11955-2	LN	20030130	LMP
Ovulation date	11976-8	LN	20030130	Ovulation date
DOC	33067-0	LN	20030130	Conception Date

Table D.1: CID 12003 OB-GYN Dates



Label	Code	Coding Scheme	Code	Code Meaning
	Value	Designator	Version	
HC/AC Ratio	11947-9	LN	20030130	HC/AC
FL/AC Ratio	11871-1	LN	20030130	FL/AC
FL/BPD Ratio	11872-9	LN	20030130	FL/BPD
Cephalic Index	11823-2	LN	20030130	Cephalic Index
FL/HC Ratio	11873-7	LN	20030130	FL/HC

 Table D.2: CID 12004 Fetal Biometry Ratios

Label	Code	Coding Scheme	Code	Code Meaning
	Value	Designator	Version	
Abdominal Circumference	11979-2	LN	20030130	Abdominal Circumference
Anterior-Posterior Ab-	11818-2	LN	20030130	Anterior-Posterior Abdominal Di-
dominal Diameter				ameter
Anterior-Posterior Trunk	11819-0	LN	20030130	Anterior-Posterior Trunk Diameter
Diameter				
Biparietal Diameter	11820-8	LN	20030130	Biparietal Diameter
Biparietal Diameter Area	11824-0	LN	20030130	BPD area corrected
Corrected				
Cisterna Magna Length	11860-4	LN	20030130	Cisterna Magna
Femur Length	11963-6	LN	20030130	Femur Length
Foot Length	11965-1	LN	20030130	Foot length
Head Circumference	11984-2	LN	20030130	Head Circumference
Occipital Frontal Diameter	11851-3	LN	20030130	Occipital-Frontal Diameter
Thoracic Circumference	11988-3	LN	20030130	Thoracic Circumference
Thoracic Area	33068-8	LN	20030130	Thoracic Area
Transverse Abdominal Di-	11862-0	LN	20030130	Tranverse Abdominal Diameter
ameter				
Trans Cerebellar Diameter	11863-8	LN	20030130	Trans Cerebellar Diameter
Transverse Thoracic Di-	11864-6	LN	20030130	Transverse Thoracic Diameter
ameter				
Kidney Height	11853-9	LN	20030130	Left Kidney thickness
Kidney length	11834-9	LN	20030130	Left Kidney length
Kidney width	11825-7	LN	20030130	Left Kidney width
Kidney Height	11855-4	LN	20030130	Right Kidney thickness
Kidney length	11836-4	LN	20030130	Right Kidney length
Kidney width	11827-3	LN	20030130	Right Kidney width
APADxTAD	33191-8	LN	20030130	APAD * TAD

Table D.3: CID 12005 Fetal Biometry Measurements

Label	Code	Coding Scheme	Code	Code Meaning
	Value	Designator	Version	
Humerus Length	11966-9	LN	20030130	Humerus length
Radius Length	11967-7	LN	20030130	Radius length
Ulna Length	11969-3	LN	20030130	Ulna length
Tibia Length	11968-5	LN	20030130	Tibia length
Fibula Length	11964-4	LN	20030130	Fibula length
Clavicle Length	11962-8	LN	20030130	Clavicle length
Femur Length	11963-6	LN	20030130	Femur Length

 Table D.4: CID 12006 Fetal Long Bones Biometry Measurements



Label	Code	Coding Scheme	Code	Code Meaning
	Value	Designator	Version	
Lateral Ventrical width	12171-5	LN	20030130	Lateral Ventrical width
Cisterna Magna length	11860-4	LN	20030130	Cisterna Magna length
Nuchal Fold thickness	12146-7	LN	20030130	Nuchal Fold thickness
Inner Orbital Diameter	33070-4	LN	20030130	Inner Orbital Diameter
Outer Orbital Diameter	11629-3	LN	20030130	Outer Orbital Diameter
Trans Cerebellar Diameter	11863-8	LN	20030130	Trans Cerebellar Diameter
Nuchal Translucency	33069-6	LN	20030130	Nuchal Translucency
Anterior Horn Lateral	33197-5	LN	20030130	Anterior Horn Lateral ventricular
Ventricular Width				width
Posterior Horn Lateral	33196-7	LN	20030130	Posterior Horn Lateral ventricular
Ventricular Width				width
Hemisphere Width	12170-7	LN	20030130	Width of Hemisphere

Table D.5: CID 12007 Fetal Cranium

Label	Code	Coding Scheme	Code	Code Meaning
	Value	Designator	Version	
Amniotic Fluid Quadrant	11624-4	LN	20030130	First Quadrant Diameter
1 Diameter				
Amniotic Fluid Quadrant	11626-9	LN	20030130	Second Quadrant Diameter
2 Diameter				
Amniotic Fluid Quadrant	11625-1	LN	20030130	Third Quadrant Diameter
3 Diameter				
Amniotic Fluid Quadrant	11623-6	LN	20030130	Fourth Quadrant Diameter
4 Diameter				

Table D.6: CID 12008 OB-GYN Amniotic Sac

Label	Code	Coding Scheme	Code	Code Meaning
	Value	Designator	Version	
Crown Rump Length	11957-8	LN	20030130	Crown Rump Length
Gestational Sac Diameter	11850-5	LN	20030130	Gestational Sac Diameter
Spine Length	33071-2	LN	20030130	Spine Length
Yolk Sac Diameter	11816-6	LN	20030130	Yolk Sac length
Nuchal Translucency	33069-6	LN	20030130	Nuchal Translucency

 Table D.7: CID 12009 Early Gestation Biometry Measurements

Label	Code	Coding Scheme	Code	Code Meaning
	Value	Designator	Version	
Cervix Length	11961-0	LN	20030130	Cervix Length
Endometrium Thickness	12145-9	LN	20030130	Endometrium Thickness

**Table D.8:** CID 12011 Ultrasound Pelvis and Uterus



Label	Code	Coding Scheme	Code	Code Meaning
	Value	Designator	Version	
Growth Percentile Rank	125012	DCM	20030130	Growth Percentile Rank
Growth Z-score	125013	DCM	20030130	Growth Z-score

 Table D.9: CID 12017 Growth Distribution Rank

Label	Code Value	Coding Scheme Designator	Code Version	Code Meaning
Number of Fetuses by US	11878-6	LN	20030130	Number of Fetuses by US
GA by ovulation date	11886-9	LN	20030130	Gestational Age by ovulation date

**Table D.10:** *CID 12018 OB-GYN Summary* 

Label	Code	Coding Scheme	Code	Code Meaning
	Value	Designator	Version	
GA	18185-9	LN	20030130	Gestational Age
Average Ultrasound Age	11888-5	LN	20030130	Composite Ultrasound Age
GA by LMP	11885-1	LN	20030130	Gestational Age by LMP
Estimated Fetal Weight	11727-5	LN	20030130	Estimated Weight
Fetal Heart rate	11948-7	LN	20030130	Fetal Heart Rate

Table D.11: CID 12019 OB-GYN Fetus Summary

Label	Code	Coding Scheme	Code	Code Meaning
	Value	Designator	Version	
Anterior-Posterior	122675	DCM	20110125	Anterior-Posterior
Transverse	G-A117	SRT	20110125	Transverse
Longitudinal	G-A143	SRT	20110125	Longitudinal

Table D.12: CID 12118 Measurement Orientation

Label	Code	Coding Scheme	Code	Code Meaning					
	Value	Version							
Include Table D.14									
Include Table D.15									
	Include Table D.16								

 Table D.13: CID 12119 Vascular Ultrasound Property



Label	Code	Coding Scheme	Code	Code Meaning
	Value	Designator	Version	
End Diastolic Velocity	11653-3	LN	20030327	End Diastolic Velocity
Minimum Diastolic Veloc-	11665-7	LN	20030327	Minimum Diastolic Velocity
ity				
Peak Systolic Velocity	11726-7	LN	20030327	Peak Systolic Velocity
Time averaged mean ve-	20352-1	LN	20030327	Time averaged mean velocity
locity				
Time averaged peak veloc-	11692-1	LN	20030327	Time averaged peak velocity
ity				

Table D.14: CID 12120 Blood Velocity Measurements by Ultrasound

Label	Code	Coding Scheme	Code	Code Meaning
	Value	Designator	Version	
Acceleration Index	20167-3	LN	20050110	Acceleration Index
Lumen Area Stenosis	R-101BA	SRT	20050110	Lumen Area Stenosis
Lumen Diameter Stenosis	R-101BB	SRT	20050110	Lumen Diameter Stenosis
Pulsatility Index	12008-9	LN	20050110	Pulsatility Index
Resistivity Index	12023-8	LN	20050110	Resistivity Index
Systolic to Diastolic Ve-	12144-2	LN	20050110	Systolic to Diastolic Velocity Ratio
locity Ratio				
Velocity ratio	33867-3	LN	20050110	Velocity ratio

Table D.15: CID 12121 Vascular Indices and Ratios

Label	Code	Coding Scheme	Code	Code Meaning
	Value	Designator	Version	
Acceleration Time	20168-1	LN	20050110	Acceleration Time
Deceleration Time	20217-6	LN	20050110	Deceleration Time
Vessel lumen diameter	G-0364	SRT	20050110	Vessel lumen diameter
Vessel Intimal Diameter	R-1025C	SRT	20050110	Vessel Intimal Diameter
Vessel Intimal Cross-	R-1025D	SRT	20050110	Vessel Intimal Cross-Sectional
Sectional Area				Area
Vessel outside diameter	G-0365	SRT	20050110	Vessel outside diameter
Vessel lumen cross-	G-0366	SRT	20050110	Vessel lumen cross-sectional area
sectional area				
Volume flow	33878-0	LN	20050110	Volume flow
Vessel depth from surface	R-1025E	SRT	20050110	Vessel depth from surface
Peak Gradient	20247-3	LN	20050110	Peak Gradient
Mean Gradient	20256-4	LN	20050110	Mean Gradient
Length of Segment	R-1025F	SRT	20050110	Length of Segment

 Table D.16: CID 12122 Other Vascular Properties



Label	Code	Coding Scheme	Code	Code Meaning
	Value	Designator	Version	
Ovarian Artery	T-46980	SRT	20040322	Ovarian Artery
Ovarian Vein	T-48780	SRT	20040322	Ovarian Vein
Uterine Artery	T-46820	SRT	20040322	Uterine Artery
Uterine Vein	T-49010	SRT	20040322	Uterine Vein
Vitelline Artery of Pla-	T-F1412	SRT	20040322	Vitelline Artery of Placenta
centa				
Vitelline Vein of Placenta	T-F1413	SRT	20040322	Vitelline Vein of Placenta
Common Iliac Artery	T-46710	SRT	20040322	Common Iliac Artery

Table D.17: CID 12140 Pelvic Vasculature Anatomical Location

Label	Code	Coding Scheme	Code	Code Meaning
	Value	Designator	Version	
Umbilical Artery	T-F1810	SRT	20040322	Umbilical Artery
Umbilical Vein	T-F1820	SRT	20040322	Umbilical Vein
Aorta	T-42000	SRT	20040322	Aorta
Descending Aorta	T-D0765	SRT	20040322	Descending Aorta
Middle Cerebral Artery	T-45600	SRT	20040322	Middle Cerebral Artery
Pulmonary Vein	T-48581	SRT	20040322	Pulmonary Vein
Pulmonary Artery	T-44000	SRT	20040322	Pulmonary Artery

Table D.18: CID 12141 Fetal Vasculature Anatomical Location

Label	Code Value	Coding Scheme Designator	Code Version	Code Meaning
Best value	R-002E1	SRT	20060613	Best value
Average	R-00317	SRT	20060613	Mean
Estimated	R-10260	SRT	20060613	Estimated
Measured	R-41D41	SRT	20060613	Measured

 Table D.19: CID 3627 Measurement Type

Label	Code	Coding Scheme	Code	Code Meaning
	Value	Designator	Version	
Equation	121420	DCM	20030327	Equation

**Table D.20:** CID 228 Equation or Table

Label	Code Value	Coding Scheme Designator	Code Version	Code Meaning
Right	G-A100	SRT	20030108	Right
Left	G-A101	SRT	20030108	Left

**Table D.21:** CID 244 Laterality



## **D.2 OB-Gyn Equation and Table**

Equations and tables used in the ultrasound procedure report are described in Table D.22.

Code	Coding Scheme	Code	Code Meaning
Value	Designator	Version	
33072-0	LN	20061024	AC, ASUM 2000
33145-4	LN	20030130	AC by GA, ASUM 2000
SSI-666-2	SMS	20030130	AC by GA, CFEF 2000
33146-2	LN	20030130	AC by GA, Hadlock 1984
33148-8	LN	20030130	AC by GA, Merz 1988
11892-7	LN	20061024	AC, Hadlock 1984
33073-8	LN	20061024	AC, Hansmann1985
33075-3	LN	20061024	AC, Mertz 1988
33151-2	LN	20030130	BPD by GA, ASUM 2000
SSI-666-3	SMS	20030130	BPD by GA, CFEF 2000
33198-3	LN	20030130	BPD by GA, Hadlock 1984
SSI-666-34	SMS	20030130	BPD by GA, Jeanty 1984
33154-6	LN	20030130	BPD by GA, Merz 1988
11902-4	LN	20061024	BPD, Hadlock 1984
33538-0	LN	20061024	BPD, Hansmann 1986
11905-7	LN	20061024	BPD, Jeanty 1984
33081-1	LN	20061024	BPD, Mertz 1988
33090-2	LN	20061024	CRL, ASUM 2000
SSI-666-37	SMS	20030130	CRL by GA, Hansmann 1986
SSI-666-32	SMS	20030130	CRL by GA, Jeanty 1984
33540-6	LN	20061024	CRL, Hansmann 1986
11917-2	LN	20061024	CRL, Jeanty 1984
11735-8	LN	20030130	EFW by AC, BPD, FL, Hadlock 1985
11732-5	LN	20030130	EFW by AC, BPD, FL, HC, Hadlock 1985
11738-2	LN	20030130	EFW by AC, BPD, Hadlock 1984
SSI-666-38	SMS	20030130	EFW by AC, BPD, Merz 1991
11751-5	LN	20030130	EFW by AC, FL, Hadlock 1985
11746-5	LN	20030130	EFW by AC, FL, HC, Hadlock 1985
11754-9	LN	20030130	EFW by AC, HC Hadlock 1984
33139-7	LN	20030130	EFW by BPD, TTD, Hansmann 1986
33165-2	LN	20030130	FL by GA, ASUM 2000
SSI-666-5	SMS	20030130	FL by GA, CFEF 2000
33166-0	LN	20030130	FL by GA, Hadlock 1984
SSI-666-35	SMS	20030130	FL by GA, Haddek 1764  FL by GA, Jeanty 1984
33169-4	LN	20030130	FL by GA, Merz 1988
33098-5	LN	20061024	FL, Chitty 1997
11920-6	LN	20061024	FL, Hadlock 1984
33541-4	LN	20061024	FL. Hansmann 1986
11923-0	LN	20061024	FL, Jeanty 1984
33542-2	LN	20061024	FL, Merz 1988
SSI-666-7	SMS	20030130	GA by AC, FEF 2000
SSI-666-20	SMS	20030130	GA by BPD, ASUM 2000
SSI-666-9	SMS	20030130	GA by BPD, CFEF 2000
SSI-666-21	SMS	20030130	GA by FL, ASUM 2000
SSI-666-11	SMS	20030130	GA by FL, ASUM 2000 GA by FL, FEF 2000
SSI-666-22	SMS	20030130	GA by GS, Daya1991
SSI-666-13	SMS	20030130	GA by HC, CFEF 2000
SSI-666-15		20030130	GA by TAD, CFEF 2000
	SMS		•
33109-0	LN	20061024	HC, ASUM 2000
33172-8	LN	20030130	HC by GA, ASUM 2000
SSI-666-17	SMS	20030130	HC by GA, CFEF 2000
33173-6	LN	20030130	HC by GA, Hadlock 1984



SSI-666-30	SMS	20030130	HC by GA, Jeanty 1984
33176-9	LN	20030130	HC by GA, Merz 1988
11932-1	LN	20061024	HC, Hadlock 1984
33543-0	LN	20061024	HC, Hansmann 1986
11934-7	LN	20061024	HC, Jeanty 1984
33110-8	LN	20061024	HC measured, Chitty 1997
33115-7	LN	20061024	HC Merz, 1988
SSI-666-31	SMS	20030130	HL by GA, Jeanty 1984
11936-2	LN	20061024	Humerus, Jeanty 1984
33116-5	LN	20061024	Humerus Length, ASUM 2000
33177-7	LN	20030130	Humerus Length by GA, ASUM 2000
33119-9	LN	20061024	OFD, ASUM 2000
33178-5	LN	20030130	OFD by GA, ASUM 2000
33120-7	LN	20061024	OFD, Hansmann 1986
SSI-666-19	SMS	20030130	TAD by GA, CFEF 2000
SSI-666-36	SMS	20030130	TIB by GA, Jeanty 1984
11941-2	LN	20061024	Tibia, Jeanty 1984
33136-3	LN	20061024	Transverse Thoracic Diameter, Hansmann
			1985
SSI-666-33	SMS	20030130	ULNA by GA, Jeanty 1984
11944-6	LN	20061024	ULNA, Jeanty 1984

**Table D.22:** *Tables and equations* 

### D.3 OB-Gyn Template

OB-GYN Ultrasound Procedure Report template is described in table D.23

	NL	Rel with Parent	VT	Concept Name	VM	Condition	Value Set Constraint
1			CONTAINER	EV (125000, DCM,	1		
				"OB-GYN Ultra-			
				sound Procedure			
				Report")			
2	>	CONTAINS	INCLUDE	DTID (5001) Patient	1		
				Characteristics (See			
				D.24)			
3	>	CONTAINS	CONTAINER	DT (111028, DCM,	1		
				"Image Library")			
4	>>	CONTAINS	IMAGE	No purpose of refer-	1-n		
				ence			
5	>	CONTAINS	INCLUDE	DTID (5002) OB-	1		
				GYN Procedure			
				Summary Section			
				(See D.25)			
6	>	CONTAINS	INCLUDE	DTID (5004) Fe-	1-n		
				tal Biometry Ratio			
				Section (See Table			
				D.27)			
7	>	CONTAINS	INCLUDE	DTID (5005) Fetal	1-n		
				Biometry Section			
				(See Table D.28)			
8	>	CONTAINS	INCLUDE	DTID (5006) Long	1-n		
				Bones Section (See			
				Table D.29)			
9	>	CONTAINS	INCLUDE	DTID (5007) Fetal	1-n		
				Cranium Section (See			
				Table D.30)			



10	>	CONTAINS	INCLUDE	DTID (5009) Fetal Biophysical Profile Section (See Table D.32)	1-n	
11	>	CONTAINS	INCLUDE	DTID (5011) Early Gestation Section (See Table D.34)	1-n	
12	>	CONTAINS	INCLUDE	DTID (5010) Amniotic Sac Section (See Table D.33)	1	
13	>	CONTAINS	INCLUDE	DTID (5015) Pelvis and Uterus Section (See Table D.38)	1	
14	>	CONTAINS	INCLUDE	DTID (5012) Ovaries Section (See Table D.35)	1	
15	>	CONTAINS	INCLUDE	DTID (5013) Follicles Section (See Table D.36)	1	\$Laterality = EV (G-A101, SRT, "Left") \$Number = EV (11879-4, LN, "Number of fol- licles in left ovary")
16	>	CONTAINS	INCLUDE	DTID (5013) Follicles Section (See Table D.36)	1	\$Laterality = EV (G-A100, SRT, "Right") \$Number = EV (11880-2, LN, "Number of fol- licles in right ovary")
17	>	CONTAINS	CONTAINER	EV (121070, DCM, "Findings")	1-n	
18	>>	HAS CON- CEPT MOD	CODE	EV (G-C0E3, SRT, "Finding Site")	1	EV (T-F6800, SRT, "Embry-onic Vascular Structure")
19	>>	CONTAINS	INCLUDE	DTID (5025) OB- GYN Fetal Vascular Measurement Group (See Table D.40)	1	\$AnatomyGroup = DCID (12141) Fetal Vasculature
20	>	CONTAINS	CONTAINER	EV (121070, DCM, "Findings")	1	
21	>>	HAS CON- CEPT MOD	CODE	EV (G-C0E3, SRT, "Finding Site")	1	EV (T-D6007, SRT, "Pelvic Vascular Structure")
22	>>	CONTAINS	INCLUDE	DTID (5026) OB- GYN Pelvic Vascular Measurement Group (See Table D.41)	1	\$AnatomyGroup = DCID (12140) Pelvic Vasculature Anatomical Location

 Table D.23: TID 5000 OB-GYN Ultrasound Procedure Report

	NL	Rel with Parent	VT	Concept Name	VM	Condition	Value Set Constraint
1			CONTAINER	EV (121118, DCM,	1		
				"Patient Characteris-			
				tics")			
2	>	CONTAINS	TEXT	EV (121106, DCM,	1		
				"Comment")			
3	>	CONTAINS	NUM	EV (8302-2, LN, "Pa-	1		
				tient Height")			
4	>	CONTAINS	NUM	EV (29463-7, LN,	1		
				"Patient Weight")			
5	>	CONTAINS	NUM	EV (11996-6, LN,	1		
				"Gravida")			
6	>	CONTAINS	NUM	EV (11977-6, LN,	1		
				"Para")			
7	>	CONTAINS	NUM	EV (11612-9, LN,	1		
				"Aborta")			



8	>	CONTAINS	NUM	EV (33065-4, LN,	1	
				"Ectopic Pregnan-		
				cies")		

Table D.24: TID 5001 OB-GYN Patient Characteristics

	NL	Rel with Parent	VT	Concept Name	VM	Condition	Value Set Constraint
1			CONTAINER	DT (121111, DCM,	1		
				"Summary")			
2	>	CONTAINS	DATE	DCID (12003) OB-	1-n		
				GYN Dates			
3	>	CONTAINS	INCLUDE	DTID (300) Measure-	1-n		\$Measurement = BCID
				ment (See Table D.42)			(12018) OB-GYN Summary
4	>	CONTAINS	INCLUDE	BTID (5003) OB-	1-n	No more than 1	
				GYN Fetus Summary		inclusion per fe-	
				(See Table D.26)		tus	

 Table D.25: TID 5002 OB-GYN Procedure Summary Section

	NL	Rel with Parent	VT	Concept Name	VM	Condition	Value Set Constraint
1			CONTAINER	DT (125008, DCM,	1		
				"Fetus Summary")			
2	>	HAS OBS	INCLUDE	DTID (1008) Subject	1	IF this template	
		CONTEXT		Context Fetus (See		is invoked more	
				Table D.44)		than once to de-	
						scribe more than	
						one fetus	
3	>	CONTAINS	INCLUDE	DTID (300) Measure-	1-n		\$Measurement = DCID
				ment (See Table D.42)			(12019) OB-GYN Fetus
							Summary \$Equation = DCID
							(12012) OB Equations and
							Tables

 Table D.26: TID 5003 OB-GYN Fetus Summary

	NL	Rel with Parent	VT	Concept Name	VM	Condition	Value Set Constraint
1			CONTAINER	DT (125001, DCM,	1		
				"Fetal Biometry Ra-			
				tios")			
2	>	HAS OBS	INCLUDE	DTID (1008) Subject	1	IF this template	
		CONTEXT		Context, Fetus (See		is invoked more	
				Table D.44)		than once to de-	
						scribe more than	
						one fetus	
3	>	CONTAINS	NUM	DCID (12004) Fetal	1-n		
				Biometry Ratios <sup>1</sup>			

 Table D.27: TID 5004 Fetal Biometry Ratio Section

<sup>&</sup>lt;sup>1</sup>Numeric ratio related to fetal growth.



	NL	Rel with Parent	VT	Concept Name	VM	Condition	Value Set Constraint
1			CONTAINER	DT (125002, DCM,	1		
				"Fetal Biometry")			
2	>	HAS OBS	INCLUDE	DTID (1008) Subject	1	IF this template	
		CONTEXT		Context, Fetus (See		is invoked more	
				Table D.44)		than once to de-	
						scribe more than	
						one fetus	
3	>	CONTAINS	INCLUDE	DTID (5008) Fetal	1-n		\$BiometryType = Member Of
				Biometry Group <sup>1</sup> (See			{DCID (12005) Fetal Biometry
				Table D.31)			Measurements}

 Table D.28: TID 5005 Fetal Biometry Section

	NL	Rel with Parent	VT	Concept Name	VM	Condition	Value Set Constraint
1			CONTAINER	DT (125003, DCM,	1		
				"Fetal Long Bones")			
2	>	HAS OBS	INCLUDE	DTID (1008) Subject	1	IF this template	
		CONTEXT		Context, Fetus (See		is invoked more	
				Table D.44)		than once to de-	
						scribe more than	
						one fetus	
3	>	CONTAINS	INCLUDE	DTID (5008) Fetal	1-n		\$BiometryType = Member Of
				Biometry Group <sup>1</sup> (See			{DCID (12006) Fetal Long
				Table D.31)			Bones Biometry Measure-
							ments}

**Table D.29:** TID 5006 Fetal Long Bones Section

	NL	Rel with Parent	VT	Concept Name	VM	Condition	Value Set Constraint
1			CONTAINER	DT (125004, DCM,	1		
				"Fetal Cranium")			
2	>	HAS OBS	INCLUDE	DTID (1008) Subject	1	IF this template	
		CONTEXT		Context, Fetus (See		is invoked more	
				Table D.44)		than once to de-	
						scribe more than	
						one fetus	
3	>	CONTAINS	INCLUDE	DTID (5008) Fetal	1-n		\$BiometryType = Member Of
				Biometry Group (See			{DCID (12007) Fetal Cra-
				Table D.31) <sup>1</sup>			nium}

Table D.30: TID 5007 Fetal Cranium Section

<sup>&</sup>lt;sup>1</sup>The group of measurements. Only one group per biometry type.

<sup>&</sup>lt;sup>1</sup>The group of measurements. Only one group per biometry type.

 $<sup>^{\</sup>mathrm{l}}\mathrm{The}$  group of measurements. Only one group per biometry type.



	NL	Rel with Parent	VT	Concept Name	VM	Condition	Value Set Constraint
1			CONTAINER	DT (125005, DCM,	1		
				"Biometry Group")1			
2	>	CONTAINS	INCLUDE	DTID (300) Mea-	1-n	At least one of	\$Measurement = \$Biometry-
				surement <sup>2</sup> (See Table		row 2 and 3 shall	Type \$Derivation = DCID
				D.42)		be present	(3627) Measurement Type
3	>	CONTAINS	NUM	EV (18185-9, LN,	1	At least one of	Units= EV (d, UCUM, days)
				"Gestational Age")		row 2 and 3 shall	
						be present	
4	>>	INFERRED	INCLUDE	DCID (228) Equation	1		DCID (12013) Gestational Age
		FROM		or Table <sup>3</sup>			Equations and Tables

 Table D.31: TID 5008 Fetal Biometry Group

	NL	Rel with Parent	VT	Concept Name	VM	Condition	Value Set Constraint
1			CONTAINER	DT (125006, DCM, "Biophysical Profile")	1		
2	>	HAS OBS CONTEXT	INCLUDE	DTID (1008) Subject Context, Fetus (See Table D.44)	1	IF this template is invoked more than once to de- scribe more than one fetus	
3	>	CONTAINS	NUM	EV (11631-9, LN, "Gross Body Movement") <sup>1</sup>	1	At least one of row 3-7 shall be present	Units = DT ("0:2", UCUM, "range 0:2")
4	>	CONTAINS	NUM	EV (11632-7, LN, "Fetal Breathing") <sup>1</sup>	1	At least one of row 3-7 shall be present	Units = DT ("0:2", UCUM, "range 0:2")
5	>	CONTAINS	NUM	EV (11635-0, LN, "Fetal Tone") <sup>1</sup>	1	At least one of row 3-7 shall be present	Units = DT ("0:2", UCUM, "range 0:2")
6	>	CONTAINS	NUM	EV (11635-5, LN, "Fetal Heart Reactivity") <sup>1</sup>	1	At least one of row 3-7 shall be present	Units = DT ("0:2", UCUM, "range 0:2")
7	>	CONTAINS	NUM	EV (11630-1, LN, "Amniotic Fluid Volume") <sup>1</sup>	1	At least one of row 3-7 shall be present	Units = DT ("0:2", UCUM, "range 0:2")
8	>	CONTAINS	NUM	DT (11634-3, LN, "Biophysical Profile Sum Score") <sup>2</sup>	1		

Table D.32: TID 5009 Fetal Biophysical Profile Section

<sup>&</sup>lt;sup>1</sup>Container to segregate biometry data by measurement type.

<sup>&</sup>lt;sup>2</sup>The discrete measurements of the biometry type including derived measurements such as mean. One of the measurements may be flagged as selected for derived measurements.

<sup>&</sup>lt;sup>3</sup>The reference that defines the equation or table of GA derivation.

<sup>&</sup>lt;sup>1</sup>The numeric profile score of range 0-2

<sup>&</sup>lt;sup>2</sup>The sum of rows 3-7. The range is from 0 to the maximum possible score according the items scored in rows 3-7.



	NL	Rel with Parent	VT	Concept Name	VM	Condition	Value Set Constraint
1			CONTAINER	DT (121070, DCM,	1		
				"Findings")			
2	>	HAS CON-	CODE	EV (G-C0E3, SRT,	1		DT (T-F1300, SRT, "Amniotic
		CEPT MOD		"Finding Site")			Sac")
3	>	CONTAINS	INCLUDE	DTID (300) Mea-	1		Measurement = DT (11627-7,
				surement <sup>1</sup> (See Table			LN, "Amniotic Fluid Index")
				D.42)			
4	>	CONTAINS	INCLUDE	DTID (300) Mea-	4		\$Measurement = DCID
				surement <sup>2</sup> (See Table			(12008) OB-GYN Amniotic
				D.42)			Sac

Table D.33: TID 5010 Amniotic Sac Section

<sup>&</sup>lt;sup>1</sup>The sum of the 4 quadrant diameters <sup>2</sup>The four amniotic sac quadrant diameters

	NL	Rel with Parent	VT	Concept Name	VM	Condition	Value Set Constraint
1			CONTAINER	DT (125009, DCM,	1		
				"Early Gestation")			
2	>	HAS OBS	INCLUDE	DTID (1008) Subject	1	IF this template	
		CONTEXT		Context, Fetus (See		is invoked more	
				Table D.44)		than once to de-	
						scribe more than	
						one fetus	
3	>	CONTAINS	INCLUDE	DTID (5008) Fetal	1-n		\$BiometryType= Member of
				Biometry Group (See			{DCID (12009) Early Gesta-
				Table D.31)			tion Biometry Measurements}

**Table D.34:** TID 5011 Early Gestation Section

	NL	Rel with Parent	VT	Concept Name	VM	Condition	Value Set Constraint
1			CONTAINER	DT (121070, DCM, "Findings")	1		
2	>	HAS CON- CEPT MOD	CODE	EV (G-C0E3, SRT, "Finding Site")	1		DT (T-87000, SRT, "Ovary")
3	>	CONTAINS	INCLUDE	DTID (5016) LWH Volume Group (See Table D.39)	1		\$GroupName = EV (T-87000, \$RT, "Ovary") \$Width = EV (11829-9, LN, "Left Ovary Width") \$Length = EV (11840- 6, LN, "Left Ovary Length") \$Height = EV (11857-0, LN,"Left Ovary Height") \$Volume=EV (12164-0, LN, "Left Ovary Volume")
4	>	CONTAINS	INCLUDE	DTID (5016) LWH Volume Group (See Table D.39)	1		\$GroupName = EV (T-87000, \$RT, "Ovary") \$Width = EV (11830-7, LN, "Right Ovary Width") \$Length = EV (11841- 4, LN, "Right Ovary Length") \$Height = EV (11858-8, LN,"Right Ovary Height") \$Volume= EV (12165-7, LN, "Right Ovary Volume")

**Table D.35:** TID 5012 Ovaries Section



	NL	Rel with Parent	VT	Concept Name	VM	Condition	Value Set Constraint
1			CONTAINER	DT (121070, DCM,	1		
				"Findings")			
2	>	HAS CON-	CODE	EV (G-C0E3, SRT,	1		DT (T-87600, SRT, "varian
		CEPT MOD		"Finding Site")			Follicle")
3	>	HAS CON-	CODE	EV (G-C171, SRT,	1		\$Laterality
		CEPT MOD		"Laterality")			
4	>	CONTAINS	NUM	\$Number	1		
5	>	CONTAINS	INCLUDE	DTID (5014) Follicle	1-n		
				Measurement Group			
				(See Table D.37)			

**Table D.36:** TID 5013 Follicles Section

	NL	Rel with Parent	VT	Concept Name	VM	Condition	Value Set Constraint
1			CONTAINER	EV (125007, DCM,	1		
				"Measurement			
				Group")			
2	>	HAS OBS	TEXT	EV (125010, DCM,	1		Unique among all groups of
		CONTEXT		"Identifier")			same laterality
3	>	CONTAINS	INCLUDE	DTID (300) Measure-	1		\$Measurement = EV (G-D705,
				ment (See Table D.42)			SRT, "Volume")
4	>	CONTAINS	INCLUDE	DTID (300) Measure-	1-n		\$Measurement = EV (11793-
				ment (See Table D.42)			7, LN, "Follicle Diameter")
							\$Derivation = DCID (3627)
							Measurement Type

 Table D.37: TID 5014 Follicle Measurement Group

	NL	Rel with Parent	VT	Concept Name	VM	Condition	Value Set Constraint
1			CONTAINER	DT (125011, DCM, "Pelvis and Uterus")	1		
2	>	CONTAINS	INCLUDE	DTID (5016) LWH Volume Group (See Table D.39)	1		\$GroupName = EV (T-83000, SRT, "Uterus") \$Width = EV (11865-3,LN, "Uterus Width") \$Length = EV (11842-2, LN, "Uterus Length") \$Height = EV (11859-6, LN, "Uterus Height") \$Volume = EV (33192-6, LN, "Uterus Vol- ume")
3	>	CONTAINS	INCLUDE	DTID (300) Measurement (See Table D.42)	1-n		\$Measurement = DCID (12011) Ultrasound Pelvis and Uterus \$Derivation = DCID (3627) Measurement Type

 Table D.38: TID 5015 Pelvis and Uterus Section

	NL	Rel with Parent	VT	Concept Name	VM	Condition	Value Set Constraint
1			CONTAINER	\$GroupName	1		
2	>	CONTAINS	INCLUDE	DTID (300) Measure-	1	At least one of	\$Measurement = \$Volume
				ment (See Table D.42)		row 2,3,4,5 shall	
						be present	
3	>	CONTAINS	INCLUDE	DTID (300) Measure-	1-n	At least one of	\$Measurement = \$Length
				ment (See Table D.42)		row 2,3,4,5 shall	\$Derivation = DCID (3627)
						be present	Measurement Type



4	>	CONTAINS	INCLUDE	DTID (300) Measure-	1-n	At least one of	\$Measurement = \$Width
				ment (See Table D.42)		row 2,3,4,5 shall	\$Derivation = DCID (3627)
						be present	Measurement Type
5	>	CONTAINS	INCLUDE	DTID (300) Measure-	1-n	At least one of	\$Measurement = \$Height
				ment (See Table D.42)		row 2,3,4,5 shall	\$Derivation = DCID (3627)
						be present	Measurement Type

Table D.39: TID 5016 LWH Volume Group

	NL	Rel with Parent	VT	Concept Name	VM	Condition	Value Set Constraint
1			CONTAINER	\$AnatomyGroup	1		
2	>	HAS OBS	INCLUDE	DTID (1008) Subject	1	IF this template	
		CON-		Context, Fetus (See		is invoked more	
		TEXT		Table D.44)		than once to de-	
						scribe more than	
						one fetus	
3	>	HAS OBS	CODE	EV (G-C171, SRT	1-n	IFF anatomy has	DCID (244) Laterality
		CON-		"Laterality")		laterality	
		TEXT					
4	>	CONTAINS	INCLUDE	DTID (300) Measure-	1-n		\$MeasType = DCID (12119)
				ment (See Table D.42)			Vascular Ultrasound Property
							\$Derivation = DCID (3627)
							Measurement Type

 Table D.40: TID 5025 OB-GYN Fetal Vascular Ultrasound Measurement Group

	NL	Rel with Parent	VT	Concept Name	VM	Condition	Value Set Constraint
1			CONTAINER	\$AnatomyGroup <sup>1</sup>	1		
2	>	HAS CONCEPT MOD	CODE	EV (G-C171, SRT, "Laterality")	1	IFF anatomy has laterality	DCID (244) Laterality
3	>	HAS CONCEPT MOD	TEXT	EV (112050, DCM, "Anatomic Identifier") <sup>2</sup>	1-n		
4	>	CONTAINS	INCLUDE	DTID (300) Measurement (See Table D.42)	1-n		\$MeasType = DCID (12119) Vascular Ultrasound Property \$Derivation = DCID (3627) Measurement Type
5	>>	HAS CONCEPT MOD	CODE	EV (125105, DCM, "Measurement Orientation")	1		DCID (12118) Measurement Orientation
6	>>	HAS CONCEPT MOD	NUM	EV (125106, DCM, "Doppler Angle")	1		UNIT = EV (deg, UCUM, "degrees")
7	>>	HAS CONCEPT MOD	NUME	EV (125107, DCM, "Sample Volume Depth")	1-n		UNIT = EV (cm, UCUM, "cm")

 Table D.41: TID 5026 OB-GYN Pelvic Vascular Ultrasound Measurement Group

<sup>&</sup>lt;sup>1</sup>Specifies the anatomical context of the observations in the group.
<sup>2</sup>Differentiates between multiple structures such as the two umbilical arteries.



	NL	Rel with Parent	VT	Concept Name	VM	Condition	Value Set Constraint
1			NUM	\$Measurement	1	Units = \$Units	
2	>	HAS CONCEPT	CODE	\$ModType <sup>1</sup>	1-n	\$ModValue	
		MOD					
3	>	HAS	CODE	EV (G-C036, SRT,	1	\$Method	
		CONCEPT		"Measurement			
		MOD		Method")			
4	>	HAS	CODE	EV (121401, DCM,	1	\$Derivation	
		CONCEPT		"Derivation")			
		MOD					
5	>	HAS	CODE	EV (G-C0E3, SRT,	1	\$TargetSite	
		CONCEPT		"Finding Site")			
		MOD					
6	>>	HAS	CODE	EV (G-C171, SRT,	1	DCID (244) Lat-	
		CONCEPT		"Laterality")		erality	
		MOD					
7	>>	HAS	CODE	DT (G-A1F8, SRT,	1	\$TargetSiteMod	
		CONCEPT		"Topographical modi-			
		MOD		fier")			
8		INFERRED	INCLUDE	DTID (315) Equation	1	\$Equation =	
		FROM		or Table (See Table		\$Equation	
				D.43)			

Table D.42: TID 300 Measurement

	NL	Rel with Parent	VT	Concept Name	VM	Condition	Value Set Constraint
1			CODE	EV (121036, DCM,	1		\$Equation
				"Mother of fetus")			
2	>	HAS	NUM	EV (11951-1, LN,	1-n		
		PROPER-		"Fetus ID")			
		TIES					
3	>	R-HAS	NUM	EV (11878-6,LN,	1-n		
		PROPER-		"Number of Fetuses")			
		TIES					

 Table D.43: TID 315 Equation or Table

	NL	Rel with Parent	VT	Concept Name	VM	Condition	Value Set Constraint
1			PNAME	EV (121036, DCM,	1		Defaults to an observation sub-
				"Mother of fetus")			ject that is a patient prior to
							replacing the Observation Sub-
							ject Class with Fetus.
2			TEXT	EV (11951-1, LN,	1		For separation of multiple fe-
				"Fetus ID")			tuses during this procedure e.g.
							fetus "1" of "2" not for lon-
							gitudinal comparisons.; ie. the
							"m" of fetus "m" of "n"
3			NUME	EV (11878-6,LN,	1		i.e. the "n" of fetus "m" of
				"Number of Fetuses")			"n" Units EV (1,UCUM,"no
							units")

Table D.44: TID 1008 Subject Context, Fetus

E

# **Private Transfer Syntaxes**

No Private Transfer Syntaxes are supported.