

## **DICOM 3.0 Conformance Statement**



## Aixplorer® Ultrasound System

**Revision:** 01 **Doc Ref:** SSID02513-01 **Date:** January 17 2012 **Software Version:** V4.3



## Chapter 1

## **Conformance Statement Overview**

Aixplorer implements the necessary DICOM services to:

- Support the Echo (Verification) service as both SCU/SCP;
- Support Modality Worklist Service as SCU;
- Support Modality Performed Procedure Step Service as SCU;
- Support Basic Printing Service as SCU;
- Support Query/Retrieve Service as SCU;
- Support Image Storage as SCU;
- Support Storage Commitment Service as SCU;
- Support Media Storage Service as FSC.

This document is intended to describe Aixplorer's conformance to DICOM 3.0.

Table 1.1 on page iv provides an overview of the network services supported by Aixplorer and Table 1.2 on page v provides an overview of the Media Storage Application Profiles supported by Aixplorer.



| SOP Classes  | User of<br>Service (SCU) | Provider of<br>Service (SCP) |
|--|--------------------------|------------------------------|
| Transfer   |                          |                              |
| Ultrasound Image Storage                           | Yes <sup>1</sup>         | Yes <sup>2</sup>             |
| Ultrasound Multi-Frame Image Storage               | Yes <sup>1</sup>         | Yes <sup>2</sup>             |
| Ultrasound Image Storage (Retired)                 | Yes <sup>1</sup>         | Yes <sup>2</sup>             |
| Ultrasound Multi-Frame Image Storage (Retired)     | Yes <sup>1</sup>         | Yes <sup>2</sup>             |
| Secondary Capture Image Storage                    | No                       | Yes <sup>2</sup>             |
| Encapsulated PDF Storage                           | Yes <sup>1</sup>         | No                           |
| Query/Retrieve                                     | 2                        |                              |
| Study Root Query/Retrieve Information Model - FIND | Yes <sup>2</sup>         | No                           |
| Study Root Query/Retrieve Information Model - MOVE | Yes <sup>2</sup>         | No                           |
| Workflow Manager                                   | nent                     |                              |
| Modality Worklist (C-FIND)                         | Yes <sup>1</sup>         | No                           |
| Storage Commitment Push Model                      | Yes <sup>1</sup>         | No                           |
| Modality Performed Procedure Step                  | Yes <sup>1</sup>         | No                           |
| Print Manageme                                     | nt                       |                              |
| Basic Grayscale Print Management                   | Yes <sup>1</sup>         | No                           |
| Basic Color Print Management                       | Yes <sup>1</sup>         | No                           |

<sup>&</sup>lt;sup>1</sup>Purchasable option. (Basic DICOM option) <sup>2</sup>Purchasable option. (Q/R DICOM option)

**Table 1.1:** Network Services



| Media Storage Application Profile  | Write Files<br>(FSC or FSU)                  | Read Files<br>(FSR) |  |  |  |
|--|--|---------------------|--|--|--|
| Compact Disk - Recordat  | ole  |                     |  |  |  |
| General Purpose CD-R Profiles (STD-GEN-CD)   | Yes <sup>1</sup> / No                        | No                  |  |  |  |
| Ultrasound application profile - Single Frame Image Display (STD-US-ID-SF-CDR)             | Yes <sup>1</sup> / No                        | No                  |  |  |  |
| Ultrasound application profile - Single & Multi-<br>Frame Image Display (STD-US-ID-MF-CDR) | Yes <sup>1</sup> / No                        | No                  |  |  |  |
| 120 mm DVD   |  |                     |  |  |  |
| General Purpose DVD Interchange with JPEG (STD-GEN-DVD-JPEG)                               | Yes <sup>1</sup> / No                        | No                  |  |  |  |
| Ultrasound application profile - Single Frame Image Display (STD-US-ID-SF-DVD)             | Yes <sup>1</sup> / No                        | No                  |  |  |  |
| Ultrasound application profile - Single& Multi-Frame (STD-US-ID-MF-DVD)                    | Yes <sup>1</sup> / No                        | No                  |  |  |  |
| DVD Interchange with MPEG2 MP@ML (STD-DVD-MPEG2-MPML)                                      | Yes <sup>1</sup> / No                        | No                  |  |  |  |
| USB connected removable de   | USB connected removable devices <sup>2</sup> |                     |  |  |  |
| General Purpose USB Media Interchange with JPEG (STD-GEN-USB-JPEG)                         | Yes <sup>1</sup> / No                        | No                  |  |  |  |

**Table 1.2:** Media Services

 $<sup>^{1}\</sup>mbox{Purchasable option.}$   $^{2}\mbox{The DICOMDIR file is not in the root directory of the medium.}$ 



## **Contents**

| 1  | Con     | forman        | ce Statem   | ent Overview                                      | iii |
|----|---------|---------------|-------------|---|-----|
| Co | ontent  | ts            |             |   | vii |
| Li | st of T | <b>Tables</b> |             |   | XV  |
| Li | st of I | Figures       |             |   | xix |
| 2  | Intr    | oductio       | n           |   | 1   |
|    | 2.1     | Revision      | on History  |   | 1   |
|    | 2.2     | Audie         | nce         |   | 1   |
|    | 2.3     | Remar         | ks          |   | 2   |
|    | 2.4     | Definit       | ions, Term  | as and Abbreviations                              | 2   |
|    |         | 2.4.1         | Definition  | ns  | 2   |
|    |         | 2.4.2         | Basics of   | DICOM communication                               | 4   |
|    |         | 2.4.3         | Abbrevia    | tions and terms                                   | 5   |
|    | 2.5     | Refere        | nces        |   | 6   |
| 3  | Netv    | vorking       |             |   | 7   |
|    | 3.1     | Impler        | nentation I | <mark>Model</mark>                                | 7   |
|    |         | 3.1.1         | Applicati   | on Data flow                                      | 7   |
|    |         |               | 3.1.1.1     | Storage   | 7   |
|    |         |               | 3.1.1.2     | Worklist  | 7   |
|    |         |               | 3.1.1.3     | Modality Performed Procedure Step                 | 9   |
|    |         |               | 3.1.1.4     | Verification                                      | 9   |
|    |         |               | 3.1.1.5     | Print Images                                      | 9   |
|    |         |               | 3.1.1.6     | Storage commitment                                | 9   |
|    |         |               | 3.1.1.7     | Query/Retrieve                                    | 10  |
|    |         |               | 3.1.1.8     | Storage SCP                                       | 10  |
|    |         | 3.1.2         | Function    | al Definitions of Aixplorer Application Entities  | 10  |
|    |         |               | 3.1.2.1     | Verification Service as both SCU and SCP          |     |
|    |         |               | 3.1.2.2     | Basic Modality Worklist Management Service as SCU | 10  |



|     |        | 3.1.2.3    |            | •          | med Procedure Step Management Service as    |     |
|-----|--------|------------|------------|------------|---|-----|
|     |        |            |            |            |   | 10  |
|     |        | 3.1.2.4    | _          | _          |   | 11  |
|     |        | 3.1.2.5    |            |            |   | 11  |
|     |        | 3.1.2.6    |            |            |   | 11  |
|     |        | 3.1.2.7    | Query/R    | Retrieve S | Service as SCU                              | 11  |
|     |        | 3.1.2.8    | _          |            |   | 12  |
|     | 3.1.3  | Sequenc    | ing of Rea | al-World   | Activities                                  | 12  |
|     |        | 3.1.3.1    | Sequenc    | cing of F  | Real-World Activities - Send After Acquisi- |     |
|     |        |            | tion .     |            |   | 12  |
|     |        | 3.1.3.2    | Sequenc    | ing of R   | eal-World Activities - End of Exam          | 14  |
|     |        | 3.1.3.3    | Sequenc    | cing of R  | eal-World Activities - Query/Retrieve       | 14  |
| 3.2 | Applic | ation Enti | ty Specifi | cations .  |   | 14  |
|     | 3.2.1  | Storage    | SCU App    | lication I | Entity Specification                        | 14  |
|     |        | 3.2.1.1    |            |            |   | 14  |
|     |        | 3.2.1.2    |            |            |   | 14  |
|     |        |            | .2.1.2.1   | Genera     |   |     |
|     |        |            |            |            |   | 14  |
|     |        | 3          | .2.1.2.2   | Numbe      | er of Associations                          |     |
|     |        |            |            |            |   | 16  |
|     |        | 3          | .2.1.2.3   |            | hronous Nature                              |     |
|     |        |            |            | •          |   | 16  |
|     |        | 3          | .2.1.2.4   |            | nentation Identifying Information           |     |
|     |        |            |            | -          | • •   | 16  |
|     |        | 3.2.1.3    | Associa    |            |   | 16  |
|     |        |            | .2.1.3.1   |            | ption and Sequencing of Activity Send In-   | 10  |
|     |        | J          | .2.1.5.1   | stances    |   |     |
|     |        |            |            |            |   | 16  |
|     |        | 3          | .2.1.3.2   |            | ed Presentation Contexts                    | 10  |
|     |        | J          | .2.1.3.2   | Tropos     |   | 18  |
|     |        | 3          | .2.1.3.3   | SOPS       | pecific Conformance for Storage SOP Class   | 10  |
|     |        | 3          | .2.1.3.3   | •          |   | 20  |
|     |        | 3          | .2.1.3.4   |            | pecific Conformance for Storage Commit-     | 20  |
|     |        | 3          | .2.1.3.4   |            |   | 20  |
|     |        |            | 3.2.1.     |            | Storage Commitment Operations (N-ACTION)    | 20  |
|     |        |            | 3.2.1.     | 3.4.1      |   | 20  |
|     |        |            | 3.2.1.     | 2 4 2      | Storage Commitment Notifications (N-EVENT-  |     |
|     |        |            | 3.2.1.     | 3.4.2      | REPORT)                                     |     |
|     |        |            |            |            |   | 22  |
|     |        | 2 2 1 4    | A 0000 === | tion As=   |   | 22  |
|     |        | 3.2.1.4    |            |            | ± • • • • • • • • • • • • • • • • • • •     | 22  |
|     |        | 3          | .2.1.4.1   |            | $\mathcal{E}$                               | 22  |
|     |        |            | 3.2.1.     | 4.1.1      | Description and Sequencing of Activities    | 22  |
|     |        |            | 2.0.1      | 4.1.0      |   | 23  |
|     |        |            | 3.2.1.     | 4.1.2      | Accepted Presentation Contexts              | 0.0 |
|     |        |            |            |            |   | 26  |



|       | mitment SOP Class  |
|-------|--|
|       | 3.2.1.4.1.3.1 Storage Commitment Notifications (N-EVENT-REPORT)  |
|       | 3.2.1.4.1.3.2 SOP Specific Conformance for Verification SOP Class  |
| 3.2.2 | Workflow Application Entity Specification 3.2.2.1 SOP Classes 3.2.2.2 Association Policies 3.2.2.2.1 General   |
|       | 3.2.2.2.2 Number of Associations   |
|       | 3.2.2.2.3 Asynchronous Nature  |
|       | 3.2.2.2.4 Implementation Identifying Information   |
|       | 3.2.2.3 Association Initiation Policy 3.2.2.3.1 Activity - Refresh Worklist 3.2.2.3.1.1 Description and Sequencing of Activity  3.2.2.3.1.2 Proposed Presentation Contexts  3.2.2.3.1.3 Specific Conformance for Worklist Management SOP Class |
|       | 3.2.2.3.2 Activity - Acquire images  |
|       | 3.2.2.3.2.2 Proposed Presentation Contexts   |
|       | 3.2.2.3.2.3 Specific Conformance for MPPS SOP Class  |
| 3.2.3 | 3.2.2.4 Association Acceptance Policy Hardcopy Application Entity Specification 3.2.3.1 SOP Classes 3.2.3.2 Association Policies 3.2.3.2.1 General   |
|       | 3.2.3.2.2 Number of Associations   |
|       | 3.2.3.2.3 Asynchronous Nature  |
|       |  |



|       | 3.2.3.2.4 Implementation Identifying Information         | 40       |
|-------|--|----------|
|       | 3.2.3.3 Association Initiation Policy                    | 40<br>40 |
|       | 3.2.3.3 Association Initiation Policy                    | 40       |
|       | 3.2.3.3.1.1 Description and Sequencing of Activity       | 40       |
|       | Description and Sequencing of Activity                   | 42       |
|       | 3.2.3.3.1.2 Proposed Presentation Contexts               |          |
|       | 2 2 2 2 1 2 SOD Specific Conformance for Dript SOD       | 43       |
|       | 3.2.3.3.1.3 SOP Specific Conformance for Print SOP Class |          |
|       |  | 43       |
|       | 3.2.3.3.1.3.1 Basic Printer SOP Class                    | 4.0      |
|       | 3.2.3.3.1.3.2 Basic Film Session SOP Class               | 43       |
|       |  | 44       |
|       | 3.2.3.3.1.3.3 Basic Film Box SOP Class                   | 4.4      |
|       | 3.2.3.3.1.3.4 Basic Grayscale Image Box SOP              | 44       |
|       | Class  |          |
|       |  | 46       |
|       | 3.2.3.3.1.3.5 Basic Color Image Box SOP Class            |          |
|       |  | 46       |
| 3.2.4 | Verification Application Entity Specification            | 46       |
|       | 3.2.4.1 SOP Classes                                      | 46       |
|       | 3.2.4.2 Association Policies                             | 48       |
|       | 3.2.4.2.1 General  | 48       |
|       | 3.2.4.2.2 Number of Associations                         | 40       |
|       |  | 48       |
|       | 3.2.4.2.3 Asynchronous Nature                            |          |
|       |  | 48       |
|       | 3.2.4.2.4 Implementation Identifying Information         |          |
|       |  | 48       |
|       | 3.2.4.3 Association Initiation Policy                    | 48       |
|       | 3.2.4.3.1 Activity - Verification SCU                    | 48       |
|       | 3.2.4.3.1.1 Description and Sequencing of Activities     | 48       |
|       | 3.2.4.3.1.2 Proposed Presentation Contexts               | 70       |
|       |  | 49       |
| 3.2.5 | Storage SCP Application Entity Specification             | 49       |
|       | 3.2.5.1 SOP Classes                                      | 49       |
|       | 3.2.5.2 Association Policies                             | 49       |
|       | 3.2.5.2.1 General  |          |
|       |  | 49       |



| 3.2.5.2.2 Number of Associations  |            |
|---|------------|
| 3.2.5.2.3 Asynchronous Nature   | 51         |
|   | 51         |
| 3.2.5.2.4 Implementation Identifying Information  |            |
| 2.2.5.2. Association Initiation Delices   | 51         |
| 3.2.5.3 Association Initiation Policy   | 51<br>51   |
| 3.2.5.4 Association Acceptance Policy 3.2.5.4.1 Activity – Store instances on local storage | 51         |
| 3.2.5.4.1.1 Description and Sequencing of Activities  | 31         |
|   | 51         |
| 3.2.5.4.1.2 Accepted Presentation Contexts  | 52         |
| 3.2.5.4.1.2.1 Extended Negotiation  | 32         |
|   | 52         |
| 3.2.5.4.1.3 SOP Specific Conformance  | 51         |
| 3.2.5.4.1.3.1 SOP Specific Conformance to Stor-   | 54         |
| age SCP SOP Classes   |            |
|   | 54         |
| 3.2.5.4.1.3.2 SOP Specific Conformance to Stor-   |            |
| age SCP SOP Classes   | <i>- 1</i> |
| 3.2.5.4.1.3.3 Transfer Syntax Selection Policies  | 54         |
| 3.2.3.4.1.3.3 Transfer Syntax Selection Foncies   | 54         |
| 3.2.5.4.1.3.4 Response Status   | ٠.         |
|   | 54         |
| 3.2.6 Query/Retrieve Application Entity Specification                                       | 54         |
| 3.2.6.1 SOP Classes   | 54         |
| 3.2.6.2 Association Policies  | 55         |
| 3.2.6.2.1 General   |            |
| 3.2.6.2.2 Number of Associations  | 55         |
|   | 55         |
| 3.2.6.2.3 Asynchronous Nature   | 56         |
| 3.2.6.2.4 Implementation Identifying Information  | 56         |
| 3.2.6.3 Association Initiation Policy   | 56         |
| 3.2.6.3.1 Activity - Query Request  | 56         |
| 3.2.6.3.1.1 Description and Sequencing of Activity  | - /        |
| 3.2.6.3.1.2 Proposed presentation Context   | 56         |
|   | 56         |
| 3.2.6.3.1.2.1 Extended Negotiation  |            |
|   | 56         |
| 3.2.6.3.1.3 SOP Specific Conformance  | 57         |



|              |                | 3.2.6.3.1.3.1                      | SOP Specific Conformance to C-FIND SOP Classes |          |
|--------------|----------------|------------------------------------|--|----------|
|              |                | 3.2.6.3.1.3.2                      | Presentation Context Acceptance Criterion      | 57       |
|              |                | 3.2.6.3.1.3.3                      | Transfer Syntax Selection Policies             | 57       |
|              |                | 3.2.6.3.1.3.4                      | Response Status                                | 59       |
|              |                | 2.2.6.2.2 Activity Dat             | wiava Evam                                     | 59       |
|              |                | •                                  | rieve Exam  ption and Sequencing of Activity   | 60       |
|              |                | 3.2.6.3.2.2 Propos                 | sed presentation Context                       | 60       |
|              |                | 3.2.6.3.2.2.1                      | Extended Negotiation                           | 60       |
|              |                | 3.2.6.3.2.3 SOP S<br>3.2.6.3.2.3.1 | pecific Conformance                            | 60       |
|              |                | 3.2.6.3.2.3.2                      | Presentation Context Acceptance Criterion      | 60       |
|              |                | 3.2.6.3.2.3.3                      | Transfer Syntax Selection Policies             | 60       |
|              |                | 3.2.6.3.2.3.4                      | Response Status                                | 61       |
|              |                | 3.2.6.3.2.3.5                      | Sub-operation dependent behavior               | 61       |
|              |                |                                    |  | 62       |
| 2.2          | NT - 4         | 1                                  | Policy   | 62       |
| 3.3          | 3.3.1          |                                    |  | 62<br>62 |
|              | 3.3.2          |                                    |  | 62       |
|              | 3.3.2          |                                    |  | 63       |
|              |                |                                    |  | 63       |
|              |                |                                    |  | 63       |
|              |                |                                    |  | 63       |
|              | 3.3.3          |                                    |  | 63       |
| 3.4          | Config         | 11                                 |  | 64       |
|              | 3.4.1<br>3.4.2 | AE Title/Presentation Address Ma   | apping   | 64<br>64 |
| <b>1</b> / 1 | U. T.4         |                                    |  |          |
|              |                | rchange                            |  | 67       |
| 4.1          | ımpiei         | nentation Model                    |  | 67       |



|    |      | 4.1.1 Application Data flow   | 67       |
|----|------|---|----------|
|    |      | 4.1.2 Functional Definitions of Application Entities  | 67       |
|    |      | <ul><li>4.1.2.1 Functional Definition of Media Creation Application Entity</li><li>4.1.3 Sequencing of Real-Word Activities</li></ul> | 67<br>67 |
|    |      | 4.1.4 File Meta Information for Implementation Class and Version  | 67       |
|    | 4.2  | Application Entity Specifications   | 69       |
|    |      | 4.2.1 Offline-Media Application Entity Specification  | 69       |
|    |      | 4.2.1.1 File Meta Information for the Application Entity  | 69       |
|    |      | 4.2.1.2 Real-World Activities   | 69       |
|    |      | 4.2.1.2.1 Activity – Export to CD-R DVD   |          |
|    |      | 4.2.1.2.1.1 Media Storage Application Profiles  | 69       |
|    |      |   | 70       |
|    |      | 4.2.1.2.1.1.1 Options   | 70       |
|    |      | 4.2.1.2.2 Activity – Export to USB  | 70       |
|    |      | 4.2.1.2.2.1 Media Storage Application Profiles  | 71       |
|    |      | 421222 Madio Storage Application Due flag   | 71       |
|    |      | 4.2.1.2.2.2 Media Storage Application Profiles  | 72       |
|    | 4.3  | Augmented and Private Application Profiles  | 73       |
|    | 4.4  | Media Configuration   | 73       |
| 5  | Supp | port of Extended Character Sets   | 75       |
| 6  | Secu | arity   | 77       |
| Aŗ | pend | ix  | 81       |
| ٨  | IOD  | contents  | 81       |
| A  |      | Created SOP instances   | 81       |
|    | 11.1 | A.1.1 US Image IOD Modules  | 81       |
|    |      | A.1.2 US Multi-Frame Image IOD Module   | 81       |
|    |      | A.1.3 Encapsulated PDF IOD Module   | 82       |
|    |      | A.1.4 Common Modules  | 84       |
|    |      | A.1.5 Extra Modules   | 92       |
|    | A.2  | Used Fields in received IOD   | 94       |
|    | A.3  | Attribute Mapping   | 94       |
|    | A.4  | Coerced/Modified Fields   | 95       |
| В  | Data | Dictionary of Private Attributes  | 97       |
| _  | Dutt | Decidiary of Fifture Accidents  | ,,       |



## **List of Tables**

| 1.1  | Network Services   | iv |
|------|--|----|
| 1.2  | Media Services   | V  |
| 2.1  | Revision history   | 1  |
| 3.1  | SOP Classes for Storage AE   | 16 |
| 3.2  | DICOM Application Context for Storage AE                                   | 16 |
| 3.3  | Number of Associations as an Association Initiator for Storage AE          | 16 |
| 3.4  | Number of Associations as an Association Acceptor for Storage AE           | 17 |
| 3.5  | Asynchronous Nature as an Association Initiator for Storage AE             | 17 |
| 3.6  | DICOM Implementation Class and Version for Storage AE                      | 17 |
| 3.7  | Proposed Presentation Contexts for Activity Send instances                 | 19 |
| 3.8  | Proposed Presentation Contexts for AE and Storage Commitment SCU Activity  | 20 |
| 3.9  | Storage C-STORE response Status Handling Behavior                          | 21 |
| 3.10 | Storage Communication Failure Behavior                                     | 21 |
| 3.11 | Storage Commitment N-ACTION Response Status Handling Behavior              | 22 |
| 3.12 | Storage Commitment Communication Failure Behavior                          | 22 |
| 3.13 | Storage Commitment N-EVENT-REPORT behavior                                 | 23 |
| 3.14 | Storage Commitment N-EVENT-REPORT Response Status Reasons                  | 24 |
| 3.15 | Association Rejection Reasons  | 24 |
| 3.16 | Acceptable Presentation Contexts for Activity Receive Storage Commitment   |    |
|      | Response   | 25 |
| 3.17 | SOP Classes for AE Workflow  | 26 |
| 3.18 | DICOM Application Context for Workflow AE                                  | 27 |
| 3.19 | Number of Associations as an Association Initiator for Worflow AE          | 27 |
| 3.20 | Asynchronous Nature as an Association Initiator for Worflow AE             | 27 |
| 3.21 | DICOM Implementation Class and Version for Worflow AE                      | 28 |
| 3.22 | Proposed Presentation Contexts for Workflow AE and Worklist SCU Activity . | 28 |
| 3.23 | Modality Worklist C-FIND response status handling behavior                 | 30 |
|      | Modality Worklist Communication Failure Behavior                           | 31 |
|      | Worklist Request Identifier  | 33 |
|      | Proposed Presentation Contexts for Workflow AE and MPPS SCU Activity       | 36 |
| 3.28 | MPPS N-CREATE / N-SET Response Status Handling Behavior                    | 36 |
|      |  |    |



| 3.30 | MPPS N-Create / N-Set Request Identifier                                      | 40 |
|------|---|----|
| 3.29 | MPPS Communication Failure Behavior   | 41 |
| 3.31 | SOP Classes for AE Hardcopy   | 41 |
| 3.32 | DICOM Application Context for Hardcopy AE                                     | 41 |
| 3.33 | Number of Associations as an Association Initiator for Hardcopy AE            | 41 |
| 3.34 | Asynchronous Nature as an Association Initiator for Hardcopy AE               | 41 |
| 3.35 | DICOM Implementation Class and Version for Hardcopy AE                        | 41 |
| 3.36 | Proposed Presentation Contexts for Hardcopy AE and Print SCU Activity         | 43 |
| 3.37 | Number of Copies for Basic Film Session                                       | 44 |
| 3.38 | Basic Film Session SOP Class N-CREATE request attributes                      | 44 |
| 3.39 | Basic Film Box SOP Class N-CREATE attributes                                  | 45 |
| 3.40 | Basic Film Box SOP Class N-SET attributes                                     | 45 |
| 3.41 | Basic Grayscale Image Box SOP Class Request attributes                        | 46 |
| 3.42 | Basic Color Image Box SOP Class Request attributes                            | 47 |
| 3.43 | SOP Classes for AE Verification   | 47 |
| 3.44 | DICOM Application Context for Verification AE                                 | 48 |
| 3.45 | Number of Associations as an Association Initiator for Verification AE        | 48 |
| 3.46 | Asynchronous Nature as an Association Initiator for Verification AE           | 48 |
| 3.47 | DICOM Implementation Class and Version for Verification AE                    | 49 |
| 3.48 | Presentation Context Table for Verification SCU                               | 49 |
| 3.49 | SOP Classes for Storage SCP AE  | 49 |
| 3.50 | Maximum PDU size received as a SCP for Storage SCP                            | 50 |
|      | Number of Associations as a SCP for Storage SCP AE                            | 51 |
| 3.52 | DICOM Implementation Class and Version for Storage SCP AE                     | 51 |
| 3.53 | Acceptable Presentation Contexts for Storage SCP and receive storage request. | 53 |
|      | Acceptable Presentation Contexts for Storage SCP and receive Echo request     | 54 |
|      | Response Status for Storage SCP and Receive Storage Request                   | 55 |
|      | SOP Classes for AE Query/Retrieve   | 55 |
|      | DICOM Application Context for Query/Retrieve AE                               | 55 |
|      | Number of Associations as an Association Initiator for Query/Retrieve AE      | 56 |
| 3.59 | Asynchronous Nature as an Association Initiator for Query/Retrieve AE         | 56 |
|      | DICOM Implementation Class and Version for Query/Retrieve AE                  | 56 |
|      | Proposed Presentation Contexts for Activity Query Request                     | 57 |
|      | Study Root request identifier for Find SCU                                    | 58 |
|      | Response Status for Find SCU and Query Remote AE Request                      | 59 |
|      | Proposed Presentation Contexts for Activity Retrieve Exam Request             | 60 |
|      | Response Status for Move SCU and retrieve from Remote AE Request              | 61 |
|      | Supported System Management profiles  | 63 |
| 3.67 |   | 63 |
| 4.1  | DICOM Implementation Class and Version for DICOMDIR creation                  | 68 |
| 4.2  | Application Profiles, activities, and roles for Offline Media                 | 69 |
| 4.3  | Media Storage Application Profiles for CDR/DVD                                | 70 |
| 4.4  | IODs, SOP Classes and Transfer Syntaxes for the Offline media                 | 71 |
| 45   | IODs SOP Classes and Transfer Syntaxes for the Offline media                  | 73 |



| 5.1         | Supported Character Set  | 75 |
|-------------|--|----|
| <b>A</b> .1 | US Image IOD Modules   | 82 |
| A.2         | US Multi-Frame Image IOD Module                                | 83 |
| A.3         | Encapsulated PDF IOD Module                                    | 83 |
| A.4         | Patient Module Attributes of created SOP Instances             | 84 |
| A.5         | General Study Module of created SOP Instances                  | 85 |
| A.6         | Patient Study Module of created SOP Instances                  | 85 |
| A.7         | General Series Module of created SOP Instances                 | 86 |
| A.8         | Encapsulated Document Series Module of created SOP Instances   | 87 |
| A.9         | General Equipment Module of created SOP Instances              | 87 |
| A.10        | Enhanced General Equipment Module of created SOP Instances     | 87 |
| <b>A.11</b> | Device Module of created SOP Instances                         | 88 |
| A.12        | General Image Module of created SOP Instances                  | 88 |
|             | Image Pixel Module of created SOP Instances                    | 88 |
| A.14        | Contrast/Bolus Module of created SOP Instances                 | 89 |
| A.15        | Cine Module of created US Multi-frame SOP Instances            | 89 |
| A.16        | Multi-Frame Module of created US Multi-frame SOP Instances     | 89 |
| A.17        | US Region Calibration Module of created SOP Instances          | 89 |
| A.18        | US Image Module of created SOP Instances                       | 90 |
| A.19        | SC Equipment Module of created SOP Instances                   | 90 |
| A.20        | SOP Common Module of created SOP Instances                     | 91 |
|             | Encapsulated Document Module of created SOP Instances          | 91 |
| A.22        | Extra Module of created SOP Instances                          | 92 |
| A.23        | Extra Module of created SOP Instances for Encapsulated PDF IOD | 93 |
| A.24        | Attribute Mapping between Modality Worklist, Images and MPPS   | 95 |
| A.25        | De-Identified attributes                                       | 96 |
| R 1         | Data Dictionary of Private Attributes                          | 97 |



# **List of Figures**

| 3.1.1 | Application Data Flow   | 8  |
|-------|---|----|
| 3.1.2 | Sequencing Constraints - Send After Acquisition configuration | 13 |
| 3.1.3 | Sequencing Constraints - End of Exam configuration            | 15 |
| 3.2.1 | Sequencing of Activity - Send Images                          | 18 |
| 3.2.2 | Sequencing of Activity - Receive Storage Commitment Response  | 25 |
| 3.2.3 | Sequencing of Activity - Worklist SCU                         | 29 |
| 3.2.4 | Sequencing of Activity - MPPS SCU                             | 35 |
| 3.2.5 | Sequencing of Activity - Print SCU                            | 42 |
| 3.2.6 | Sequencing of Activity - CEcho SCU                            | 50 |
| 3.2.7 | Sequencing of Activity - Send Images                          | 52 |
| 4.1.1 | Application Data Flow for Media Storage                       | 68 |
|       |   |    |

## Chapter 2

## Introduction

### 2.1 Revision History

The revision history of this document is available on Table 2.1.

| <b>Document Version</b> | Date            | Author       | Description |
|-------------------------|-----------------|--------------|-------------|
| Version 01              | January 17 2012 | Damien LERAT | Creation    |
|                         |                 |              |             |
|                         |                 |              |             |

**Table 2.1:** Revision history

For any other information, or for the latest version of this document, please contact:

#### **SuperSonic Imagine**

DICOM and Connectivity Management Les Jardins de la Duranne - Bat. E & F 510, rue René Descartes

FRANCE - 13857 Aix-en-Provence Cedex E-mail: dicom@supersonicimagine.fr

Web site: http://www.supersonicimagine.fr/dicom

### 2.2 Audience

This document is written for the people that need to understand how Aixplorer will integrate into their healthcare facility. This includes both those responsible for overall imaging network policy and architecture, as well as integrators who need to have a detailed understanding of the DICOM features of the product. This document contains some basic DICOM definitions so that any reader may understand how this product implements DICOM features. However, integrators are expected to fully understand all the DICOM terminology, how the tables in this



document relate to the product's functionality, and how that functionality integrates with other devices that support compatible DICOM features.

### 2.3 Remarks

The scope of this DICOM Conformance Statement is to facilitate integration between Aixplorer and other DICOM products. The Conformance Statement should be read and understood in conjunction with the DICOM Standard. DICOM by itself does not guarantee interoperability. The Conformance Statement does, however, facilitate a first-level comparison for interoperability between different applications supporting compatible DICOM functionality.

This Conformance Statement is not supposed to replace validation with other DICOM equipment to ensure proper exchange of intended information. In fact, the user should be aware of the following important issues:

- The comparison of different Conformance Statements is just the first step towards assessing interconnectivity and interoperability between Aixplorer and other DICOM conformant equipment.
- Test procedures should be defined and executed to validate the required level of interoperability with specific compatible DICOM equipment, as established by the healthcare facility.
- The DICOM standard will evolve to meet the users' future requirements. SuperSonic Imagine is actively involved in developing the standard further and therefore reserves the right to make changes to its products or to discontinue its delivery.

### 2.4 Definitions, Terms and Abbreviations

Definitions, terms and abbreviations used in this document are defined within the different parts of the DICOM standard.

#### 2.4.1 Definitions

Informal definitions are provided for the following terms used in this Conformance Statement. The DICOM Standard is the authoritative source for formal definitions of these terms.

**Abstract Syntax**: the information agreed to be exchanged between applications, generally equivalent to a Service/Object Pair (SOP) Class. Examples: Verification SOP Class, Modality Worklist Information Model Find SOP Class, Computed Radiography Image Storage SOP Class.

**Application Entity** (**AE**): an end point of a DICOM information exchange, including the DICOM network or media interface software; *i.e.*, the software that sends or receives DICOM information objects or messages. A single device may have multiple *Application Entities*.

**Application Entity Title**: the externally known name of an *Application Entity*, used to identify a DICOM application to other DICOM applications on the network.



**Application Context**: The specification of the type of communication used between *Application Entities*. Example: DICOM network protocol.

**Association**: A network communication channel set up between *Application Entities*.

**Attribute**: a unit of information in an object definition; a data element identified by a *tag*. The information may be a complex data structure (Sequence), itself composed of lower level data elements. Examples: Patient ID (0010,0020), Accession Number (0008,0050), Photometric Interpretation (0028,0004), Procedure Code Sequence (0008,1032).

**Command**: A request to operate on information across a network.

**Command Element**: An encoding of a parameter of a command which conveys this parameter's value.

**Command Stream**: The result of encoding a set of DICOM *Command Elements* using the DI-COM encoding scheme.

**Conformance Statement**: A formal statement that describes a specific product implementation that uses the DICOM Standard. It specifies the *Service Classes*, *Information Objects*, and Communication Protocols supported by the implementation.

**Data Dictionary**: A registry of DICOM *Data Elements* which assigns a unique *tag*, a name, value characteristics, and semantics to each *Data Element*.

**Data Element**: A unit of information as defined by a single entry in the *Data Dictionary*.

**Data Set**: Exchanged information consisting of a structured set of *Attributes*. The value of each *Attribute* in a *Data Set* is expressed as a *Data Element*.

**Data Stream**: The result of encoding a *Data Set* using the DICOM encoding scheme (Data Element Numbers and representations as specified by the Data Dictionary).

**Information Object**: An abstraction of a real information entity (*e.g.*, CT Image, Structured Report, *etc.*) which is acted upon by one or more DICOM Commands.

**Information Object Class**: A formal description of an *Information Object* which includes a description of its purpose and the *Attributes* it possesses. It does not include values for these *Attributes*.

**Information Object Definition (IOD)**: the specified set of *Attributes* that comprise a type of data object; does not represent a specific instance of the data object, but rather a class of similar data objects that have the same properties. The *Attributes* may be specified as Mandatory (Type 1), Required but possibly unknown (Type 2), or Optional (Type 3), and there may be conditions associated with the use of an Attribute (Types 1C and 2C). Examples: MR Image IOD, CT Image IOD, Print Job IOD.

**Information Object Instance**: A representation of an occurrence of an real-world entity, which includes values for the *Attributes* of the *Information Object Class* to which the entity belongs.

**Joint Photographic Experts Group (JPEG)**: A set of standardized image compression techniques, available for use by DICOM applications.

**Media Application Profile**: The specification of DICOM *Information Objects* and encoding exchanged on removable media (*e.g.* CDs).

**Message**: A data unit of the Message Exchange Protocol exchanged between two cooperating DICOM Applications. A *Message* is composed of a *Command Stream* followed by an optional *Data Stream*.

**Module**: A set of *Attributes* within an *Information Object Definition* that are logically related to each other. Example: Patient Module includes Patient Name, Patient ID, Patient Birth Date, and Patient Sex.



**Negotiation**: First phase of *Association* establishment that allows *Application Entities* to agree on the types of data to be exchanged and how that data will be encoded.

**Presentation Context**: The set of DICOM network services used over an *Association*, as negotiated between *Application Entities*; includes *Abstract Syntaxes* and *Transfer Syntaxes*.

**Protocol Data Unit (PDU)**: A packet (piece) of a DICOM message sent across the network. Devices must specify the maximum size packet they can receive for DICOM messages.

**Security Profile**: A set of mechanisms, such as encryption, user authentication, or digital signatures, used by an *Application Entity* to ensure confidentiality, integrity, and/or availability of exchanged DICOM data.

**Service Class**: A structured description of a service which is supported by cooperating DICOM Applications using specific DICOM Commands acting on a specific class of *Information Object*.

**Service Class Provider (SCP)**: Role of an *Application Entity* that provides a DICOM network service; typically, a server that performs operations requested by another *Application Entity* (*Service Class User*). Examples: Picture Archiving and Communication System (image storage SCP, and image query/retrieve SCP), Radiology Information System (modality Worklist SCP).

**Service Class User (SCU)**: Role of an *Application Entity* that uses a DICOM network service; typically, a client. Examples: imaging modality (image storage SCU, and modality Worklist SCU), imaging workstation (image query/retrieve SCU).

**Service/Object Pair (SOP) Class**: The specification of the network or media transfer (service) of a particular type of data (object); the fundamental unit of DICOM interoperability specification. Examples: Ultrasound Image Storage Service, Basic Grayscale Print Management.

**Service/Object Pair (SOP) Instance**: An *Information Object*; a specific occurrence of information exchanged in a *SOP Class*. Examples: a specific x-ray image.

**Tag**: a 32-bit identifier for a data element, represented as a pair of four digit hexadecimal numbers, the "group" and the "element". If the "group" number is odd, the tag is for a private (manufacturer-specific) *Data Element*. Examples: (0010,0020) [Patient ID], (07FE,0010) [Pixel Data], (0019,0210) [Private Data Element].

**Transfer Syntax**: The encoding used for exchange of DICOM *Information Objects* and *Messages*. Examples: JPEG compressed (images), little Endian explicit value representation.

**Unique Identifier (UID)**: A globally unique "dotted decimal" string that identifies a specific object; an ISO-8824 Object Identifier. Examples: Study Instance UID, SOP Class UID, SOP Instance UID.

**Value Representation (VR)**: The format type of an individual DICOM data element, such as text, an integer, a person's name, or a code. DICOM information objects can be transmitted with either explicit identification of the type of each data element (Explicit VR), or without explicit identification (Implicit VR); with Implicit VR, the receiving application must use a DICOM data dictionary to look up the format of each data element.

#### 2.4.2 Basics of DICOM communication

This section describes terminology used in this Conformance Statement for the non-specialist. The key terms used in the *Conformance Statement* are highlighted in *italics* below. This sec-



tion is not a substitute for training about DICOM, and it makes many simplifications about the meanings of DICOM terms.

Two Application Entities (devices) that want to communicate with each other over a network using DICOM protocol must first agree on several things during an initial network "handshake". One of the two devices must initiate an Association (a connection to the other device), and ask if specific services, information, and encoding can be supported by the other device (Negotiation). DICOM specifies a number of network services and types of Information Objects, each of which is called an Abstract Syntax for the Negotiation. DICOM also specifies a variety of methods for encoding data, denoted Transfer Syntaxes. The Negotiation allows the initiating Application Entity to propose combinations of Abstract Syntax and Transfer Syntax to be used on the Association; these combinations are called Presentation Contexts. The receiving Application Entity accepts the Presentation Contexts it supports.

For each *Presentation Context*, the *Association Negotiation* also allows the devices to agree on *Roles* – which one is the *Service Class User* (SCU - client) and which is the *Service Class Provider* (SCP - server). Normally the device initiating the connection is the SCU, *i.e.*, the client system calls the server, but not always.

The Association Negotiation finally enables exchange of maximum network packet (PDU) size, security information, and network service options (called Extended Negotiation information).

The Application Entities, having negotiated the Association parameters, may now commence exchanging data. Common data exchanges include queries for Worklists and lists of stored images, transfer of image objects and analyses (structured reports), and sending images to film printers. Each exchangeable unit of data is formatted by the sender in accordance with the appropriate Information Object Definition, and sent using the negotiated Transfer Syntax. There is a Default Transfer Syntax that all systems must accept, but it may not be the most efficient for some use cases. Each transfer is explicitly acknowledged by the receiver with a Response Status indicating success, failure, or that query or retrieve operations are still in process.

Two Application Entities may also communicate with each other by exchanging media (such as a CD-R). Since there is no Association Negotiation possible, they both use aMedia Application Profile that specifies "pre-negotiated" exchange media format, Abstract Syntax, and Transfer Syntax.

#### 2.4.3 Abbreviations and terms

**ACR**: American College of Radiology

AE: Application Entity
AET: Application Entity Title
CD-R: Compact Disk Recordable

**DHCP**: Dynamic Host Configuration Protocol

**DICOM**: Digital Imaging and Communications in Medicine

**DNS**: Domain Name System

FSC: File-Set Creator FSU: File-Set Updater FSR: File-Set Reader



HIS: Hospital Information System HL7: Health Level 7 Standard

**IHE**: Integrating the Healthcare Enterprise

IOD: Information Object DefinitionIPv4: Internet Protocol version 4IPv6: Internet Protocol version 6

**ISO:** International Organization for Standards

JPEG: Joint Photographic Experts Group
MPEG: Moving Picture Experts Group
MPPG: Model for Particular Programmed Programme

MPPS: Modality Performed Procedure StepMTU: Maximum Transmission Unit (IP)

**MWL**: Modality Worklist

**NEMA**: National Electrical Manufacturers Association

O Optional (Key Attribute)

**OSI**: Open Systems Interconnection

**PACS**: Picture Archiving and Communication System

PDE: Patient Data Entry PDU: Protocol Data Unit R Required (Key Attribute)

RIS: Radiology Information System SPS: Scheduled Procedure Step

SC: Secondary Capture
SR: Structured Reporting
SCP: Service Class Provider
SCU: Service Class User
SOP: Service-Object Pair

SPS: Scheduled Procedure Step SR: Structured Reporting

TCP/IP: Protocol Transmission Control Protocol/Internet

U Unique (Key Attribute)
UID: Unique Identifier
UL: Upper Layer
US: Ultrasound

**US MF**: Ultrasound Multi-Frame **VR**: Value Representation

### 2.5 References

**NEMA PS3** Digital Imaging and Communications in Medicine (DICOM) Standard, available free at <a href="http://medical.nema.org/">http://medical.nema.org/</a>

User's Guide SSIP01154-04C - Aixplorer V4 User's Guide US or SSIP01123-04C - Aixplorer V4 User's Guide EN

## Chapter 3

## Networking

### 3.1 Implementation Model

Aixplorer is implemented in six Application entities. Figure 3.1.1 on the next page illustrates the Aixplorer *Application Entities* (AE), (in the boxes) and relationships between user invoked activities (in the circles at the left of the AE) and the DICOM services (depicted in the circles at the right of the AE). Exam data are sent to all selected Store and Print destinations simultaneously in accordance with system configuration of "Send After Acquisition" or at "End of Exam" or Manual. Worklist queries are executed either manually or automatically. Modality Performed Procedure Step (MPPS) messages are send at exam opening and closing. Query/Retrieve requests are executed either manually or automatically and selected instance are pushed to the local storage and added to the local database.

### 3.1.1 Application Data flow

#### **3.1.1.1** Storage

Aixplorer sends single and multi-frame ultrasound images and PDF reports to one or several remote AEs. Acquisition of images is associated with the local real-world activities "Save Clip" for multi-frame images and "Save Image" for single frame images. Sending or exporting of images depends on user configuration, either "Send After Acquisition" or "End of Exam" (when "End of Exam" button is pressed), or Manual. PDF reports creation are associated with the real world activities "Report". Sending or exporting of reports also depends on user configuration, either "End of Exam" (when "End of Exam" button is pressed), or Manual.

For either "Send After Acquisition" or "End of Exam", or manual mode, each remote AE can be individually configured to accept or reject single frame images, multi-frames images, or PDF report.

Please refer to the user's guide for configuration and use of DICOM Storage.

#### **3.1.1.2** Worklist

Aixplorer queries Worklist information from remote AE. It is associated with the local real-world activities "Refresh" or automatic refresh (at a user configured refresh rate). When either



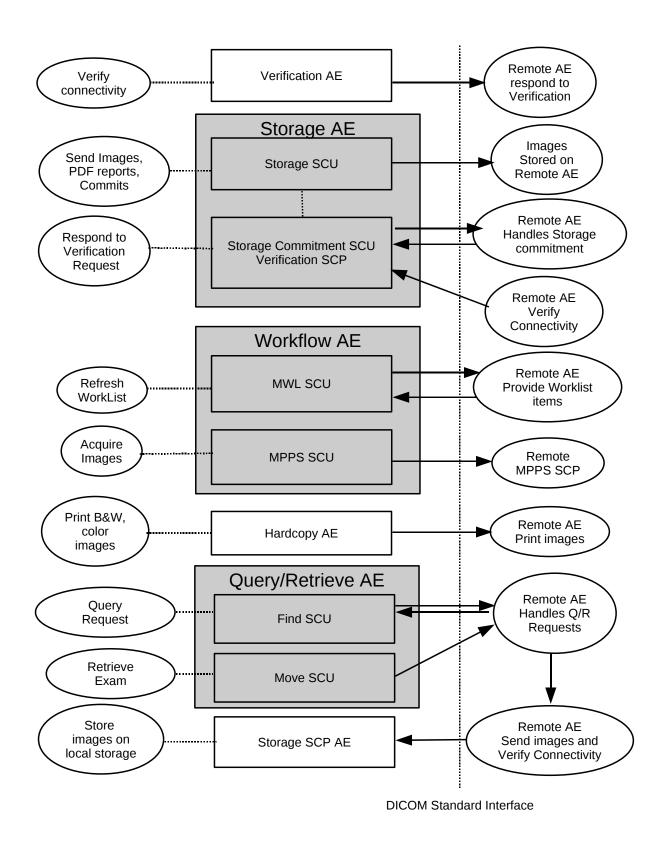


Figure 3.1.1: Application Data Flow



the "Refresh" or automatic refresh are performed, Aixplorer queries a remote AE for Worklist items that provides the set of Worklist items matching the query request.

Please refer to the user's guide for configuration and use of DICOM Worklist.

#### **3.1.1.3** Modality Performed Procedure Step

Aixplorer sends Modality Performed Procedure Step message to remote AE. Messages are send automatically at exam opening and closing. Exam is said to be opened when patient information have been filled either automatically by selecting a patient in the Worklist or manually and a first image have been acquired. In this case, the message is send with the "In-Progress" Status. Exam is closed with the status "completed" by either pressing the "End of Exam" button located on the control panel or by pressing "new patient" on the touch screen. A third way to close an exam is to press the "Cancel Exam" button on the touch screen. A "discontinued" message status is then sent.

Please refer to the user's guide for configuration and use of DICOM Modality Performed Procedure Step.

#### 3.1.1.4 Verification

Aixplorer initiates a connection with a remote AE, posts a Verification request and closes the connection. It also responds to incoming Verification requests (for service use).

#### 3.1.1.5 Print Images

Aixplorer sends single images to one or several remote AEs (Printer or Print Server). Acquisition of images is associated with the local real-world activities "Save Image". Printing of images depends on user configuration, either "Send After Acquisition" or "End of Exam" (when "End of Exam" button is pressed), or Manual.

For either "Send After Acquisition" or "End of Exam", or manual mode, each remote AE can be individually configured to send fully rendered pages already containing the user's selected formatting choices.

Please refer to the user's guide for configuration and use of DICOM Printing.

#### 3.1.1.6 Storage commitment

Aixplorer sends single and multi-frame images and PDF reports to one or several remote AEs. Acquisition of images is associated with the local real-world activities "Save Clip" for multi-frame images and "Save Image" for single frame images. Sending or exporting of images depends on user configuration, either "Send After Acquisition" or "End of Exam" (when "End of Exam" button is pressed), or Manual. PDF reports creation are associated with the real world activities "Report". Sending or exporting of reports also depends on user configuration, either "End of Exam" (when "End of Exam" button is pressed), or Manual.

For either "Send After Acquisition", "End of Exam", or manual mode, each remote AE can be individually configured to accept or reject single frame images, multi-frame images, and PDF report.

The Storage AE will request Storage Commitment and if a commitment is successfully obtained



will record this information in the local database.

Please refer to the user's guide for configuration and use of DICOM Storage Commitment.

#### 3.1.1.7 Query/Retrieve

Aixplorer queries remote AE's for lists of studies and series matching user's request. If a selection of series is requested for retrieval, then an association is established to a remote query/retrieve AE and a move order is sent in destination to Aixplorer's local storage SCP. *Please refer to the user's guide for configuration and use of DICOM Query/Retrieve.* 

#### 3.1.1.8 Storage SCP

Storage SCP receives incoming images. This images may be unsolicited instances send by any remote Application Entities or may be instances requested thanks to the Query/Retrieve interface.

Please refer to the user's guide for configuration and use of DICOM Query/Retrieve.

#### 3.1.2 Functional Definitions of Aixplorer Application Entities

As an acquisition modality, Aixplorer mainly act as a SCU and connects to other DICOM applications. However, if Query/Retrieve option is enabled, then Aixplorer accept incoming storage request as a store SCP. Moreover, conceptually the network services may be modeled as separate AEs, but in fact MWL SCU, MPPS SCU, image storage SCU, storage commitment SCU and print SCU share a single (configurable) AE Title.

#### 3.1.2.1 Verification Service as both SCU and SCP

Aixplorer can initiate associations with Presentation Contexts for the Verification service SOP class. It will send a C-ECHO request to another DICOM application and wait for a response to complete the verification. Moreover Aixplorer will answer to any C-ECHO request coming from other DICOM application.

#### 3.1.2.2 Basic Modality Worklist Management Service as SCU

Aixplorer uses the Basic Worklist Management service to get required information to build its DICOM datasets.

It establishes one association with the remote Worklist SCP, performs a Find request, waits for responses, and then releases the association. During receiving, the Worklist response items are counted and the query processing is canceled if the configurable limit of items is reached. The results will be displayed in a separate list, which will be cleared with the next Worklist update.

#### 3.1.2.3 Modality Performed Procedure Step Management Service as SCU

Aixplorer establishes one association with the remote MPPS SCP, send a N-Set or N-Create message, waits for responses, and then releases the association.



#### 3.1.2.4 Image Storage Service as SCU

The existence of a send-job queue entry with associated network destination will activate the Storage AE. An association request is sent to the destination AE and upon successful negotiation of a Presentation Context the image transfer is started. If the association cannot be opened, the related send-job is set to an error state with an error message. Aixplorer will try two other times to initiate another association with 20 seconds between each retry. If send-job is still failing then the job is automatically paused and a notification icon is displayed in the notification panel. The number of retry and the idle period between each retry are both configurable in the set up.

#### 3.1.2.5 Storage Commitment Service as SCU

Aixplorer uses the Storage Commitment service to check that a commitment is taken by the server receiving the stored images. After a Storage operation, Aixplorer establish one association with the remote Storage Commitment SCP, performs a Store Commit request, and then releases the association. The answer is waited for another association started by the Storage Commitment SCP. An automatic deletion mechanism, triggered off upon reception of commitment message, can be activated.

#### 3.1.2.6 Basic Print Service as SCU

The existence of a print-job in the print queue will activate the Hardcopy AE. An association is established with the printer. If the printer is operating normally, the film sheets described within the print-job will be printed. If the printer is not operating normally, Aixplorer will try to send again the print-job two other times to initiate another association with 20 seconds between each retry. If print-job is still failing then the job is automatically paused and a notification icon is displayed in the notification panel.

The number of retry and the idle period between each retry are both configurable in the set up.

#### 3.1.2.7 Query/Retrieve Service as SCU

Aixplorer uses the Query/Retrieve service as a SCU to query a remote AE. Query/Retrieve service can be decomposed in two basic tasks:

- first FIND requests or queries are executed on a remote AE to perform a match of all the keys specified in the request against the information it possesses. All queries are performed recursively from the study through the series levels until all matching series have been listed. The query keys are patient's name, patient id, accession number, study date, modality.
- then, eventually, a MOVE order is sent to the remote AE to move a list of series on Aixplorer local storage SCP.

There are two different ways to start Query requests. If the automatic query settings is activated then queries are automatically performed at exam creation. Queries can also be performed manually when the "Q/R" hard button on the control panel is pushed. If the automatic retrieve settings is activated or when a list of series is manually selected, a move request is sent.



#### 3.1.2.8 Storage SCP

If Query/retrieve option is enabled, Aixplorer use the Storage Service Class to accept association from any SCU. Storage Service waits in the background for unsolicited or requested instances sent by remote AE. It will accept any associations with Presentation Contexts for SOP Classes of the Storage Service Class or Verification service class, and will store the received instances to the local database where they may subsequently be listed and viewed through the Query/Retrieve user interface.

### 3.1.3 Sequencing of Real-World Activities

On Aixplorer, images can be pushed on a remote Print, Store, Store commit server in three ways: "after acquisition", "on End of Exam", and "manually". It is possible to configure individually each server. Moreover, at any time, during an exam or not, it is possible to start a query or retrieve a list of series.

#### 3.1.3.1 Sequencing of Real-World Activities - Send After Acquisition

Under normal scheduled workflow conditions the sequencing constraints illustrated in Figure 3.1.2 on the facing page apply:

- 1. Query Worklist
- 2. Receive Worklist
- 3. Start acquisition and create MPPS with "IN-PROGRESS" status
- 4. Acquire and Store image
- 5. Request a Storage Commitment (if any Store Commit is configured)
- 6. Print acquired images on film (if film sheet is full)
- 7. Send MPPS with "DISCONTINUED" status (if "Cancel Exam" is pressed)
- 8. or Send MPPS with "COMPLETED" status (if "End of Exam" is pressed)
- 9. Print remaining images on film
- 10. Store pdf report
- 11. Wait and accept commitment response(s)

Other workflow situations (*e.g.* unscheduled procedure) will have other sequencing constraints. Printing could be omitted completely if no printer is connected or hardcopies are not required.



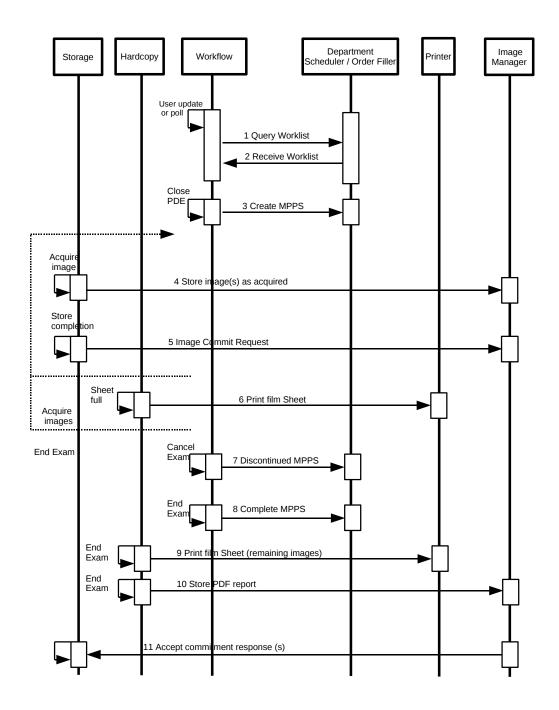


Figure 3.1.2: Sequencing Constraints - Send After Acquisition configuration



#### 3.1.3.2 Sequencing of Real-World Activities - End of Exam

Under normal scheduled workflow conditions the sequencing constraints illustrated in Figure 3.1.3 on the next page apply:

- 1. Query Worklist
- 2. Receive Worklist
- 3. Start acquisition and create MPPS with "IN-PROGRESS" status
- 4. Send MPPS with "DISCONTINUED" status (if "Cancel Exam" is pressed)
- 5. or Send MPPS with "COMPLETED" status (if "End of Exam" is pressed)
- 6. Store acquired images and pdf report
- 7. Print acquired images on film
- 8. Request a Storage Commitment (if any Store Commit is configured)
- 9. Wait and accept commitment response(s)

Other workflow situations (e.g. unscheduled procedure) will have other sequencing constraints. Printing could be omitted completely if no printer is connected or hardcopies are not required.

#### 3.1.3.3 Sequencing of Real-World Activities - Query/Retrieve

If "Automatic Query" setting is activated, then Aixplorer will send automatically queries to a remote server. The keys for the query are Patient's Name and/or Patient ID and/or Accession Number. The queries are send after the first image acquisition. If "automatic retrieve" setting is activated, Aixplorer will retrieve automatically the latest study. Otherwise, manual queries can be started at anytime, with or without any active exam.

### 3.2 Application Entity Specifications

### **3.2.1** Storage SCU Application Entity Specification

#### **3.2.1.1 SOP Classes**

The Aixplorer's Storage SCU AE provides Standard Conformance to the DICOM 3.0 SOP Classes described in Table 3.1 on page 16.

#### 3.2.1.2 Association Policies

#### 3.2.1.2.1 General

As illustrated in Table 3.2 on page 16, the DICOM 3.0 standard Application context is always specified for each association.



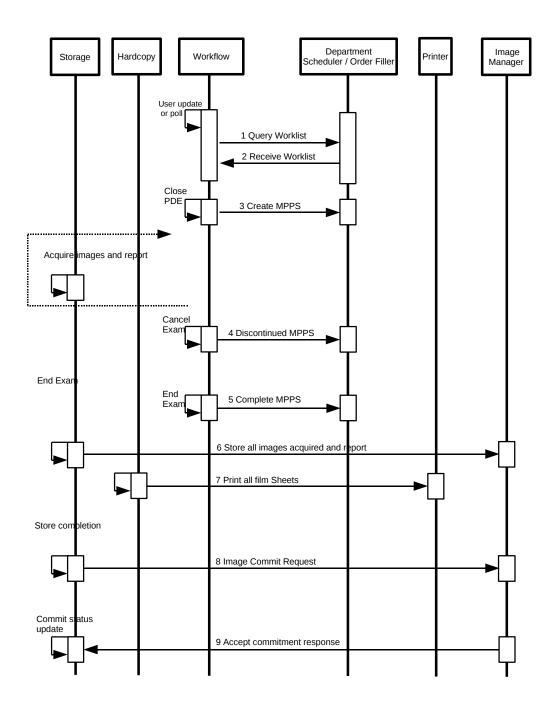


Figure 3.1.3: Sequencing Constraints - End of Exam configuration



| SOP Class Name                         | SOP Class UID                 | SCU | SCP |
|--|-------------------------------|-----|-----|
| US Image Storage                       | 1.2.840.10008.5.1.4.1.1.6.1   | Yes | No  |
| US Multi-Frame Image Storage           | 1.2.840.10008.5.1.4.1.1.3.1   | Yes | No  |
| Encapsulated PDF Storage               | 1.2.840.10008.5.1.4.1.1.104.1 | Yes | No  |
| (Retired) US Image Storage             | 1.2.840.10008.5.1.4.1.1.6     | Yes | No  |
| (Retired) US Multi-Frame Image Storage | 1.2.840.10008.5.1.4.1.1.3     | Yes | No  |

**Table 3.1:** *SOP Classes for Storage AE* 

**Table 3.2:** DICOM Application Context for Storage AE

#### 3.2.1.2.2 Number of Associations

The Storage AE may initiates one Association at a time (see Table 3.3) for each destination to which a transfer request is being processed in the active job queue list. Only one job will be active at a time, the other remains:

- pending until the active job is completed or failed,
- paused until they are resumed.

| Maximum number of simultaneous Associations | 1 |
|---|---|

**Table 3.3:** Number of Associations as an Association Initiator for Storage AE

The Storage AE may accept an unlimited number of association (Table 3.4 on the next page) to receive N-EVENT-REPORT notifications for the Storage Commitment Push Model SOP Class and C-ECHO requests for the Verification service SOP Class.

#### 3.2.1.2.3 Asynchronous Nature

As illustrated in Table 3.5 on the facing page, The Storage AE does not support asynchronous communication (multiple outstanding transactions over a single Association).

#### **3.2.1.2.4** Implementation Identifying Information

The implementation information for the Storage Application Entity is described in Table 3.6 on the next page.

#### 3.2.1.3 Association Initiation Policy

#### 3.2.1.3.1 Description and Sequencing of Activity Send Instances

As described in section 3.1.1.1 on page 7, a user can manually select instances from Review Mode and request them to be sent to multiple destinations. Each request is forwarded to the



 Table 3.4:
 Number of Associations as an Association Acceptor for Storage AE

| Maximum number of outstanding asynchronous transactions 0 | 0 |
|---|---|
|---|---|

**Table 3.5:** Asynchronous Nature as an Association Initiator for Storage AE

"DICOM Store" job queue and processed individually if the "group exportation" option is active (default). Otherwise a job per instance will be created. When the "Send After Acquisition" or "Send on End of Exam" option are active, each acquired instances will be forwarded to the "DICOM Store" job queue for a pre-configured list of target destinations. It can be configured which type of instances (still images, clips, PDF reports) will be accepted by each destination. The Storage AE is invoked by the job list interface that is responsible for processing network archival tasks. The job consists of data describing the instances marked for storage and the destination. An internal daemon process triggered by a job for a specific Storage destination initiates a C-STORE request to store instances. If the process successfully establishes an Association to a remote Application Entity, it will transfer each instance one after another via the open Association. Status of the transfer is reported through the job list interface. Only one Storage job will be active at a time. If the C-STORE Response from the remote Application contains a status other than Success or Warning, the Association is aborted and the related Job is switched to a failed state. It will be restarted automatically later.

The Storage AE attempts to initiate a new Association in order to issue a C-STORE request. If the job contains multiple instances then multiple C-STORE requests will be issued over the same Association. If the Remote AE is configured as an archive device, after all instances have been successfully sent, a Storage Commitment request is issued. This Storage Commitment request will be sent over a separate association. Aixplorer will open a separate association for this, send a N-ACTION request to the server and wait for the N-ACTION response on this association. Aixplorer then releases this association, without expecting any N-EVENT-REPORT message. Aixplorer expects N-EVENT-REPORTS messages to be sent over a separate association initiated by the Storage Commitment SCP server.

A possible sequence of interactions between Storage AE and an Image Manager is illustrated in Figure 3.2.1 on the next page :

- 1. The Storage AE opens an association with the Image Manager,
- 2. Acquired image(s) is transmitted to the Image Manager using a C-STORE request and the Image Manager replies with a C-STORE response (status success),

| Implementation Class UID    | 1.2.250.1.59.3.0.3.5.3 |
|-----------------------------|------------------------|
| Implementation Version Name | ETIAM_DCMTK_353        |

**Table 3.6:** DICOM Implementation Class and Version for Storage AE



- 3. The Storage AE closes the association with the Image Manager,
- 4. The Storage AE opens an association with the Image Manager,
- 5. A Store Commitment is requested,
- 6. The Storage AE closes the association with the Image Manager.

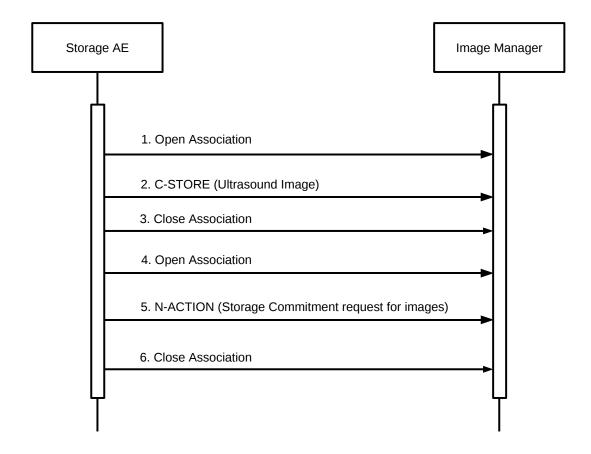


Figure 3.2.1: Sequencing of Activity - Send Images

# **3.2.1.3.2** Proposed Presentation Contexts

Each time an association is initiated, the Association Initiator proposes a number of Presentation Contexts to be used on that association. The Presentation Contexts proposed by Aixplorer for a C-Store service are defined in Table 3.7 on the facing page.

Presentation Contexts for Retired SOP Class will only be proposed if Aixplorer has been configured to send instances with the retired SOP Class. If a remote AE is configured as a Store Commit server, Aixplorer will propose Presentation Contexts as shown in Table 3.8 on page 20 for the second association.



| Presentation Context Table |   |  |                         |      |             |  |
|----------------------------|---|--|-------------------------|------|-------------|--|
| Ab                         | Abstract Syntax Transfer Syntax Role External |  |                         |      |             |  |
| Name                       | UID   | Name   | UID                     | Kole | Negotiation |  |
|                            |   | Implicit VR Little Endian  | 1.2.840.10008.1.2       | SCU  | NONE        |  |
| Ultrasound                 |   | Explicit VR Little Endian  | 1.2.840.10008.1.2.1     | SCU  | NONE        |  |
| Image                      | 1.2.840.10008.5.1.4.1.1.6.1                   | Explicit VR Big Endian   | 1.2.840.10008.1.2.2     | SCU  | NONE        |  |
| Storage                    | 1.2.040.10008.3.1.4.1.1.0.1                   | JPEG Baseline : Default Trans-<br>fer Syntax for Lossy JPEG 8<br>Bit Image Compression | 1.2.840.10008.1.2.4.50  | SCU  | NONE        |  |
|                            |   | JPEG Lossless Compressed   | 1.2.840.10008.1.2.4.70  | SCU  | NONE        |  |
|                            |   | Implicit VR Little Endian  | 1.2.840.10008.1.2       | SCU  | NONE        |  |
| Ultrasound                 |   | Explicit VR Little Endian  | 1.2.840.10008.1.2.1     | SCU  | NONE        |  |
| Multi-                     |   | Explicit VR Big Endian   | 1.2.840.10008.1.2.2     | SCU  | NONE        |  |
| Frame<br>Image<br>Storage  | 1.2.840.10008.5.1.4.1.1.3.1                   | JPEG Baseline : Default Trans-<br>fer Syntax for Lossy JPEG 8<br>Bit Image Compression | 1.2.840.10008.1.2.4.50  | SCU  | NONE        |  |
|                            |   | JPEG Lossless Compressed   | 1.2.840.10008.1.2.4.70  | SCU  | NONE        |  |
|                            |   | MPEG2 Main Profile @ Main<br>Level   | 1.2.840.10008.1.2.4.100 | SCU  | NONE        |  |
|                            |   | Implicit VR Little Endian  | 1.2.840.10008.1.2       | SCU  | NONE        |  |
| (Retired)                  |   | Explicit VR Little Endian  | 1.2.840.10008.1.2.1     | SCU  | NONE        |  |
| Ultrasound                 |   | Explicit VR Big Endian   | 1.2.840.10008.1.2.2     | SCU  | NONE        |  |
| Image<br>Storage           | 1.2.840.10008.5.1.4.1.1.6                     | JPEG Baseline : Default Trans-<br>fer Syntax for Lossy JPEG 8<br>Bit Image Compression | 1.2.840.10008.1.2.4.50  | SCU  | NONE        |  |
|                            |   | JPEG Lossless Compressed   | 1.2.840.10008.1.2.4.70  | SCU  | NONE        |  |
| (Retired)                  |   | Implicit VR Little Endian  | 1.2.840.10008.1.2       | SCU  | NONE        |  |
| Ultrasound                 |   | Explicit VR Little Endian  | 1.2.840.10008.1.2.1     | SCU  | NONE        |  |
| Multi-                     |   | Explicit VR Big Endian   | 1.2.840.10008.1.2.2     | SCU  | NONE        |  |
| Frame<br>Image             | 1.2.840.10008.5.1.4.1.1.3                     | JPEG Baseline : Default Trans-<br>fer Syntax for Lossy JPEG 8<br>Bit Image Compression | 1.2.840.10008.1.2.4.50  | SCU  | NONE        |  |
| Storage                    |   | JPEG Lossless Compressed 1.2.840.10008.1.2.4.70  |                         | SCU  | NONE        |  |
|                            |   | MPEG2 Main Profile @ Main<br>Level   | 1.2.840.10008.1.2.4.100 | SCU  | NONE        |  |
| Encapsu-                   |   | Implicit VR Little Endian  | 1.2.840.10008.1.2       | SCU  | NONE        |  |
| lated PDF                  | 1 2 940 10009 5 1 4 1 1 104 1                 | Explicit VR Little Endian  | 1.2.840.10008.1.2.1     | SCU  | NONE        |  |
| Storage                    | 1.2.840.10008.5.1.4.1.1.104.1                 | Explicit VR Big Endian   | 1.2.840.10008.1.2.2     | SCU  | NONE        |  |

 Table 3.7: Proposed Presentation Contexts for Activity Send instances



|                    | Presentation Context Table |                           |                     |      |             |  |  |
|--------------------|----------------------------|---------------------------|---------------------|------|-------------|--|--|
| Ab                 | stract Syntax              | Transfer Syntax           |                     | Role | Extended    |  |  |
| Name               | UID                        | Name UID                  |                     | Kole | Negotiation |  |  |
| Storage<br>Commit- |                            | Implicit VR Little Endian | 1.2.840.10008.1.2   | SCU  | NONE        |  |  |
| ment Push<br>Model | 1.2.840.10008.1.20.1       | Explicit VR Little Endian | 1.2.840.10008.1.2.1 | SCU  | NONE        |  |  |

**Table 3.8:** Proposed Presentation Contexts for AE and Storage Commitment SCU Activity

#### 3.2.1.3.3 SOP Specific Conformance for Storage SOP Class

Aixplorer applies the following rules for its proposed presentation contexts:

- All uncompressed transfer syntaxes are proposed for Storage operations,
- If an image is encoded, its corresponding native transfer syntax is also proposed, and will be preferred by the SCU if both compressed and uncompressed transfer syntaxes are accepted by the SCP,
- If the SCP does not accept encoded transfer syntaxes, Aixplorer will uncompress the related images on the fly.

The DICOM images created by Aixplorer conform to the DICOM IOD definitions (Standard extended IODs). They don't contain any additional private elements.

The DICOM Encapsulated PDF instances created by Aixplorer conform to the DICOM Encapsulated PDF IOD (Standard extended IODs). They don't contain any additional private elements.

Structure of created instances is described in Annex A.1 on page 81.

The behavior of Storage AE when encountering status codes in a C-STORE response is summarized in the Table 3.9 on the next page. A failed Job will be automatically restarted. The delay between resending failed jobs and the number of retries is configurable. If a job keeps failing and reach the number of retries then it will be reschedule at the end of the queue.

The behavior of Storage AE during communication failure is summarized in the Table 3.10 on the facing page.

# 3.2.1.3.4 SOP Specific Conformance for Storage Commitment SOP Class

#### **3.2.1.3.4.1** Storage Commitment Operations (N-ACTION)

The Storage AE will request storage commitment for encapsulated PDF, US single and multi-frame images if the Remote AE is configured as an archive device with storage commitment facilities and a presentation context for the Storage Commitment Push Model has been accepted. The Storage AE will consider that encapsulated PDF, or US single and multi frame images are not committed until a N-EVENT-REPORT is received for the Transaction UID. The number of committed files per exam is available in "Patient Directory" window. The Storage AE does not



| Service<br>Status | Further Meaning                                  | Error<br>Code          | Behavior  |
|-------------------|--|------------------------|---|
| Success           | Success  | 0000                   | The SCP has successfully stored the SOP Instance. If all SOP Instances in a send job have status success then the job is marked as complete.  |
| Refused           | Out of Resource                                  | A700-<br>A7FF          | The Association is aborted using A-ABORT and the send job is marked as failed. The status meaning is logged and the job failure is reported to the user via the job control application. This is a transient failure. |
| Error             | Data Set does not match SOP Class                | A900-<br>A9FF          | The Association is aborted using A-ABORT and the send job is marked as failed. The status meaning is logged and the job failure is reported to the user via the job control application.                              |
|                   | Cannot Under-<br>stand                           | C000-<br>CFFF          | The Association is aborted using A-ABORT and the send job is marked as failed. The status meaning is logged and the job failure is reported to the user via the job control application.                              |
| Warning           | Coercion of Data elements                        | B000                   | Image transmission is considered successful but the status meaning is logged.   |
| warming           | Elements Data Set<br>does not match<br>SOP Class | B007                   | Image transmission is considered successful but the status meaning is logged.   |
|                   | Elements Discarded                               | B006                   | Image transmission is considered successful but the status meaning is logged.   |
| *                 | *  | Any other status code. | The Association is aborted using A-ABORT and the send job is marked as failed. The status code is logged and the job failure is reported to the user via the job control application.                                 |

 Table 3.9: Storage C-STORE response Status Handling Behavior

| Exception                  | Behavior   |
|----------------------------|--|
|                            | The Association is aborted using A-ABORT and the send          |
| Timeout                    | job is marked as failed. The reason is logged and the job      |
|                            | failure is reported to the user via the job control interface. |
| Association abouted by the | The send job is marked as failed. The reason is logged and     |
| Association aborted by the | the job failure is reported to the user via the job control    |
| SCP or network layers      | interface.   |

 Table 3.10: Storage Communication Failure Behavior



send the optional Storage Media FileSet ID & UID attributes or the Referenced Study Component Sequence Attribute in the N-ACTION.

The behavior of Storage AE when encountering status codes in a N-ACTION response is summarized in Table 3.11.

The behavior of Storage AE during communication failure is summarized in Table 3.12.

| Service<br>Status | Further Meaning | Error<br>Code          | Behavior  |
|-------------------|-----------------|------------------------|---|
| Success           | Success         | 0000                   | The request for storage commitment is considered successfully sent.   |
| *                 | *               | Any other status code. | The Association is aborted using A-ABORT and the request for storage commitment is marked as failed. The status meaning is logged and reported to the user. |

**Table 3.11:** Storage Commitment N-ACTION Response Status Handling Behavior

| Exception                  | Behavior   |
|----------------------------|--|
|                            | The Association is aborted using A-ABORT and the send            |
| Timeout                    | job is marked as failed. The reason is logged and the job        |
|                            | failure is reported to the user via the job control application. |
| Association aborted by the | The send job is marked as failed. The reason is logged and       |
| 1                          | the job failure is reported to the user via the job control      |
| SCP or network layers      | application.   |

**Table 3.12:** Storage Commitment Communication Failure Behavior

# **3.2.1.3.4.2** Storage Commitment Notifications (N-EVENT-REPORT)

The Storage AE is capable of receiving a N-EVENT-REPORT notification if it has successfully negotiated a Presentation Context for the Storage Commitment Push Model. However, such notifications are never expected on the same association as the one used to convey the N-ACTION request. The behavior of Storage AE when receiving Event Types within the N-EVENT-REPORT is summarized in Table 3.13 on the next page.

The reasons for returning specific status codes in a N-EVENT-REPORT response are summarized in the Table 3.14 on page 24.

# 3.2.1.4 Association Acceptance Policy

# **3.2.1.4.1** Activity - Receive Storage Commitment Response



| Event Type<br>Name   | Event<br>Type<br>ID | Behavior  |
|--|---------------------|---|
| Storage<br>Commitment<br>Request<br>Successful                     | 1                   | The Referenced SOP Instances under Referenced SOP Sequence (0008,1199) are marked within the database and PDE window as "Committed" Successfully. Studies with all their instances marked as "Committed" are candidates for "Automatic Deletion after Commit" from the local database. Studies will not be deleted if they are marked with a lock flag.   |
| Storage<br>Commitment<br>Request<br>Complete-<br>Failures<br>Exist | 2                   | The Referenced SOP Instances under Referenced SOP Sequence (0008,1199) are treated in the same way as in the success case (Event Type 1). The Referenced SOP Instances under Failed SOP Sequence (0008,1198) are marked within the database as "Not Committed". The Failure Reasons are logged and the job failure is reported to the user via the job control application. A send job that failed storage commitment will not be automatically restarted but can be restarted by user interaction. |

**Table 3.13:** *Storage Commitment N-EVENT-REPORT behavior* 

#### 3.2.1.4.1.1 Description and Sequencing of Activities

When the Storage AE has sent its storage commitment N-ACTION messages to a server, it expects to be notified of responses by N-EVENT-REPORT messages on separate associations. A possible sequence of interactions between Storage AE and an Image Manager is illustrated in Figure 3.2.2 on page 25.

- 1. The Image Manager opens an association with Storage AE,
- 2. The Image Manager send the Storage Commitment responses,
- 3. The Images manager closes the association with the Storage AE.

The Storage AE may reject association attempts as shown in Table 3.15 on the following page. The Result, Source and Reason/Diag columns represent the values returned in the appropriate fields of an ASSOCIATE-RJ PDU (see PS 3.8, Section 9.3.4). The contents of the Source column is abbreviated to save space and the meaning of the abbreviations are:

- a 1 DICOM UL service-user,
- b 2 DICOM UL service-provider (ASCE related function),
- c 3 DICOM UL service-provider (Presentation related function).



| Service<br>Status | Further Meaning           | Error<br>Code | Reasons   |
|-------------------|---------------------------|---------------|---|
| Success           | Success                   | 0000          | The storage commitment result has been successfully received.   |
|                   | Unrecognized Operation    | 0211H         | The Transaction UID in the N-EVENT-REPORT request is not recognized (was never issued within a N-ACTION request).   |
| Failure           | Resource Limitation       | 0213H         | The Transaction UID in the N-EVENT-REPORT request has expired (no N-EVENT-REPORT was received within a configurable time limit).  |
|                   | No Such Event<br>Type     | 0113H         | An invalid Event Type ID was supplied in the N-EVENT-REPORT request.  |
|                   | Processing Failure        | 0110H         | An internal error occurred during processing of<br>the N-EVENT-REPORT. A short description of<br>the error will be returned in Error Comment<br>(0000,0902).  |
|                   | Invalid Argument<br>Value | 0115H         | One or more SOP Instance UIDs with the Referenced SOP Sequence (0008,1199) or Failed SOP Sequence (0008,1198) was not included in the Storage Commitment Request associated with this Transaction UID. The unrecognized SOP Instance UIDs will be returned within the Event Information of the N-EVENT-REPORT response. |

 Table 3.14: Storage Commitment N-EVENT-REPORT Response Status Reasons

| Result                       | Source | Reason/Diag                                | Explanation  |
|------------------------------|--------|--|--|
| 2-<br>rejected-<br>transient | c      | temporary<br>congestion                    | No association can be accepted at this time because insufficient resources are available (e.g. memory, processes, threads). An association request with the same parameters may succeed at a later time. |
| 1-<br>rejected-<br>permanent | a      | 2 - application-context-name-not-supported | The association request contained an unsupported Application Context Name. An association request with the same parameters will not succeed at a later time.   |
| 1-<br>rejected-<br>permanent | b      | 1-no-reason-<br>given                      | The association request could not be parsed. An association request with the same format will not succeed at a later time.   |

 Table 3.15: Association Rejection Reasons



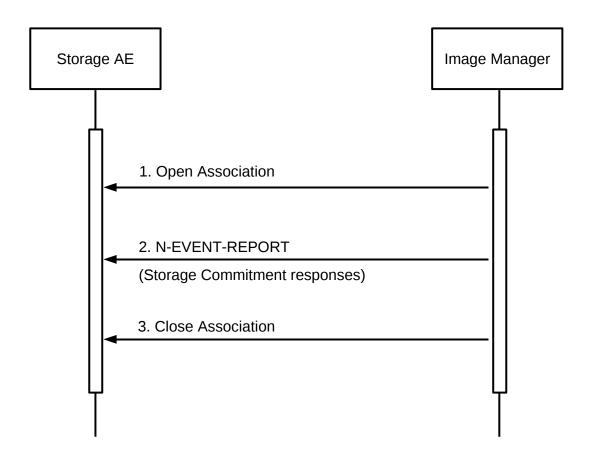


Figure 3.2.2: Sequencing of Activity - Receive Storage Commitment Response



# 3.2.1.4.1.2 Accepted Presentation Contexts

The Storage AE will accept Presentation Contexts as shown in Table 3.16 on the previous page.

|                    | Presentation Context Table |                           |                     |          |             |  |  |
|--------------------|----------------------------|---------------------------|---------------------|----------|-------------|--|--|
| Ab                 | stract Syntax              | Transfer Sy               | Role                | Extended |             |  |  |
| Name               | UID                        | Name UID                  |                     | Kole     | Negotiation |  |  |
| Storage<br>Commit- |                            | Implicit VR Little Endian | 1.2.840.10008.1.2   | SCU      | NONE        |  |  |
| ment Push<br>Model | 1.2.840.10008.1.20.1       | Explicit VR Little Endian | 1.2.840.10008.1.2.1 | SCU      | NONE        |  |  |
| Verification       | 1.2.840.10008.1.1          | Implicit VR Little Endian | 1.2.840.10008.1.2   | SCP      | NONE        |  |  |
| SOP Class          |                            |                           |                     |          |             |  |  |

 Table 3.16: Acceptable Presentation Contexts for Activity Receive Storage Commitment Response

# 3.2.1.4.1.3 SOP Specific Conformance for Storage Commitment SOP Class

# 3.2.1.4.1.3.1. Storage Commitment Notifications (N-EVENT-REPORT)

Upon receipt of a N-EVENT-REPORT the exam status in the Patient Directory associated with the Transaction UID will be updated.

The behavior of Storage AE when receiving Event Types within the N-EVENT-REPORT is summarized in Table 3.13 on page 23.

The reasons for returning specific status codes in a N-EVENT-REPORT response are summarized in Table 3.14 on page 24.

# 3.2.1.4.1.3.2. SOP Specific Conformance for Verification SOP Class

The Storage AE provides standard conformance to the Verification SOP Class as a SCP. If the C-ECHO request was successfully received, a 0000 (Success) status code will be returned in the C-ECHO response. Otherwise, a C000 (Error-Cannot Understand) status code will be returned in the C-ECHO response.

# 3.2.2 Workflow Application Entity Specification

# **3.2.2.1 SOP Classes**

The Worflow AE provides Standard Conformance to the DICOM 3.0 SOP Classes described in Table 3.17.



| SOP Class Name                             | SOP Class UID           | SCU | SCP |
|--|-------------------------|-----|-----|
| Modality Worklist Information Model - FIND | 1.2.840.10008.5.1.4.31  | Yes | No  |
| Modality Performed Procedure Step          | 1.2.840.10008.3.1.2.3.3 | Yes | No  |

**Table 3.17:** SOP Classes for AE Workflow

#### 3.2.2.2 Association Policies

#### 3.2.2.2.1 General

As illustrated in Table 3.18 on the next page, the DICOM 3.0 standard Application context is always specified for each association.

| Application Context Name | 1.2.840.10008.3.1.1.1 |
|--------------------------|-----------------------|
|--------------------------|-----------------------|

**Table 3.18:** DICOM Application Context for Workflow AE

#### 3.2.2.2.2 Number of Associations

The Worflow AE may initiate two Associations at a time (see Table 3.19 on the facing page)

- One Worklist request,
- One association at a time for a Performed Procedure Step transfer request.

| Maximum number of simultaneous Associations | 1 Worklist |
|---|------------|
| Maximum number of simultaneous Associations | 1 MPPS     |

**Table 3.19:** Number of Associations as an Association Initiator for Worflow AE

#### 3.2.2.2.3 Asynchronous Nature

As illustrated in Table 3.20, the Worflow AE does not support asynchronous communication (multiple outstanding transactions over a single Association).

# 3.2.2.2.4 Implementation Identifying Information

The implementation information for the Worflow Application Entity is described in Table 3.21 on the following page.

# 3.2.2.3 Association Initiation Policy

# 3.2.2.3.1 Activity - Refresh Worklist



| Maximum number of outstanding asynchronous transactions 0 |
|---|
|---|

**Table 3.20:** Asynchronous Nature as an Association Initiator for Worflow AE

| Implementation Class UID    | 1.2.250.1.59.3.0.3.5.3 |  |  |  |  |
|-----------------------------|------------------------|--|--|--|--|
| Implementation Version Name | ETIAM_DCMTK_353        |  |  |  |  |

**Table 3.21:** DICOM Implementation Class and Version for Worflow AE

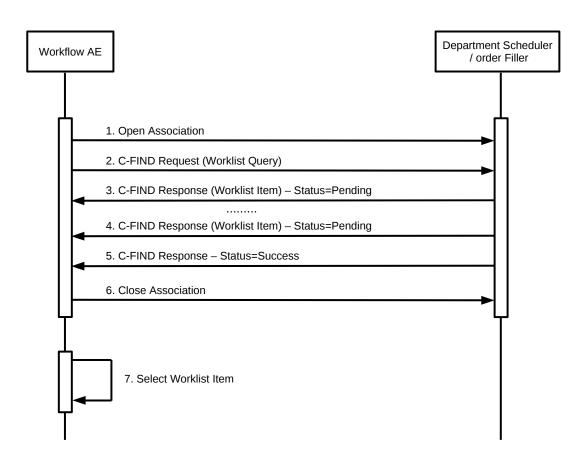
# 3.2.2.3.1.1 Description and Sequencing of Activity

The request for a Worklist Update is initiated by user interaction, *i.e.* pressing the buttons "Update Worklist" or automatically at specific time intervals, configurable by the user. All Modality Worklist operations are performed synchronously and Aixplorer always requests all items. Query for the Scheduled Station AE Title, Scheduled Procedure Step Start Date (actual date, last two days, last seven days), Modality (US) are configurable by a Service Engineer. To protect the system from overflow, Aixplorer can be configured to limit the number of processed Worklist responses to a configurable maximum.

For each basic query of a remote application entity for a Modality Worklist list of items, Aixplorer will initiate an association, send a C-FIND request command, wait in blocking mode for all C-FIND responses, and then release the association. A possible sequence of interactions between the Workflow AE and a Departmental Scheduler (*e.g.* a device such as a RIS or HIS which supports the Modality Worklist SOP Class as a SCP) is illustrated in Figure 3.2.3 on page 29:

- 1. The Workflow AE opens an association with the Departmental Scheduler;
- 2. The Workflow AE sends a C-FIND request to the Departmental Scheduler containing the Worklist Query attributes;
- 3. The Departmental Scheduler returns a C-FIND response containing the requested attributes of the first matching Worklist Item;
- 4. The Departmental Scheduler returns another C-FIND response containing the requested attributes of the second matching Worklist Item;
- 5. The Departmental Scheduler returns another C-FIND response with status Success indicating that no further matching; Worklist Items exist. This example assumes that only 2 Worklist items match the Worklist Query;
- 6. The Workflow AE closes the association with the Departmental Scheduler;
- 7. The user selects a Worklist Item from the Worklist and prepares to acquire new images.





**Figure 3.2.3:** *Sequencing of Activity - Worklist SCU* 



#### **3.2.2.3.1.2** Proposed Presentation Contexts

Each time an association is initiated, the Association Initiator proposes a number of Presentation Contexts to be used on that association. The Presentation Contexts proposed by Aixplorer for a C-Find service are defined in Table 3.22.

| Presentation Context Table          |                        |                           |                     |          |      |      |             |
|-------------------------------------|------------------------|---------------------------|---------------------|----------|------|------|-------------|
| Abstract Syntax                     |                        | Transfer S                | Role                | Extended |      |      |             |
| Name                                | UID                    | Name UID                  |                     | Name UID |      | Kole | Negotiation |
| Madality Wawklist                   |                        | Implicit VR Little Endian | 1.2.840.10008.1.2   | SCU      | NONE |      |             |
| Modality Worklist Information Model | 1.2.840.10008.5.1.4.31 | Explicit VR Little Endian | 1.2.840.10008.1.2.1 | SCU      | NONE |      |             |
|                                     |                        | Explicit VR Big Endian    | 1.2.840.10008.1.2.2 | SCU      | NONE |      |             |

**Table 3.22:** Proposed Presentation Contexts for Workflow AE and Worklist SCU Activity

# 3.2.2.3.1.3 Specific Conformance for Worklist Management SOP Class

The behavior of Aixplorer when encountering status codes in a Modality Worklist C-FIND response is summarized in Table 3.23 on page 30. If any other SCP response status than "Success" or "Pending" is received by Aixplorer, a notification will appear on the user interface.

The behavior of Aixplorer during communication failure is summarized in Table 3.24.

Acquired images will always¹ use the Study Instance UID specified for the Scheduled Procedure Step (if available). If an acquisition is unscheduled, a Study Instance UID will be generated locally. Table 3.25 on page 33 below provides a description of Aixplorer Worklist Request Identifier and specifies the attributes that are copied into the images. Unexpected attributes returned in a C-FIND response are ignored. Requested return attributes not supported by the SCP are set to have no value. Non-matching responses returned by the SCP due to unsupported optional matching keys are ignored. No attempt is made to filter out possible duplicate entries.

| Module Name                           | Tag         | VR   | VM    | M | R | o | D | IOD |
|---------------------------------------|-------------|------|-------|---|---|---|---|-----|
| Attribute Name                        | 8           | , 11 | , 1,1 |   |   |   |   | 102 |
| SOP Common                            |             |      |       |   |   |   |   |     |
| Specific Character Set                | (0008,0005) | CS   | 1-n   |   | X |   |   |     |
| Scheduled Procedure Step              |             |      |       |   |   |   |   |     |
| Scheduled Procedure Step Sequence     | (0040,0100) | SQ   | 1     |   | X |   |   |     |
| > Scheduled Station AET               | (0040,0001) | AE   | 1-n   | S |   |   | X |     |
| > Scheduled Procedure Step Start Date | (0040,0002) | DA   | 1     | R |   |   | X |     |
| > Scheduled Procedure Step Start Time | (0040,0003) | TM   | 1     |   | X |   | X |     |
| > Scheduled Procedure Step End Date   | (0040,0004) | DA   | 1     |   | X |   | X |     |
| > Scheduled Procedure Step End Time   | (0040,0005) | TM   | 1     |   | X |   | X |     |
| > Modality                            | (0008,0060) | CS   | 1     | S | X |   | X | X   |

<sup>&</sup>lt;sup>1</sup>Except if UID is not valid or DICOM administrator setting forced.



| > Scheduled Performing Physician's      | (0040,0006)   | PN | 1   |     | X | X | x   |
|---|---|----|-----|-----|---|---|-----|
| Name                                    |   |    |     |     |   | • |     |
| > Scheduled Procedure Step Description  | (0040,0007)   | LO | 1   |     | X | X | X   |
| > Scheduled Station Name                | (0040,0010)   | SH | 1-n |     | X | X | X   |
| > Scheduled Procedure Step Location     | (0040,0011)   | SH | 1   |     | X | X | X   |
| > Scheduled Protocol Code Sequence      | (0040,0008)   | SQ | 1-n |     | X | X | X   |
| » Code Value                            | (0008,0100)   | SH | 1   |     | X | X | X   |
| » Coding Scheme Designator              | (0008,0102)   | SH | 1   |     | X | X | X   |
| » Coding Scheme Version                 | (0008,0103)   | SH | 1   |     | X | X | X   |
| » Code Meaning                          | (0008,0104)   | LO | 1   |     | X | X | X   |
| > Pre-Medication                        | (0040,0012)   | LO | 1   |     | X | X |     |
| > Scheduled Procedure Step ID           | (0040,0009)   | SH | 1   |     | X | X | X   |
| > Requested Contrast Agent              | (0032,1070)   | LO | 1   |     | X | X |     |
| > Scheduled Procedure Step status       | (0040,0020)   | CS | 1   |     | X | X |     |
| > Comments on the Scheduled Procedure   | (0040,0400)   | LT | 1   |     | X | X |     |
| Step                                    |   |    |     |     |   |   |     |
| Requested Procedure                     |   |    |     |     |   |   |     |
| Requested Procedure ID                  | (0040,1001)   | SH | 1   |     | X | X | X   |
| Requested Procedure Description         | (0032,1060)   | LO | 1   |     | X | X | X   |
| Reason for the Requested procedure      | (0040,1002)   | LO | 1   |     | X | X |     |
| Study Instance UID                      | (0020,000D)   | UI | 1   |     | X | X | X   |
| Referenced Study Sequence               | (0008,1110)   | SQ | 1   |     | X | X | X   |
| > Referenced SOP Class UID              | (0008,1150)   | UI | 1   |     | X | X | X   |
| > Referenced SOP Instance UID           | (0008,1155)   | UI | 1   |     | X | X | X   |
| Requested Procedure Priority            | (0040,1003)   | SH | 1   |     | X |   |     |
| Patient Transport Arrangements          | (0040,1004)   | LO | 1   |     | X |   |     |
| Referenced Study Sequence               | (0008,1110)   | SQ | 1   |     | X |   | X   |
| Requested Procedure Code Sequence       | (0032,1064)   | SQ | 1   |     | X |   | X   |
| > Code Value                            | (0008,0100)   | SH | 1   |     | X | X | X   |
| > Coding Scheme Designator              | (0008,0102)   | SH | 1   |     | X | X | X   |
| > Coding Scheme Version                 | (0008,0103)   | SH | 1   |     | X | X | X   |
| > Code Meaning                          | (0008,0104)   | LO | 1   |     | X | X | X   |
| Names of intended recipients of results | (0040,1010)   | PN | 1-n |     | X | X | X   |
| Requested Procedure Comments            | (0040,1400)   | LT | 1   |     | X | X | X   |
| Imaging Service Request                 |   |    |     |     |   |   |     |
| Accession Number                        | (0008,0050)   | SH | 1   |     | X | X | X   |
| Requesting Physician                    | (0032,1032)   | PN | 1   |     | X | X | X   |
| Referring Physician's Name              | (0008,0090)   | PN | 1   |     | X | X | X   |
| Requesting Service                      | (0032,1033)   | LO | 1   |     | X | X |     |
| Reason for the Imaging Service Request  | (0040,2001)   | LO | 1   |     | X | X |     |
| (RET)                                   |   |    |     |     |   |   |     |
| Imaging service request comments        | (0040,2400)   | LT | 1   |     | X | X |     |
| Placer Order number/imaging service re- | (0040,2016)   | LO | 1   |     | X | X |     |
| quest                                   |   |    |     |     |   |   |     |
| Visit Identification                    |   |    |     |     |   |   |     |
| · ·                                     | t contract to the contract to |    |     | . 1 |   |   | , , |



| Admission ID                               | (0038,0010)      | LO    | 1   |   | X | X |   |
|--|------------------|-------|-----|---|---|---|---|
| Visit Status                               |                  |       |     |   |   |   |   |
| Current Patient Location                   | (0038,0300)      | LO    | 1   |   | X | X |   |
| Visit Relationship                         |                  |       |     |   |   |   |   |
| Referenced Patient Sequence                | (0008,1120)      | SQ    | 1   |   | X | X | X |
| > Referenced SOP Class UID                 | (0008,1150)      | UI    | 1   |   | X | X | X |
| > Referenced SOP Instance UID              | (0008,1155)      | UI    | 1   |   | X | X | X |
| Patient Identification                     |                  |       |     |   |   |   |   |
| Patient Name                               | (0010,0010)      | PN    | 1   | * | X | X | X |
| Patient ID                                 | (0010,0020)      | LO    | 1   |   | X | X | X |
| Issuer of Patient ID                       | (0010,0021)      | LO    | 1   |   | X | X | X |
| Other Patient IDs                          | (0010,1000)      | LO    | 1-n |   | X |   | X |
| Patient Demographic                        |                  |       |     |   |   |   |   |
| Patient's Birth Date                       | (0010,0030)      | DA    | 1   |   | X | X | X |
| Patient's Birth time                       | (0010,0032)      | TM    | 1   |   | X | X | X |
| Patient's Sex                              | (0010,0040)      | CS    | 1   |   | X | X | X |
| Patient's Weight                           | (0010,1030)      | DS    | 1   |   | X | X | X |
| Patient's Size                             | (0010,1020)      | DS    | 1   |   | X | X | X |
| Confidentiality constraint on patient data | (0040,3001)      | LO    | 1   |   | X | X |   |
| Patient comments                           | (0010,4000)      | LT    | 1   |   | X | X | X |
| Ethnic Group                               | (0010,2160)      | SH    | 1   |   | X | X | X |
| Patient Medical                            |                  |       |     |   |   |   |   |
| Patient State                              | (0038,0500)      | LO    | 1   |   | X | X |   |
| Pregnancy Status                           | (0010,21C0)      | US    | 1   |   | X | X |   |
| Medical Alerts                             | (0010,2000)      | LO    | 1-n |   | X | X |   |
| Allergies                                  | (0010,2110)      | LO    | 1-n |   | X | X |   |
| Special Needs                              | (0038,0050)      | LO    | 1   |   | X | X |   |
| Additional patient History                 | (0010,21B0)      | LT    | 1   |   | X | X |   |
| Last Menstrual Date                        | (0010,21D0)      | DA    | 1   |   | X | X |   |
| Toble 2.25.                                | Worklist Request | 1.1:C |     |   |   |   | - |

**Table 3.25:** Worklist Request Identifier

#### Table 3.25 should be read as follows:

Module Name: The name of the associated module for supported worklist attributes. Attribute Name: Attributes supported to build an Aixplorer Worklist Request Identifier.

Tag: DICOM tag for this attribute. VR: DICOM VR for this attribute. VM: DICOM VM for this attribute.

M: Matching keys for Worklist Update. A "S" will indicate that Aixplorer

will supply an attribute value for Single Value Matching, a "R" will indicate Range Matching and a "\*" will denote wildcard matching.



R: Return keys. An "x" will indicate that Aixplorer will supply this at-

tribute as Return Key with zero length for Universal Matching. The Aixplorer will support retired date format (yyyy.mm.dd) for "Patient's Birth Date" and "Scheduled Procedure Step Start Date" in the response identifiers. For "Scheduled Procedure Step Start Time" also retired time

format as well as unspecified time components are supported.

Q: Interactive Query Key.

D: Displayed keys. An "x" indicates that this Worklist attribute is dis-

played to the user during a patient registration dialog. For example, Patient Name will be displayed when registering the patient prior to an

examination.

IOD: An "x" indicates that this Worklist attribute is included into all Object

Instances created during performance of the related Procedure Step.

The default Query Configuration is set to all Worklist items. Optionally, additional matching for the own AET, US modality<sup>2</sup>, and a period of time is configurable.

# 3.2.2.3.2 Activity - Acquire images

# 3.2.2.3.2.1 Description and Sequencing of Activities

After Patient registration, Aixplorer is awaiting the first image acquisition. The trigger to create a MPPS SOP Instance is derived from this event. An Association to the configured MPPS SCP system is established immediately and the related MPPS SOP Instance will be created. The final state of the MPPS is automatically set to:

- "COMPLETED" when user close the exam by either pressing the "End of Exam" button on the control panel or by pressing "new patient" on the touch screen.
- "DISCONTINUED" when user press the "Cancel Exam" button on the touch screen. In the "Discontinued" case, the discontinuation reason is automatically set to "Doctor cancel procedure" or "equipment failure".

Aixplorer only supports a 0-to-1 relationship between Scheduled and Performed Procedure Steps. Aixplorer initiates an Association to issue both :

- a N-CREATE request according to the CREATE Modality Performed Procedure Step SOP Instance operation;
- a N-SET request to update the contents and state of the MPPS according to the SET Modality Performed Procedure Step Information operation.

A possible sequence of interactions between the Workflow AE and a Departmental Scheduler (*e.g.* a device such as a RIS or HIS which supports the MPPS SOP Class as a SCP) is illustrated in Figure 3.2.4 on the next page:

1. The Workflow AE opens an association with the Departmental Scheduler;

<sup>&</sup>lt;sup>2</sup>Modality value can be adjusted by a DICOM administrator



| Service<br>Status | Further Meaning  | Error<br>Code          | Behavior  |
|-------------------|--|------------------------|---|
| Success           | Success  | 0000                   | The SCP has completed the matches. Worklist items are available for display or further processing.  |
| Refused           | Out of Resource  | A700                   | The Association is aborted using A-ABORT and the Worklist query is marked as failed. The status meaning is logged and reported to the user. Any additional error information in the Response will be logged.  |
| Failed            | Identifier does not match SOP Class  | A900                   | The Association is aborted using A-ABORT and the Worklist query is marked as failed. The status meaning is logged and reported to the user.   |
|                   | Unable to Process  | CFFF                   | The Association is aborted using A-ABORT and the Worklist query is marked as failed. The status meaning is logged and reported to the user.   |
| Cancel            | Matching terminated due to Cancel request  | FE00                   | If the query was canceled due to too may Worklist items then the SCP has completed the matches. Worklist items are available for display or further processing. Otherwise, the Association is aborted using A-ABORT and the Worklist query is marked as failed. The status meaning is logged. |
| Pending           | Matches are continuing   | FF00                   | The Worklist item contained in the Identifier is collected for later display.   |
|                   | Matches are continuing – Warning that one or more Optional Keys were not supported | FF01                   | The Worklist item contained in the Identifier is collected for later display or further processing. The status meaning is logged only once for each C-FIND operation.   |
| *                 | *  | Any other status code. | The Association is aborted using A-ABORT and the Worklist is marked as failed. The status meaning is logged and reported to the user. Any additional error information in the Response will be logged.  |

 Table 3.23: Modality Worklist C-FIND response status handling behavior



| Exception                  | Behavior  |
|----------------------------|---|
|                            | The Association is aborted using A-ABORT and the Work-    |
| Timeout                    | list query marked as failed. The reason is logged and re- |
|                            | ported to the user if an interactive query.               |
| Association aborted by the | The Worklist query is marked as failed. The reason is     |
| SCP or network layers      | logged and reported to the user.                          |

Table 3.24: Modality Worklist Communication Failure Behavior

- 2. The Workflow AE sends a N-CREATE request to the Departmental Scheduler to create an MPPS instance with status of "IN PROGRESS" and create all necessary attributes. The Departmental Scheduler acknowledges the MPPS creation with a N-CREATE response (status success);
- 3. The Workflow AE closes the association with the Departmental Scheduler;
- 4. All images are acquired and stored in the local database;
- 5. The Workflow AE opens an association with the Departmental Scheduler;
- 6. The Workflow AE sends a N-SET request to the Departmental Scheduler to update the MPPS instance with status of "COMPLETED" and set all necessary attributes. The Departmental Scheduler acknowledges the MPPS update with a N-SET response (status success);
- 7. The Workflow AE closes the association with the Departmental Scheduler.

#### **3.2.2.3.2.2** Proposed Presentation Contexts

The Worflow AE will propose Presentation Contexts as shown in Table 3.27.

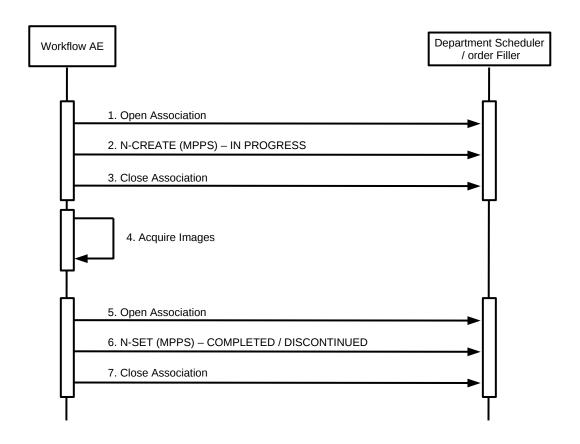
|                 | Presentation Context Table |                           |                     |          |      |      |             |  |
|-----------------|----------------------------|---------------------------|---------------------|----------|------|------|-------------|--|
| Abstract Syntax |                            | Transfer S                | Role                | Extended |      |      |             |  |
| Name            | UID                        | Name UID                  |                     | Name UID |      | Kole | Negotiation |  |
| Modality        |                            | Implicit VR Little Endian | 1.2.840.10008.1.2   | SCU      | NONE |      |             |  |
| Performed       | 1.2.840.10008.3.1.2.3.3    | Explicit VR Little Endian | 1.2.840.10008.1.2.1 | SCU      | NONE |      |             |  |
| Procedure Step  |                            | Explicit VR Big Endian    | 1.2.840.10008.1.2.2 | SCU      | NONE |      |             |  |

Table 3.27: Proposed Presentation Contexts for Workflow AE and MPPS SCU Activity

#### **3.2.2.3.2.3** Specific Conformance for MPPS SOP Class

The behavior of Aixplorer when encountering status codes in an MPPS N-CREATE or N-SET response is summarized in Table 3.28. If any other SCP response status than "Success" or "Warning" is received by Aixplorer, a notification will appear on the user interface.





**Figure 3.2.4:** Sequencing of Activity - MPPS SCU

| Service<br>Status | Further Meaning  | Error<br>Code          | Behavior  |
|-------------------|--|------------------------|---|
| Success           | Success  | 0000                   | The SCP has completed the operation successfully.   |
| Failure           | Processing Failure  - Performed Procedure Step Object may no longer be updated | 0110                   | The Association is aborted using A-ABORT and the MPPS is marked as failed. The status meaning is logged and reported to the user. |
| Warning           | Attribute Value Out of Range   | 0116H                  | The MPPS operation is considered successful but the status meaning is logged.   |
| *                 | *  | Any other status code. | The Association is aborted using A-ABORT and the MPPS is marked as failed. The status meaning is logged and reported to the user. |

 Table 3.28: MPPS N-CREATE / N-SET Response Status Handling Behavior



The behavior of Workflow AE during communication failure is summarized in Table 3.29 on page 41.

| Exception                  | Behavior   |
|----------------------------|--|
|                            | The Association is aborted using A-ABORT and MPPS          |
| Timeout                    | marked as failed. The reason is logged and reported to the |
|                            | user.  |
| Association aborted by the | The MPPS is marked as failed. The reason is logged and     |
| SCP or network layers      | reported to the user.                                      |

Table 3.29: MPPS Communication Failure Behavior

Table 3.30 on page 40 provides a description of the MPPS N-CREATE and N-SET request identifiers sent by Aixplorer. Empty cells in the N-CREATE and N-SET columns indicate that the attribute is not sent. An "x" indicates that an appropriate value will be sent. A "Zero length" attribute will be sent with zero length.

| Attribute Name            | Tag          | VR      | N-CREATE                    | N-SET |
|---------------------------|--------------|---------|-----------------------------|-------|
| Specific Character set    | (0008,0005)  | CS      | see Table 5.1 on page 75    |       |
|                           | Performed    | d Proce | edure Step Relationship     |       |
| Scheduled Step Attributes | (0040,0270)  | SQ      |                             |       |
| Sequence                  |              |         |                             |       |
| > Study Instance UID      | (0020,000D)  | UI      | From Modality Worklist      |       |
| > Referenced Study Se-    | (0008,1110)  | SQ      | From Modality Worklist      |       |
| quence                    |              |         |                             |       |
| » Referenced SOP Class    | (0008,1150)  | UI      |                             |       |
| UID                       |              |         |                             |       |
| » Referenced SOP In-      | (0008,1155)  | UI      |                             |       |
| stance UID                |              |         |                             |       |
| > Accession Number        | (0008,0050)  | SH      | From Modality Worklist      |       |
|                           |              |         | or user input. The user     |       |
|                           |              |         | can't modify values pro-    |       |
|                           |              |         | vided via Modality Work-    |       |
|                           |              |         | list.                       |       |
| > Placer Order Number /   | (0040,0026)  | SH      | From Modality Worklist      |       |
| Imaging Service Request   |              |         | or not send.                |       |
| > Requested Procedure     | (0040,1001)  | SH      | From Modality Worklist      |       |
| ID                        | (0022 1064)  | 0.0     | 7                           |       |
| > Requested Procedure     | (0032,1064)  | SQ      | From Modality Worklist      |       |
| Code Sequence             | (0022 1060)  |         | 7                           |       |
| > Requested Procedure     | (0032,1060)  | LO      | From Modality Worklist      |       |
| Description               | (00.40.0000) | CII     | E M 11' XX 11'              |       |
| > Scheduled Procedure     | (0040,0009)  | SH      | From Modality Worklist      |       |
| Step ID                   | (0040,0007)  | 1.0     | English Madalita XV. aldi t |       |
| > Scheduled Procedure     | (0040,0007)  | LO      | From Modality Worklist      |       |
| Step Description          |              |         |                             |       |



| > Scheduled Protocol                | (0040,0008) | SQ     | From Modality Worklist                         |  |
|-------------------------------------|-------------|--------|--|--|
| Code Sequence                       | (0010,0000) | ٥٧     | Trom would working                             |  |
| Patient's Name                      | (0010,0010) | PN     | From Modality Worklist                         |  |
|                                     |             |        | or user input. The user                        |  |
|                                     |             |        | can't modify values pro-                       |  |
|                                     |             |        | vided via Modality Work-                       |  |
|                                     |             |        | list.  |  |
| Patient ID                          | (0010,0020) | LO     | From Modality Worklist                         |  |
|                                     |             |        | or user input. The user                        |  |
|                                     |             |        | can't modify values pro-                       |  |
|                                     |             |        | vided via Modality Work-                       |  |
| I OCD I ID                          | (0010.0021) |        | list.  |  |
| Issuer Of Patient ID                | (0010,0021) | LO     | From Modality Worklist                         |  |
|                                     |             |        | or empty. The user can't                       |  |
|                                     |             |        | modify values provided                         |  |
| Patient's Birth Date                | (0010.0020) | DA     | via Modality Worklist.                         |  |
| Patient's Birth Date                | (0010,0030) | DA     | From Modality Worklist or user input. The user |  |
|                                     |             |        | can modify values pro-                         |  |
|                                     |             |        | vided via Modality Work-                       |  |
|                                     |             |        | list.  |  |
| Patient's Sex                       | (0010,0040) | CS     | From Modality Worklist                         |  |
| Tuttent 5 Sex                       | (0010,0040) |        | or user input. The user                        |  |
|                                     |             |        | can modify values pro-                         |  |
|                                     |             |        | vided via Modality Work-                       |  |
|                                     |             |        | list.  |  |
| Referenced Patient Se-              | (0008,1120) | SQ     | From Modality Worklist                         |  |
| quence                              |             |        | or zero length. The user                       |  |
|                                     |             |        | can modify values pro-                         |  |
|                                     |             |        | vided via Modality Work-                       |  |
|                                     |             |        | list.  |  |
| Admission ID                        | (0038,0010) | LO     | From Modality Worklist.                        |  |
|                                     | Performe    | d Proc | edure Step Information                         |  |
| Performed Procedure                 | (0040,0253) | SH     | Automatically created but                      |  |
| Step ID                             |             |        | can be modified by the                         |  |
|                                     |             |        | user. From Modality                            |  |
|                                     |             |        | Worklist or user input.                        |  |
| Performed Station AE Ti-            | (0040,0241) | AE     | Aixplorer AE Title                             |  |
| tle De Control N                    | (0040.0242) | CTT    |  |  |
| Performed Station Name              | (0040,0242) | SH     | From configuration                             |  |
| Performed Location                  | (0040,0243) | SH     | From configuration Actual start date           |  |
| Performed Procedure                 | (0040,0244) | DA     | Actual start date                              |  |
| Step Start Date Performed Procedure | (0040,0245) | TM     | Actual start time                              |  |
| Step Start Time                     | (0040,0243) | 1 1/1  | Actual Start tillie                            |  |
| sup start Time                      |             |        |  |  |



| Performed Procedure<br>Step Description                       | (0040,0254) | LO     | Use Study Description Value.  |  |
|---|-------------|--------|---|--|
| Performed Procedure Type Description                          | (0040,0255) | LO     | Zero length   |  |
| Procedure Code Sequence                                       | (0008,1032) | SQ     | Copy from Requested Code Sequence (0032,1064)   |  |
| Performed Procedure<br>Step End Date                          | (0040,0250) | DA     | Zero length   | Actual end date  |
| Performed Procedure<br>Step End Time                          | (0040,0251) | TM     | Zero length   | Actual end time  |
| Performed Procedure<br>Step Status                            | (0040,0252) | CS     | IN PROGRESS   | DISCONTINUED or COMPLETED  |
| Comments On The Performed Procedure Step                      | 0040,0280   | ST     | Copy from Comments on<br>the Scheduled Procedure<br>Step (0040,0400) if pro-<br>vided by Modality Work-<br>list.                                |  |
| Performed Procedure Step Discontinuation Reason Code Sequence | (0040,0281) | SQ     | Zero length   | If Performed Procedure<br>Step Status (0040,0252) is<br>"DISCONTINUED" then<br>a single item will be<br>present containing an en-<br>try drawn from Context<br>Group 9300. |
|   | Im          | age Ac | quisition Results   |  |
| Modality  | (0008,0060) | CS     | US  |  |
| Study ID  | (0020,0010) | SH     | From Modality Worklist<br>or From Modality Work-<br>list or user input. The user<br>can modify values pro-<br>vided via Modality Work-<br>list. |  |
| Performed Protocol Code<br>Sequence                           | (0040,0260) | SQ     | Zero length   |  |
| Performed Series Sequence                                     | (0040,0340) | SQ     | Zero length   |  |
| > Performing Physician's<br>Name                              | (0008,1050) | PN     |   | From Modality Worklist<br>or user input. The user<br>can't modify values pro-<br>vided via Modality Work-<br>list.   |



| > Operator's Name      | (0008,1070) | PN | From Modality Worklist or user input. The user |
|------------------------|-------------|----|--|
|                        |             |    | can't modify values pro-                       |
|                        |             |    | vided via Modality Work-                       |
|                        |             |    | list.  |
| > Protocol Name        | (0018,1030) | LO | "Free From"                                    |
| > Series Instance UID  | (0020,000E) | UI | X  |
| > Series Description   | (0008,103E) | LO | X  |
| > Retrieve AE Title    | (0008,0054) | AE | From Configuration                             |
| > Archive Requested    | (0040,A494) | CS | x  |
| > Referenced Image Se- | (0008,1140) | SQ | One or more items                              |
| quence                 |             |    |  |
| » Referenced SOP Class | (0008,1150) | UI | X  |
| UID                    |             |    |  |
| » Referenced SOP In-   | (0008,1155) | UI | X  |
| stance UID             |             |    |  |
| > Referenced Non Image | (0008,1140) | SQ | Zero or One item                               |
| Composite SOP Instance |             |    |  |
| Sequence               |             |    |  |
| » Referenced SOP Class | (0008,1150) | UI | X  |
| UID                    |             |    |  |
| » Referenced SOP In-   | (0008,1155) | UI | X  |
| stance UID             |             |    |  |

**Table 3.30:** MPPS N-Create / N-Set Request Identifier

# 3.2.2.4 Association Acceptance Policy

The Worflow AE does not accept Associations.

# 3.2.3 Hardcopy Application Entity Specification

# **3.2.3.1 SOP Classes**

The Hardcopy AE provides Standard Conformance to the DICOM 3.0 SOP Classes described in Table 3.31 on the next page.

# 3.2.3.2 Association Policies

# 3.2.3.2.1 General

As illustrated in Table 3.32 on the facing page, the DICOM 3.0 standard Application context is always specified for each association.

# 3.2.3.2.2 Number of Associations

Hardcopy AE may initiates 1 Association at a time (see Table 3.33 on the next page).



| SOP Class Name                      | SOP Class UID           | SCU      | SCP |
|-------------------------------------|-------------------------|----------|-----|
| Supported Meta SOP Class            | es for Basic Print S    | ervice   |     |
| Basic Grayscale Print Management    | 1.2.840.10008.5.1.1.9   | Yes      | No  |
| Basic Color Print Management        | 1.2.840.10008.5.1.1.18  | Yes      | No  |
| Supported SOP Classes for           | Basic Grayscale Pr      | int Serv | ice |
| Basic Film Session SOP Class        | 1.2.840.10008.5.1.1.1   | Yes      | No  |
| Basic Film Box SOP Class            | 1.2.840.10008.5.1.1.2   | Yes      | No  |
| Basic Grayscale Image Box SOP Class | 1.2.840.10008.5.1.1.4   | Yes      | No  |
| Printer SOP Class                   | 1.2.840.10008.5.1.1.16  | Yes      | No  |
| Supported SOP Classes for           | Basic Color Print S     | Service  |     |
| Basic Film Session SOP Class        | 1.2.840.10008.5.1.1.1   | Yes      | No  |
| Basic Film Box SOP Class            | 1.2.840.10008.5.1.1.2   | Yes      | No  |
| Basic Color Image Box SOP Class     | 1.2.840.10008.5.1.1.4.1 | Yes      | No  |
| Printer SOP Class                   | 1.2.840.10008.5.1.1.16  | Yes      | No  |

 Table 3.31: SOP Classes for AE Hardcopy

| Application Context Name | 1.2.840.10008.3.1.1.1 |
|--------------------------|-----------------------|

**Table 3.32:** DICOM Application Context for Hardcopy AE

| Maximum number of simultaneous Associations   1 | 1 |
|---|---|
|---|---|

**Table 3.33:** Number of Associations as an Association Initiator for Hardcopy AE



# 3.2.3.2.3 Asynchronous Nature

As illustred in Table 3.34 on the facing page, Hardcopy AE does not support asynchronous communication (multiple outstanding transactions over a single Association).

Maximum number of outstanding asynchronous transactions 0

**Table 3.34:** Asynchronous Nature as an Association Initiator for Hardcopy AE

# 3.2.3.2.4 Implementation Identifying Information

The implementation information for the Hardcopy Application Entity is described in Table 3.35 on the next page.

| Implementation Class UID    | 1.2.250.1.59.3.0.3.5.3 |
|-----------------------------|------------------------|
| Implementation Version Name | ETIAM_DCMTK_353        |

**Table 3.35:** DICOM Implementation Class and Version for Hardcopy AE

# 3.2.3.3 Association Initiation Policy

# 3.2.3.3.1 Activity - print images

# 3.2.3.3.1.1 Description and Sequencing of Activity

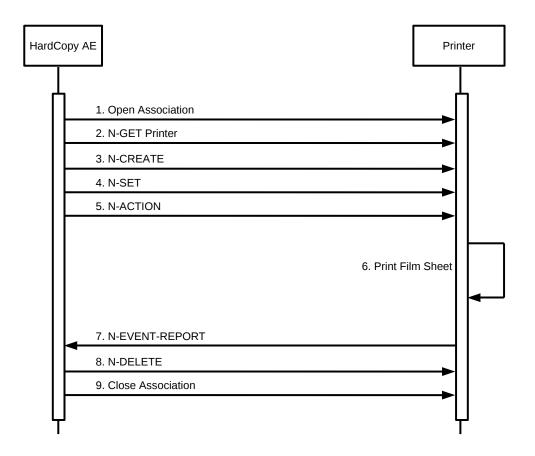
Aixplorer will initiate a separate association with a Print SCP for each print session. After an association has been accepted and is established, Aixplorer will send a print job to the Print Server. Each print job includes the following steps (see Figure 3.2.5):

- Aixplorer first performs a N-GET request to get Printer information;
- Aixplorer requests the server to a N-CREATE a film session SOP instance.

For each film to be printed:

- A N-CREATE request is performed to get a Film Box SOP instance;
- N-SET requests are made to change some film box instance attributes and to fill image boxes with image pixel data;
- If no print collation is needed, a N-ACTION is requested for the Film Box instance;
- This causes the film to be printed;
- If print collation is requested, a N-ACTION is performed on the film session.





**Figure 3.2.5:** Sequencing of Activity - Print SCU

|   | Presentation Context Table      |                           |                     |      |             |  |
|---|---------------------------------|---------------------------|---------------------|------|-------------|--|
| Abstı                                   | Abstract Syntax                 |                           | Transfer Syntax     |      |             |  |
| Name                                    | UID                             | Name UID                  |                     | Role | Negotiation |  |
| Basic Grayscale                         |                                 | Implicit VR Little Endian | 1.2.840.10008.1.2   | SCU  | NONE        |  |
| Print  Management                       | 1.2.840.10008.5.1.1.9           | Explicit VR Little Endian | 1.2.840.10008.1.2.1 | SCU  | NONE        |  |
| Meta SOP Class <sup>1</sup>             |                                 | Explicit VR Big Endian    | 1.2.840.10008.1.2.2 | SCU  | NONE        |  |
| Basic Color Print                       | 1 2 0 4 0 1 0 0 0 0 5 1 1 1 1 0 | Implicit VR Little Endian | 1.2.840.10008.1.2   | SCU  | NONE        |  |
| Management  Meta SOP Class <sup>1</sup> | 1.2.840.10008.5.1.1.18          | Explicit VR Little Endian | 1.2.840.10008.1.2.1 | SCU  | NONE        |  |
|   |                                 | Explicit VR Big Endian    | 1.2.840.10008.1.2.2 | SCU  | NONE        |  |

<sup>&</sup>lt;sup>1</sup>Only one Abstract Syntax is proposed. Choice is achieved through configuration window.

 Table 3.36: Proposed Presentation Contexts for Hardcopy AE and Print SCU Activity



#### **3.2.3.3.1.2** Proposed Presentation Contexts

Aixplorer will propose Presentation Contexts as shown in Table 3.36.

#### 3.2.3.3.1.3 SOP Specific Conformance for Print SOP Class

If the DICOM Print software is unable to open an association with the selected destination AE, an error message displays in Aixplorer. No message is displayed when successful printing operation responses are received. After an association has been accepted and is established, Aixplorer will send a print job to the Print Server. Each print job includes the following steps:

- Aixplorer first performs a N-GET request to get Printer information;
- Aixplorer requests the server to a N-CREATE a film session SOP instance;
- For each film to be printed:
  - A N-CREATE request is performed to get a Film Box SOP instance;
  - N-SET requests are made to change some film box instance attributes and to fill image boxes with image pixel data;
  - If no print collation is needed, a N-ACTION is requested for the Film Box instance.
     This causes the film to be printed;
  - If print collation is requested, a N-ACTION is performed on the film session.

# 3.2.3.3.1.3.1. Basic Printer SOP Class

Aixplorer can send the following DIMSE commands to a Film Box: N-GET. N-GET is issued by Aixplorer to get Print information. However, this information is not used.

#### 3.2.3.3.1.3.2. Basic Film Session SOP Class

Aixplorer can send the following DIMSE commands to a Film Session: N-CREATE, N-SET, N-ACTION, N-DELETE.

• N-CREATE is issued by Aixplorer to create a Film Session where film boxes will be created. (see Table 3.37):

| Attribute Name   | Tag ID       | Value / Comment |
|------------------|--------------|-----------------|
| Number of Copies | (2000, 0010) | Default is 1    |

**Table 3.37:** Number of Copies for Basic Film Session

- N-SET is issued by Aixplorer to change Film Session attributes (see Table 3.38);
- N-ACTION is issued by Aixplorer to request printing of all Film Boxes in the Film Session;
- N-DELETE is issued by Aixplorer to request a Film Session deletion;



| Attribute Name     | Tag ID      | Value / Comment                                   |
|--------------------|-------------|---|
| Number of Copies   | (2000,0010) | Default is 1                                      |
| Print Priority     | (2000,0020) | HIGH, MED, LOW. Default is MED                    |
| Medium Type        | (2000,0030) | PAPER, BLUE FILM, CLEAR FILM or empty string. De- |
|                    |             | fault is paper                                    |
| Film Destination   | (2000,0040) | PROCESSOR or MAGAZINE. Default is MAGAZINE        |
| Film Session Label | (2000,0050) | Configurable                                      |

**Table 3.38:** Basic Film Session SOP Class N-CREATE request attributes

#### 3.2.3.3.1.3.3. Basic Film Box SOP Class

Aixplorer can send the following DIMSE commands to a Film Box: N-CREATE, N-SET, N-ACTION, N-DELETE.

• N-CREATE is issued by Aixplorer to create a Film Box in a Film Session, where image boxes will be created (see Table 3.39 on the facing page);

| Attribute Name       | Tag ID      | Value / Comment                             |
|----------------------|-------------|---|
| Image Display Format | (2010,0010) | STANDARD                                    |
| Film Orientation     | (2010,0030) | PORTRAIT or LANDSCAPE. Default is PORTRAIT. |

**Table 3.39:** Basic Film Box SOP Class N-CREATE attributes

- N-SET is issued by Aixplorer to create change Film Box attributes (see Table 3.40 on the next page);
- N-ACTION is issued by Aixplorer to request printing of a Film Boxes;
- N-DELETE is issued by Aixplorer to request a Film Box deletion;

# 3.2.3.3.1.3.4. Basic Grayscale Image Box SOP Class

Basic Grayscale Image Box instances are created at the time the Basic Film Box SOP instance is created. The Basic Image Box contains the presentation parameters and image pixel data that apply to a single image of a film sheet. Aixplorer can send the following DIMSE commands to an Image Box: N-SET.

• N-SET is issued by Aixplorer to set change Image Box attributes. (see Table 3.41).

# 3.2.3.3.1.3.5. Basic Color Image Box SOP Class

Basic Color Image Box instances are created at the time the Basic Film Box SOP instance is created. The Basic Image Box contains the presentation parameters and image pixel data that



| Attribute Name                   | Tag ID       | Value / Comment                     |  |  |
|----------------------------------|--------------|-------------------------------------|--|--|
| Image Display Format             | (2010, 0010) | STANDARD                            |  |  |
| Film Orientation                 | (2010, 0030) | PORTRAIT or LANDSCAPE. Default      |  |  |
|                                  |              | PORTRAIT.                           |  |  |
| Film Size ID                     | (2010, 0050) | 8INX10IN, 8_5INX11IN, 10INX12IN,    |  |  |
|                                  |              | 10INX14IN, 11INX14IN, 14INX14IN,    |  |  |
|                                  |              | 14INX17IN, 24CMX24CM,               |  |  |
|                                  |              | 24CMX30CM, A4 or A3. Not set if     |  |  |
|                                  |              | default.                            |  |  |
| Magnification Type               | (2010, 0060) | NONE, REPLICATE, BILINEAR or CU-    |  |  |
|                                  |              | BIC Not set if default.             |  |  |
| Smoothing Type                   | (2010, 0080) | Not set if default.                 |  |  |
| Border Density                   | (2010, 0100) | BLACK, WHITE, Grayscale. Not set if |  |  |
|                                  |              | default                             |  |  |
| Empty Image Density              | (2010, 0110) | BLACK, WHITE, Grayscale. Not set if |  |  |
|                                  |              | default                             |  |  |
| Min Density                      | (2010, 0120) | Not set                             |  |  |
| Max Density                      | (2010, 0130) | Not set                             |  |  |
| Trim                             | (2010, 0140) | Not set                             |  |  |
| Referenced Film Session Sequence | (2010, 0500) |                                     |  |  |
| >Referenced SOP Class UID        | (0008, 1150) |                                     |  |  |
| >Referenced SOP Instance UID     | (0008, 1155) |                                     |  |  |

 Table 3.40: Basic Film Box SOP Class N-SET attributes

| Attribute Name                 | Tag ID       | Value / Comment   |
|--------------------------------|--------------|---|
| Image Position                 | (2020, 0010) | 1 to <number box="" film="" images="" in="" of=""></number> |
| Polarity                       | (2020, 0020) | NORMAL or REVERSE. Not set if default                       |
| Basic Grayscale Image Sequence | (2020, 0110) |   |
| >Samples Per Pixel             | (0028, 0002) | 1   |
| >Photometric Interpretation    | (0028, 0004) | MONOCHROME2   |
| >Rows                          | (0028, 0010) |   |
| >Columns                       | (0028, 0011) |   |
| >Pixel Aspect Ratio            | (0028, 0034) | 1   |
| >Bits Allocated                | (0028, 0100) | 16  |
| >Bits Stored                   | (0028, 0101) | 12  |
| >High Bit                      | (0028, 0102) | 11  |
| >Pixel Representation          | (0028, 0103) | 0   |
| >Pixel Data                    | (7FE0, 0010) |   |

 Table 3.41: Basic Grayscale Image Box SOP Class Request attributes



apply to a single image of a film sheet. Aixplorer can send the following DIMSE commands to an Image Box: N-SET.

• N-SET is issued by Aixplorer to set change Image Box attributes. (see Table 3.42 on the next page)

| Attribute Name              | Tag ID       | Value / Comment   |
|-----------------------------|--------------|---|
| Image Position              | (2020, 0010) | 1 to <number box="" film="" images="" in="" of=""></number> |
| Polarity                    | (2020, 0020) | NORMAL or REVERSE. Not set if default.                      |
| Basic Color Image Sequence  | (2020, 0110) |   |
| >Samples Per Pixel          | (0028, 0002) | 3   |
| >Photometric Interpretation | (0028, 0004) | RGB   |
| >Planar Configuration       | (0028, 0006) | 0   |
| >Rows                       | (0028, 0010) |   |
| >Columns                    | (0028, 0011) |   |
| >Pixel Aspect Ratio         | (0028, 0034) | 1   |
| 1                           |              | ·   |
| >Bits Allocated             | (0028, 0100) | 8   |
| >Bits Stored                | (0028, 0101) | 8   |
| >High Bit                   | (0028, 0102) | 7   |
| >Pixel Representation       | (0028, 0103) | 0   |
| >Pixel Data                 | (7FE0, 0010) |   |

Table 3.42: Basic Color Image Box SOP Class Request attributes

# 3.2.4 Verification Application Entity Specification

# **3.2.4.1 SOP Classes**

The Verification AE provides Standard Conformance to the DICOM 3.0 SOP Classes described in Table 3.43 on the facing page.

| <b>SOP Class Name</b> | <b>SOP Class UID</b> | SCU | SCP |
|-----------------------|----------------------|-----|-----|
| Verification          | 1.2.840.10008.1.1    | Yes | No  |

**Table 3.43:** SOP Classes for AE Verification

#### 3.2.4.2 Association Policies

# 3.2.4.2.1 General

As illustrated in Table 3.44, the DICOM 3.0 standard Application context is always specified for each association.



Application Context Name | 1.2.840.10008.3.1.1.1

**Table 3.44:** DICOM Application Context for Verification AE

#### 3.2.4.2.2 Number of Associations

Verification AE may initiates 1 Association at a time (see Table 3.45).

Maximum number of simultaneous Associations 1

**Table 3.45:** Number of Associations as an Association Initiator for Verification AE

# 3.2.4.2.3 Asynchronous Nature

As illustrated in Table 3.46, Verification AE does not support asynchronous communication (multiple outstanding transactions over a single Association).

Maximum number of outstanding asynchronous transactions | 0

**Table 3.46:** Asynchronous Nature as an Association Initiator for Verification AE

# 3.2.4.2.4 Implementation Identifying Information

The implementation information for the Verification Application Entity is described in Table 3.47 on the facing page.

# 3.2.4.3 Association Initiation Policy

#### 3.2.4.3.1 Activity - Verification SCU

# 3.2.4.3.1.1 Description and Sequencing of Activities

All verification SCU operations are performed synchronously, on user request. Aixplorer may initiate an association with a Verification SCP within its configuration panel to check remote SCP availability. A possible sequence of interactions between Verification SCU and a verification SCP is illustrated in Figure 3.2.6 on page 50:

- 1. Verification SCU opens an association with the Verification SCP;
- 2. Verification SCU sends a C-Echo Request;
- 3. Verification SCP sends a C-Echo Response;
- 4. Verification SCU closes the association.



| Implementation Class UID           | Implementation Version Name |  |
|------------------------------------|-----------------------------|--|
| 1.2.250.1.59.3.0.3.5.3             | ETIAM_DCMTK_353             |  |
| 1.2.250.1.204.0.1.20100608.0.3.5.5 | SSI_DCMTK_355               |  |

**Table 3.47:** DICOM Implementation Class and Version for Verification AE

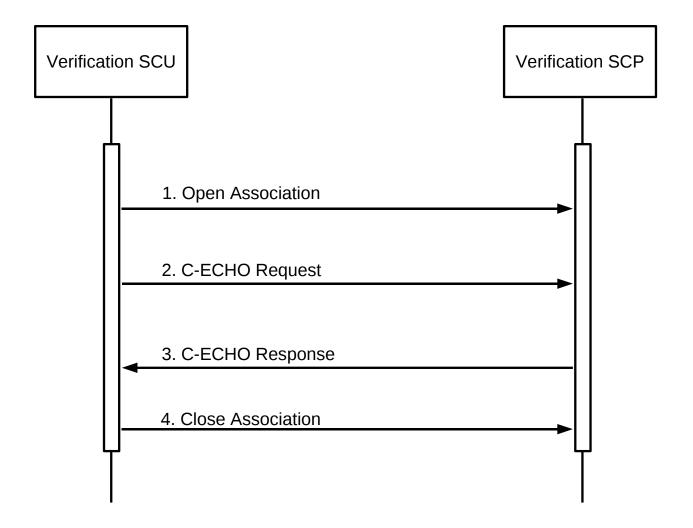


Figure 3.2.6: Sequencing of Activity - CEcho SCU

| Presentation Context Table |                   |                           |                   |                 |             |      |          |
|----------------------------|-------------------|---------------------------|-------------------|-----------------|-------------|------|----------|
| Abstract                   | Syntax            | Transfer Syntax           |                   | Transfer Syntax |             | Role | Extended |
| Name                       | UID               | Name                      | UID               | Kole            | Negotiation |      |          |
| Verification SOP Class     | 1.2.840.10008.1.1 | Implicit VR Little Endian | 1.2.840.10008.1.2 | SCU             | NONE        |      |          |

 Table 3.48: Presentation Context Table for Verification SCU



# **3.2.4.3.1.2** Proposed Presentation Contexts

Aixplorer will propose Presentation contexts as shown in Table 3.48.

# 3.2.5 Storage SCP Application Entity Specification

#### **3.2.5.1 SOP Classes**

The Aixplorer's Storage SCP AE provides Standard Conformance to the DICOM 3.0 SOP Classes described in Table 3.49.

| SOP Class Name                         | SOP Class UID                 | SCU | SCP |
|--|-------------------------------|-----|-----|
| US Image Storage                       | 1.2.840.10008.5.1.4.1.1.6.1   | No  | Yes |
| US Multi-Frame Image Storage           | 1.2.840.10008.5.1.4.1.1.3.1   | No  | Yes |
| Encapsulated PDF Storage               | 1.2.840.10008.5.1.4.1.1.104.1 | No  | Yes |
| (Retired) US Image Storage             | 1.2.840.10008.5.1.4.1.1.6     | No  | Yes |
| (Retired) US Multi-Frame Image Storage | 1.2.840.10008.5.1.4.1.1.3     | No  | Yes |

**Table 3.49:** SOP Classes for Storage SCP AE

#### 3.2.5.2 Association Policies

#### 3.2.5.2.1 General

The Storage SCP AE accepts but never initiates associations.

The maximum PDU size accepted by Storage SCP AE is described in Table 3.50 on the following page.

| Maximur | n pdu size re | eceived | 16384 |
|---------|---------------|---------|-------|

Table 3.50: Maximum PDU size received as a SCP for Storage SCP

#### 3.2.5.2.2 Number of Associations

As shown in Table 3.51, the Storage SCP AE may accept an unlimited number of simultaneous associations.

**Table 3.51:** *Number of Associations as a SCP for Storage SCP AE* 

# 3.2.5.2.3 Asynchronous Nature

The Storage SCP AE will only allow a single outstanding operation on an Association. Therefore, the Storage SCP AE will not perform asynchronous operations during negotiation.



#### 3.2.5.2.4 Implementation Identifying Information

The implementation information for the Storage SCP Application Entity is described in Table 3.52.

| Implementation Class UID    | 1.2.250.1.204.0.1.20100608.0.3.5.5 |
|-----------------------------|------------------------------------|
| Implementation Version Name | SSI_DCMTK_355                      |

 Table 3.52: DICOM Implementation Class and Version for Storage SCP AE

# 3.2.5.3 Association Initiation Policy

The Storage SCP AE does not initiate associations.

# 3.2.5.4 Association Acceptance Policy

When Storage SCP accepts an association, it will respond to storage requests. Connections from any host are accepted.

# 3.2.5.4.1 Activity – Store instances on local storage

# **3.2.5.4.1.1** Description and Sequencing of Activities

As instances are received, they are copied to the local file system and a record inserted into the local database. If the received instance is a duplicate of a previously received instance, the old file and database record will be overwritten with the new one. Aixplorer's storage area is limited, thus oldest instances will be automatically deleted.

A possible sequence of interactions between Storage SCP AE and a Remote Storage SCU AE is illustrated in Figure 3.2.7 on the next page:

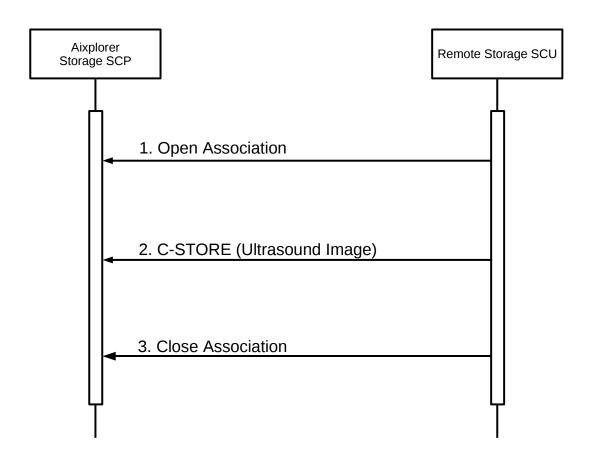
- 1. A Remote Storage SCU AE opens an association with the Aixplorer's Storage SCP AE,
- 2. Acquired image(s) is transmitted to the Storage SCP AE using a C-STORE request and the Storage SCP AE replies with a C-STORE response (status success),
- 3. Remote Storage SCU AE closes the association with the Aixplorer's Storage SCP AE.

#### **3.2.5.4.1.2** Accepted Presentation Contexts

Each time an association is initiated, both SCU and SCP proposes a number of Presentation Contexts to be used on that association. The Presentation Contexts accepted by Store SCP AE:

- for a C-Store service are defined in Table 3.53 on the facing page.
- for a C-Echo service are defined in Table 3.54 on page 54.





**Figure 3.2.7:** *Sequencing of Activity - Send Images* 



|  | Presentation Context Table   |  |                        |      |             |  |
|--|--|--|------------------------|------|-------------|--|
| Abstract Syntax                                    |  | Transfer S   | yntax                  | Role | Extended    |  |
| Name   | UID  | Name   | UID                    | Koic | Negotiation |  |
|  | Implicit VR Little Endian  | 1.2.840.10008.1.2  | SCP                    | NONE |             |  |
| Ultrasound   |  | Explicit VR Little Endian  | 1.2.840.10008.1.2.1    | SCP  | NONE        |  |
| Image  | 1.2.840.10008.5.1.4.1.1.6.1  | Explicit VR Big Endian   | 1.2.840.10008.1.2.2    | SCP  | NONE        |  |
| Storage  | 1.2.040.10000.3.1.4.1.1.0.1  | JPEG Baseline : Default Trans-<br>fer Syntax for Lossy JPEG 8<br>Bit Image Compression | 1.2.840.10008.1.2.4.50 | SCP  | NONE        |  |
|  |  | JPEG Lossless Compressed   | 1.2.840.10008.1.2.4.70 | SCP  | NONE        |  |
| I Iltro coun d                                     |  | Implicit VR Little Endian  | 1.2.840.10008.1.2      | SCP  | NONE        |  |
| Ultrasound   |  | Explicit VR Little Endian  | 1.2.840.10008.1.2.1    | SCP  | NONE        |  |
| Multi-   | 1 2 940 10009 5 1 4 1 1 2 1  | Explicit VR Big Endian   | 1.2.840.10008.1.2.2    | SCP  | NONE        |  |
| Frame 1.2.840.10008.5.1.4.1.1.3.1 Image Storage    | JPEG Baseline : Default Trans-<br>fer Syntax for Lossy JPEG 8<br>Bit Image Compression | 1.2.840.10008.1.2.4.50   | SCP                    | NONE |             |  |
|  |  | JPEG Lossless Compressed   | 1.2.840.10008.1.2.4.70 | SCP  | NONE        |  |
|  |  | Implicit VR Little Endian  | 1.2.840.10008.1.2      | SCP  | NONE        |  |
| (Retired)  |  | Explicit VR Little Endian  | 1.2.840.10008.1.2.1    | SCP  | NONE        |  |
| Ultrasound   |  | Explicit VR Big Endian   | 1.2.840.10008.1.2.2    | SCP  | NONE        |  |
| Image 1.2.840.10008.5.1.4.1.1.6<br>Storage         | JPEG Baseline : Default Trans-<br>fer Syntax for Lossy JPEG 8<br>Bit Image Compression | 1.2.840.10008.1.2.4.50   | SCP                    | NONE |             |  |
|  |  | JPEG Lossless Compressed   | 1.2.840.10008.1.2.4.70 | SCP  | NONE        |  |
| (D; 1)   |  | Implicit VR Little Endian  | 1.2.840.10008.1.2      | SCP  | NONE        |  |
| (Retired)  |  | Explicit VR Little Endian  | 1.2.840.10008.1.2.1    | SCP  | NONE        |  |
| Ultrasound   |  | Explicit VR Big Endian   | 1.2.840.10008.1.2.2    | SCP  | NONE        |  |
| Multi-<br>Frame 1.2.840.10008.5.1.4.1.1.3<br>Image | 1.2.840.10008.5.1.4.1.1.3  | JPEG Baseline : Default Trans-<br>fer Syntax for Lossy JPEG 8<br>Bit Image Compression | 1.2.840.10008.1.2.4.50 | SCP  | NONE        |  |
| Storage  |  | JPEG Lossless Compressed   | 1.2.840.10008.1.2.4.70 | SCP  | NONE        |  |
|  | Implicit VR Little Endian  | 1.2.840.10008.1.2  | SCP                    | NONE |             |  |
| Secondary  |  | Explicit VR Little Endian  | 1.2.840.10008.1.2.1    | SCP  | NONE        |  |
|  |  | Explicit VR Big Endian   | 1.2.840.10008.1.2.2    | SCP  | NONE        |  |
| Capture Image 1.2.840.10 Storage                   | 1.2.840.10008.5.1.4.1.1.7  | JPEG Baseline : Default Trans-<br>fer Syntax for Lossy JPEG 8<br>Bit Image Compression | 1.2.840.10008.1.2.4.50 | SCP  | NONE        |  |
|  |  | JPEG Lossless Compressed   | 1.2.840.10008.1.2.4.70 | SCP  | NONE        |  |

 Table 3.53: Acceptable Presentation Contexts for Storage SCP and receive storage request



|              | Presentation Context Table      |                           |                     |             |      |  |  |  |
|--------------|---------------------------------|---------------------------|---------------------|-------------|------|--|--|--|
| Ab           | Abstract Syntax Transfer Syntax |                           |                     |             |      |  |  |  |
| Name         | UID                             | Name                      | Role                | Negotiation |      |  |  |  |
|              |                                 | Implicit VR Little Endian | 1.2.840.10008.1.2   | SCP         | NONE |  |  |  |
| Verification | 1.2.840.10008.1.1               | Explicit VR Little Endian | 1.2.840.10008.1.2.1 | SCP         | NONE |  |  |  |
|              |                                 | Explicit VR Big Endian    | 1.2.840.10008.1.2.2 | SCP         | NONE |  |  |  |

**Table 3.54:** Acceptable Presentation Contexts for Storage SCP and receive Echo request

### 3.2.5.4.1.2.1. Extended Negotiation

No extended negotiation is performed, though Storage SCP:

- is a Level 2 Storage SCP (Full does not discard any data elements);
- does not support digital signatures;
- does not coerce any received data elements.

#### **3.2.5.4.1.3** SOP Specific Conformance

### 3.2.5.4.1.3.1. SOP Specific Conformance to Storage SCP SOP Classes

Storage SCP provides standard conformance to the Storage Service Class.

### 3.2.5.4.1.3.2. SOP Specific Conformance to Storage SCP SOP Classes

Storage SCP will always accept any Presentation Context for the supported SOP Classes with the supported Transfer Syntaxes. More than one proposed Presentation Context will be accepted for the same Abstract Syntax if the Transfer Syntax is supported, whether or not it is the same as another Presentation Context.

### 3.2.5.4.1.3.3. Transfer Syntax Selection Policies

The default behavior of the Storage SCP is to prefer transfer syntaxes having an explicit encoding over the default implicit transfer syntax and since Storage SCP is running on little-endian hardware it will prefer Little Endian Explicit to Big Endian Explicit transfer syntax.

#### 3.2.5.4.1.3.4. Response Status

Storage SCP will behave as described in Table 3.55 on the facing page when generating the C-STORE response command message.



| Service<br>Status | Further Meaning         | Error<br>Code | Reasons   |   |
|-------------------|-------------------------|---------------|---|---|
|                   |                         |               |   |   |
| Refused           | Out of Resources        | A7xx          | Never sent  |   |
|                   | Data Set does not match | A9xx          | Never sent – data set is not checked prior to storage |   |
| Error             | SOP Class               | АЭЛЛ          | Never sent – data set is not enecked prior to storage |   |
|                   | Cannot understand       | Cxxx          | Never sent  |   |
|                   | Coercion of Data Ele-   | B000          | Never sent - no coercion is ever performed            |   |
| Warning           | ments                   | Вооо          | Never sent - no coercion is ever performed            |   |
|                   | Data Set does not match | D007          | D007  | Navar sant data sat is not abacked prior to starage |
|                   | SOP Class               | B007          | Never sent - data set is not checked prior to storage |   |
|                   | Elements Discarded      | B006          | Never sent – all elements are always stored           |   |
| Success           | Success                 | 0000          |   |   |

 Table 3.55: Response Status for Storage SCP and Receive Storage Request

### 3.2.6 Query/Retrieve Application Entity Specification

### **3.2.6.1 SOP Classes**

The Query/Retrieve AE provides Standard Conformance to the DICOM 3.0 SOP Classes described in Table 3.56 on the next page.

| SOP Class Name                                     | SOP Class UID               | SCU | SCP |
|--|-----------------------------|-----|-----|
| Study Root Query/Retrieve Information Model – FIND | 1.2.840.10008.5.1.4.1.2.2.1 | Yes | No  |
| Study Root Query/Retrieve Information Model – MOVE | 1.2.840.10008.5.1.4.1.2.2.2 | Yes | No  |

Table 3.56: SOP Classes for AE Query/Retrieve

### 3.2.6.2 Association Policies

#### 3.2.6.2.1 General

As illustrated in Table 3.57, the DICOM 3.0 standard Application context is always specified for each association.

| Application Context Name | 1.2.840.10008.3.1.1.1 |
|--------------------------|-----------------------|

**Table 3.57:** DICOM Application Context for Query/Retrieve AE

### 3.2.6.2.2 Number of Associations

The Query/Retrieve AE may initiates Two Association at a time (see Table 3.58 on the next page):



- One C-Find request;
- One C-Move request.

| Mi  | 1 Find |
|---|--------|
| Maximum number of simultaneous Associations | 1 Move |

**Table 3.58:** Number of Associations as an Association Initiator for Query/Retrieve AE

**3.2.6.2.3 Asynchronous Nature** As illustrated in Table 3.59, the Query/Retrieve AE does not support asynchronous communication (multiple outstanding transactions over a single Association).

Maximum number of outstanding asynchronous transactions 0

**Table 3.59:** Asynchronous Nature as an Association Initiator for Query/Retrieve AE

**3.2.6.2.4 Implementation Identifying Information** The implementation information for the Query/Retrieve Application Entity is described in Table 3.60.

| Implementation Class UID    | 1.2.250.1.204.0.1.20100608.0.3.5.5 |
|-----------------------------|------------------------------------|
| Implementation Version Name | SSI_DCMTK_355                      |

**Table 3.60:** DICOM Implementation Class and Version for Query/Retrieve AE

### 3.2.6.3 Association Initiation Policy

### 3.2.6.3.1 Activity - Query Request

### 3.2.6.3.1.1 Description and Sequencing of Activity

The Find SCU attempts to initiate a new association when the user performs the query action from the user interface. If this involves recursive queries for lower query levels in the hierarchy, these will be performed on other associations. A single attempt will be made to query the remote AE. If the query fails, for whatever reason, no retry will be performed.

### 3.2.6.3.1.2 Proposed presentation Context

Each time an association is initiated, the Association Initiator proposes a number of Presentation Contexts to be used on that association. The Presentation Contexts proposed by Aixplorer for a C-Find service are defined in Table 3.2.6.3.1.2 on the facing page.



| Presentation Context Table                 |     |                           |                     |             |          |  |  |
|--|-----|---------------------------|---------------------|-------------|----------|--|--|
| Abstract Syntax Transfer Syntax            |     |                           |                     |             | Extended |  |  |
| Name                                       | UID | Name                      | Role                | Negotiation |          |  |  |
| FIND Study Root                            |     | Implicit VR Little Endian | 1.2.840.10008.1.2   | SCU         | NONE     |  |  |
| Query/Retrieve 1.2.840.10008.5.1.4.1.2.2.1 |     | Explicit VR Little Endian | 1.2.840.10008.1.2.1 | SCU         | NONE     |  |  |
| Information Model                          |     | Explicit VR Big Endian    | 1.2.840.10008.1.2.2 | SCU         | NONE     |  |  |

**Table 3.61:** Proposed Presentation Contexts for Activity Query Request

### 3.2.6.3.1.2.1. Extended Negotiation

No extended negotiation is performed. In particular, relational queries are not supported.

### 3.2.6.3.1.3 SOP Specific Conformance

### 3.2.6.3.1.3.1. SOP Specific Conformance to C-FIND SOP Classes

FIND-SCU provides standard conformance to the supported C-FIND SOP Classes. Only a single information model, Study Root, is supported. All queries are initiated at the highest level of the information model (the STUDY level), and then for each response received, recursively repeated at the next lower level(the SERIES level), in order to elucidate the "tree" of series available on the remote AE (from which the user may subsequently request a retrieval at Series level).

A CANCEL request will be sent if the number of series receive is greated than a configurable limit.

Table 3.62 on the next page show the requested identifier at the Study and Series Information level of the Study Root Query/Retrieve Information Model. The types of Matching supported by the Find SCU is the following:

- "S" indicates the identifier attribute uses Single Value Matching,
- "R" indicates Range Matching,
- "\*" indicates wildcard matching,
- "U" indicates Universal Matching,
- "L" indicates that UID lists are sent,
- "NONE" indicates that no matching is supported, but that values for this Element are requested to be returned (*i.e.* universal matching),
- "UNIQUE" indicates that this is the Unique Key for that query level, in which case Universal Matching or Single Value Matching is used depending on the query level.



| Description                        | Tag         | Type       |  |  |  |
|------------------------------------|-------------|------------|--|--|--|
| Study Level                        |             |            |  |  |  |
| Study Date                         | (0008,0020) | S, *, U, R |  |  |  |
| Study Time                         | (0008,0030) | U          |  |  |  |
| Accession Number                   | (0008,0050) | S, *, U    |  |  |  |
| Patient's Name                     | (0010,0010) | S, *, U    |  |  |  |
| Patient ID                         | (0010,0020) | S, *, U    |  |  |  |
| Study ID                           | (0020,0010) | U          |  |  |  |
| Study Instance UID                 | (0020,000D) | UNIQUE     |  |  |  |
| Modalities in Study                | (0008,0061) | U          |  |  |  |
| SOP Classes in Study               | (0008,0062) | U          |  |  |  |
| Referring Physician's Name         | (0008,0090) | U          |  |  |  |
| Study Description                  | (0008,1030) | U          |  |  |  |
| Name of Physician(s) Reading Study | (0008,1060) | U          |  |  |  |
| Patient's Birth Date               | (0010,0030) | U          |  |  |  |
| Patient's Birth Time               | (0010,0032) | U          |  |  |  |
| Patient's Sex                      | (0010,0040) | U          |  |  |  |
| Number of Study Related Series     | (0020,1206) | NONE       |  |  |  |
| Retrieve AE Title                  | (0008,0054) | U          |  |  |  |
| Series Leve                        | l           |            |  |  |  |
| Series Number                      | (0020,0011) | U          |  |  |  |
| Modality                           | (0008,0060) | S,U        |  |  |  |
| Series Instance UID                | (0020,000E) | UNIQUE     |  |  |  |
| Number of Study Related Instances  | (0020,1208) | NONE       |  |  |  |

Table 3.62: Study Root request identifier for Find SCU



### 3.2.6.3.1.3.2. Presentation Context Acceptance Criterion

The Find SCU does not accept associations.

### 3.2.6.3.1.3.3. Transfer Syntax Selection Policies

The Find SCU prefers explicit Transfer Syntaxes. If offered a choice of Transfer Syntaxes in the accepted Presentation Contexts, it will choose the Little-Endian Explicit Transfer Syntax.

### 3.2.6.3.1.3.4. Response Status

The Find SCU will behave as described in Table 3.63 in response to the status returned in the C-FIND response command message(s).

### 3.2.6.3.2 Activity - Retrieve Exam

### 3.2.6.3.2.1 Description and Sequencing of Activity

For series selected from the user interface to be retrieved, a single attempt will be made to retrieve them from the selected remote AE. If the retrieve fails, for whatever reason, no retry will be performed.

#### 3.2.6.3.2.2 Proposed presentation Context

Each time an association is initiated, the Association Initiator proposes a number of Presentation Contexts to be used on that association. The Presentation Contexts proposed by Aixplorer for a C-Move service are defined in Table 3.64.

### 3.2.6.3.2.2.1. Extended Negotiation

No extended negotiation is performed.

In particular, relational retrievals are not supported.

### 3.2.6.3.2.3 SOP Specific Conformance

### 3.2.6.3.2.3.1. SOP Specific Conformance to C-FIND SOP Classes

The Move SCU provides standard conformance to the supported C-MOVE SOP Classes. Only a single information model, Study Root, is supported. A retrieval will be performed at the SERIES level.

No CANCEL requests are ever issued.

The retrieval is performed from the AE that was specified in the Retrieve AE attribute returned from the query performed by FIND-SCU. The instances are retrieved to the current application's local database by specifying the destination as the AE Title of the STORE-SCP AE of the local application.



| Service<br>Status | Further Meaning  | Error<br>Code | Behavior   |
|-------------------|--|---------------|--|
| Refused           | Out of Resources   | A700          | Current query is terminated, remaining queries continue.   |
| Error             | Identifier does not match SOP Class  | A900          | Current query is terminated, remaining queries continue  |
|                   | Unable to process  | Cxxx          | Current query is terminated, remaining queries continue  |
| Cancel            | Matching terminated due to Cancel request  | FE00          | A CANCEL request will be sent if the number of series receive is greated than a configurable limit |
| Success           | Matching is complete - No final Identifier is supplied   | 0000          | Current query is terminated, remaining queries continue  |
| Pending           | Matches are continuing - Current Match is supplied and any Optional Keys were supported in the same manner as Required Keys          | FF00          | Identifier used to populate browser and trigger recursive lower level queries                      |
|                   | Matches are continuing - Warning that one or more Optional Keys were not supported for existence and/or matching for this Identifier | FF01          | Identifier used to populate browser and trigger recursive lower level queries                      |

 Table 3.63: Response Status for Find SCU and Query Remote AE Request



| Presentation Context Table                 |     |                           |                     |             |          |  |  |
|--|-----|---------------------------|---------------------|-------------|----------|--|--|
| Abstract Syntax Transfer Syntax            |     |                           |                     |             | Extended |  |  |
| Name                                       | UID | Name                      | Role                | Negotiation |          |  |  |
| MOVE Study Root                            |     | Implicit VR Little Endian | 1.2.840.10008.1.2   | SCU         | NONE     |  |  |
| Query Retrieve 1.2.840.10008.5.1.4.1.2.2.2 |     | Explicit VR Little Endian | 1.2.840.10008.1.2.1 | SCU         | NONE     |  |  |
| Information Model                          |     | Explicit VR Big Endian    | 1.2.840.10008.1.2.2 | SCU         | NONE     |  |  |

 Table 3.64: Proposed Presentation Contexts for Activity Retrieve Exam Request

### 3.2.6.3.2.3.2. Presentation Context Acceptance Criterion

The Move SCU does not accept associations.

### 3.2.6.3.2.3.3. Transfer Syntax Selection Policies

The Move SCU prefers explicit Transfer Syntaxes. If offered a choice of Transfer Syntaxes in the accepted Presentation Contexts, it will choose the Little-Endian Explicit Transfer Syntax.

### 3.2.6.3.2.3.4. Response Status

The Move SCU will behave as described in Table 3.65 in response to the status returned in the C-MOVE response command message(s).

#### 3.2.6.3.2.3.5. Sub-operation dependent behavior

Since the C-MOVE operation is dependent on completion of C-STORE sub-operations that are occurring on a separate association, the question of failure of operations on the other association(s) must be considered.

The Move SCU completely ignores whatever activities are taking place in relation to the Storage SCP AE that is receiving the retrieved instances. Once the C-MOVE has been initiated it runs to completion (or failure) as described in the C-MOVE response command message(s). There is no attempt by Move SCU to confirm that instances have actually been successfully received or locally stored. Whether or not completely or partially successfully retrievals are made available in the local database to the user is purely dependent on the success or failure of the C-STORE sub-operations, not on any explicit action by Move SCU.

Whether or not the remote AE attempts to retry any failed C-STORE sub-operations is beyond the control of Move SCU.

If the association on which the C-MOVE was issued is aborted for any reason, whether or not the C- STORE sub-operations continue is dependent on the remote AE; the local Storage SCP will continue to accept associations and storage operations regardless.



| Service<br>Status | Further Meaning  | Status<br>Code | Related<br>Fields  | Behavior   |
|-------------------|--|----------------|--|--|
| Refused           | Out of Resources - Unable to cal- culate number of matches | A701           | (0000,0902)  | Retrieval is terminated  |
|                   | Out of Resources -<br>Unable to perform<br>sub-operations  | A702           | (0000,1020)<br>(0000,1021)<br>(0000,1022)<br>(0000,1023) | Retrieval is terminated  |
|                   | Move Destination unknown                                   | A801           | (0000,0902)  | Retrieval is terminated  |
| Failed            | Identifier does not match SOP Class                        | A900           | (0000,0901)<br>(0000,0902)<br>(0000,0901)                | Retrieval is terminated  |
|                   | Unable to process  | Cxxx           | (0000,0902)  | Retrieval is terminated  |
| Cancel            | Sub-operations<br>terminated due to<br>Cancel Indication   | FE00           | (0000,1020)<br>(0000,1021)<br>(0000,1022)<br>(0000,1023) | Retrieval is terminated (should never occur, since cancels never issued) |
| Warning           | Sub-operations Complete - One or more Failures             | B000           | (0000,1020)<br>(0000,1022)<br>(0000,1023)                | Retrieval is terminated  |
| Success           | Sub-operations<br>Complete - No<br>Failures                | 0000           | (0000,1020)<br>(0000,1021)<br>(0000,1022)<br>(0000,1023) | Retrieval is terminated  |
| Pending           | Sub-operations are continuing                              | FF00           | (0000,1020)<br>(0000,1021)<br>(0000,1022)<br>(0000,1023) | Retrieval continues  |

 Table 3.65: Response Status for Move SCU and retrieve from Remote AE Request



### 3.2.6.4 Association Acceptance Policy

The Query/Retrieve AE does not accepts Associations.

### 3.3 Network Interfaces

### 3.3.1 Physical Network Interface

Aixplorer supports a single network interface. The following physical network interfaces are supported:

- Ethernet 10baseT;
- Ethernet 100baseT;
- Ethernet 1000baseT.

### 3.3.2 Additional Protocols

Aixplorer conforms to the System Management Profiles listed in the Table below. All requested transactions for the listed profiles and actors are supported. Support for optional transactions is listed in the Table 3.66 on the next page:

| Profile Name         | Actor       | <b>Protocols Used</b> | <b>Optional Transaction</b> |
|----------------------|-------------|-----------------------|-----------------------------|
| Network Address      | DHCP Client | DHCP                  | N/A                         |
| Management           | DNS Client  | DNS                   | N/A                         |
| Time Synchronization | NTP Client  | NTP                   | N/A                         |

**Table 3.66:** Supported System Management profiles

#### 3.3.2.1 DHCP

DHCP can be used to obtain TCP/IP network configuration information. The network parameters obtainable via DHCP are shown in Table 3.67. The Default Value column of the table shows the default used if the DHCP server does not provide a value. Support for DHCP can be configured via the "Network Configuration" Window. If DHCP is not in use, TCP/IP network configuration information can be manually configured via the "Network Configuration" Window. If the DHCP server refuses to renew a lease on the assigned IP address all active DICOM Associations will be aborted.

### 3.3.2.2 DNS

DNS can be used for address resolution. If DHCP is not in use or the DHCP server does not return any DNS server addresses, the identity of a DNS server can be configured via the "Network Configuration" window.



| <b>DHCP Parameter</b> | Default Value              |
|-----------------------|----------------------------|
| IP Address            | None                       |
| Subnet mask           | Derived from IP Address    |
| Time offset           | Site configurable          |
| MTU                   | Network Hardware Dependent |

**Table 3.67:** Supported DHCP Parameters

#### 3.3.2.3 NTP

One NTP Servers can be configured via the "Regional" window. If no NTP Servers are identified then the local clock will be used as a time reference.

### 3.3.2.4 LDAP

LPAD is not supported.

### 3.3.3 IPv4 and IPv6 Support

This product only supports IPv4 connections.

## 3.4 Configuration

### 3.4.1 AE Title/Presentation Address Mapping

All local applications use the AE Titles and TCP/IP Ports configured via the "System Configuration" → "Administration" → "Devices" tab of Aixplorer. The Field Service Engineer can configure Aixplorer's own DICOM parameter via the "System DICOM Options" Window. The AE Title must be configured during installation. This AE Title is shared between all local applications.

Please refer to the user's guide for configuration and use of DICOM Storage.

#### 3.4.2 Parameters

Aixplorer configurable parameters are accessible through the "System Configuration"  $\rightarrow$  "Devices Settings"  $\rightarrow$  "System DICOM Options" tab of Aixplorer. The three following boxes allow user to configure each Application Entity :

- "Main DICOM options": this box allow user to configure the basic DICOM services for an acquisition modality (Store SCU, Print SCU, Modality Worklist SCU, Store Commit SCU). The different settings are:
  - AE Title: default is AIXPLORER
  - Debug and Verbose mode: default is disabled



- Verification port and Store Commit port: default is 8013 (value must be > 1024)
- Station location : default is echo1
- Number of tries before error logging default is 3
- Retry delay between 2 tries : default is 1000 ms
- Connection Timeout: default is 10 ms
- "Store SCP options": this box allow user to configure the STORE SCP's parameters:
  - AE Title: default is AIXPLORER\_QR
  - listening port : default is 8014
  - deletion method: this option define retrieved instances' deletion policy.
- "Q/R SCU options": this box allow user to configure the Query/Retrieve parameters:
  - AE Title: default is AIXPLORER\_QR
  - Max responses: limit the number of responses received during a request
  - Automatic Query: if activated, sends automatically a query for the current patient at exam creation
  - Automatic Retrieve : if activated, sends automatically a retrieve request for the current patient at exam creation

The Aixplorer User must set the AE Title, port-number, host-name for an unlimited number of remote Storage SCP, remote Storage Commitment SCP, and Print SCP enabling one or more of them.

The Aixplorer User must set the AE Title, port-number, host-name for an unlimited number of remote MWL SCPs and MPPS SCPs, and Query/Retrieve SCPs enabling only one of them at a given time.

Please refer to the user's guide for configuration and use of DICOM Storage.



# Chapter 4

# **Media Interchange**

# 4.1 Implementation Model

### 4.1.1 Application Data flow

The Offline-Media Application Entity exports images and PDF reports to a CD-R, DVD, USB Storage medium. It is associated with the local real-world activities "Export to CD-R, DVD", "Export to USB". These real-world activities are performed upon user request for selected patients, studies or instances (images or PDF reports). The application data flow diagram for media storage is illustrated on figure 4.1.1 on the next page.

### **4.1.2** Functional Definitions of Application Entities

### 4.1.2.1 Functional Definition of Media Creation Application Entity

Activation of the "Export to CD-R, DVD", "Export to USB" buttons will pass the currently selected patients, studies or instances to the media creation service. The SOP Instances associated with the selection will be collected into one job. The contents of each export job will be written to a single CD-R or DVD media.

### 4.1.3 Sequencing of Real-Word Activities

At least one image must exist and be selected before the media creation service can be invoked. The operator can insert a new media at any time before or after invocation of the service. It will wait indefinitely for a media to be inserted before starting to write to the media device. If no media is available the media creation job can be canceled from the job queue.

### 4.1.4 File Meta Information for Implementation Class and Version

The implementation information written to the File Meta Header in each file is described in Table 4.1 on the following page.



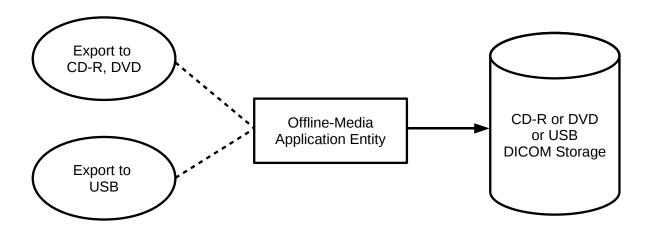


Figure 4.1.1: Application Data Flow for Media Storage

| Implementation Class UID    | 1.2.250.1.59.453.280 |
|-----------------------------|----------------------|
| Implementation version name | ACC_ETIAM_280        |

 Table 4.1: DICOM Implementation Class and Version for DICOMDIR creation



# 4.2 Application Entity Specifications

### 4.2.1 Offline-Media Application Entity Specification

The Application Entity provides standard conformance to the Media Storage Service Class. The Application Profiles and roles are listed in Table 4.2.

| Application Profile supported                   | Real World Activity | Role |  |  |
|---|---------------------|------|--|--|
| Compact Disk - Recordable                       |                     |      |  |  |
| General Purpose CD-R Profiles (STD-GEN-         | Export to CD-R      | FSC  |  |  |
| (CD)  |                     |      |  |  |
| Ultrasound application profile - Single Frame   | Export to CD-R      | FSC  |  |  |
| Image Display (STD-US-ID-SF-CDR)                |                     |      |  |  |
| Ultrasound application profile - Single& Multi- | Export to CD-R      | FSC  |  |  |
| Frame Image Display (STD-US-ID-MF-CDR)          |                     |      |  |  |
| 120 mm DVD                                      |                     |      |  |  |
| General Purpose DVD Interchange with JPEG       | Export to DVD       | FSC  |  |  |
| (STD-GEN-DVD-JPEG)                              |                     |      |  |  |
| Ultrasound application profile - Single Frame   | Export to DVD       | FSC  |  |  |
| Image Display (STD-US-ID-SF-DVD)                |                     |      |  |  |
| Ultrasound application profile - Single& Multi- | Export to DVD       | FSC  |  |  |
| Frame (STD-US-ID-MF-DVD)                        |                     |      |  |  |
| DVD Interchange with MPEG2 MP@ML                | Export to DVD       | FSC  |  |  |
| (STD-DVD-MPEG2-MPML)                            |                     |      |  |  |
| USB connected removable devices <sup>1</sup>    |                     |      |  |  |
| General Purpose USB Media Interchange with      | Export to USB       | FSC  |  |  |
| JPEG (STD-GEN-USB-JPEG) )                       |                     |      |  |  |

<sup>&</sup>lt;sup>1</sup>The DICOMDIR file is not in the root directory of the medium

**Table 4.2:** Application Profiles, activities, and roles for Offline Media

### **4.2.1.1** File Meta Information for the Application Entity

The Source Application Entity Title included in the File Meta Header is the same AE Title than the one configured for Basic DICOM Option.

#### 4.2.1.2 Real-World Activities

### 4.2.1.2.1 Activity – Export to CD-R DVD

The Offline-Media Application Entity acts as an FSC when requested to export SOP Instances from the local database to a CD-R or DVD medium. The medium characteristics are automatically detected by the system and shown to user. After user selection of patients, studies and images from the review list window, an exportation job is created by pressing the "CD-R



/DVD" button. The contents of the export job will be written together with a corresponding DICOMDIR to a single-session CDR/DVD. Writing in multi-session mode is not supported. The user can cancel an export job in the job queue.

Please refer to the user's guide for configuration and use of DICOM Storage.

### **4.2.1.2.1.1** Media Storage Application Profiles

The Offline-Media Application Entity support the Application Profile described in Table 4.3.

| <b>Application Profile supported</b> |
|--------------------------------------|
| STD-GEN-CD                           |
| STD-US-ID-SF-CDR                     |
| STD-US-ID-MF-CDR                     |
| STD-GEN-DVD-JPEG                     |
| STD-US-ID-SF-DVD                     |
| STD-US-ID-MF-DVD                     |
| STD-DVD-MPEG2-MPML                   |

**Table 4.3:** Media Storage Application Profiles for CDR/DVD

### 4.2.1.2.1.1.1. Options

The Offline-Media Application Entity supports the SOP Classes and Transfer Syntaxes listed in the Table 4.5 on page 73. Please note that when a Storage Application Profile is selected, the most adapted Transfer Syntaxes is selected for each IOD. At any time Transfer syntaxes can be forced to any value listed in Table 4.5 on page 73. In such case, the created DICOM instances may not follow the Application profile. As a result, the DICOM instances will be present on the DICOM media, but won't be referenced in the DICOMDIR.

| <b>Information Object Definition</b> | SOP Class UID                     | Transfer Syntax UID            | Transfer Syntax        |
|--------------------------------------|-----------------------------------|--------------------------------|------------------------|
|                                      |                                   | Implicit VR Little Endian      | 1.2.840.10008.1.2      |
|                                      |                                   | Explicit VR Little Endian      | 1.2.840.10008.1.2.1    |
| Ultrasound Image Storage             | 1.2.840.10008.5.1.4.1.1.6.1       | Explicit VR Big Endian         | 1.2.840.10008.1.2.2    |
|                                      | 1.2.840.10008.3.1.4.1.1.6.1       | JPEG Baseline : Default Trans- |                        |
|                                      |                                   | fer Syntax for Lossy JPEG 8    | 1.2.840.10008.1.2.4.50 |
|                                      |                                   | Bit Image Compression          |                        |
|                                      |                                   | JPEG Lossless Compressed       | 1.2.840.10008.1.2.4.70 |
|                                      |                                   | Implicit VR Little Endian      | 1.2.840.10008.1.2      |
| VII                                  |                                   | Explicit VR Little Endian      | 1.2.840.10008.1.2.1    |
|                                      |                                   | Explicit VR Big Endian         | 1.2.840.10008.1.2.2    |
| Ultrasound Multi-Frame Image         | 1 2 0 4 0 1 0 0 0 0 5 1 4 1 1 2 1 |                                |                        |

Offrasound Muffi-Frame Image

Storage

1.2.840.10008.5.1.4.1.1.3.1



|  |                               | JPEG Baseline : Default Trans-<br>fer Syntax for Lossy JPEG 8<br>Bit Image Compression | 1.2.840.10008.1.2.4.50  |
|--|-------------------------------|--|-------------------------|
|  |                               | JPEG Lossless Compressed   | 1.2.840.10008.1.2.4.70  |
|  |                               | MPEG2 Main Profile @ Main<br>Level   | 1.2.840.10008.1.2.4.100 |
|  |                               | Implicit VR Little Endian  | 1.2.840.10008.1.2       |
|  |                               | Explicit VR Little Endian  | 1.2.840.10008.1.2.1     |
| (Retired) Ultrasound Image Storage     | 1.2.840.10008.5.1.4.1.1.6     | Explicit VR Big Endian   | 1.2.840.10008.1.2.2     |
|  |                               | JPEG Baseline : Default Trans-   |                         |
|  |                               | fer Syntax for Lossy JPEG 8  | 1.2.840.10008.1.2.4.50  |
|  |                               | Bit Image Compression  |                         |
|  |                               | JPEG Lossless Compressed   | 1.2.840.10008.1.2.4.70  |
|  |                               | Implicit VR Little Endian  | 1.2.840.10008.1.2       |
|  |                               | Explicit VR Little Endian  | 1.2.840.10008.1.2.1     |
| (Retired) Ultrasound Multi-Frame Image |                               | Explicit VR Big Endian   | 1.2.840.10008.1.2.2     |
| Storage                                | 1.2.840.10008.5.1.4.1.1.3     | JPEG Baseline : Default Trans-<br>fer Syntax for Lossy JPEG 8<br>Bit Image Compression | 1.2.840.10008.1.2.4.50  |
|  |                               | JPEG Lossless Compressed   | 1.2.840.10008.1.2.4.70  |
|  |                               | MPEG2 Main Profile @ Main<br>Level   | 1.2.840.10008.1.2.4.100 |
|  |                               | Implicit VR Little Endian  | 1.2.840.10008.1.2       |
| Encapsulated PDF Storage               |                               | Explicit VR Little Endian  | 1.2.840.10008.1.2.1     |
| Encapsulated FDF Stolage               | 1.2.840.10008.5.1.4.1.1.104.1 | Explicit VR Big Endian   | 1.2.840.10008.1.2.2     |
|  |                               | JPEG Lossless Compressed   | 1.2.840.10008.1.2.4.70  |

Table 4.4: IODs, SOP Classes and Transfer Syntaxes for the Offline media

### 4.2.1.2.2 Activity – Export to USB

The Offline-Media Application Entity acts as an FSC when requested to export SOP Instances from the local database to USB medium. The medium characteristics are automatically detected by the system and shown to user. After user selection of patients, studies and images from the review list window, an exportation job is created by pressing the "USB" button. The contents of the export job will be written together with a corresponding DICOMDIR to the following filesystem hierarchy: at the root of the medium a folder named "Aixplorer" is created, in this folder will be created for each job a second folder whose name depends on date and time exportation job was created. Please note that this implementation does not follow the DICOM standard but allow user to create several DICOM media on one USB medium without mixing the contents of two different jobs.

Please refer to the user's guide for configuration and use of DICOM Storage.



### **4.2.1.2.2.1** Media Storage Application Profiles

The Offline-Media Application Entity support the STD-GEN-USB-JPEG Application Profile.

### **4.2.1.2.2.2** Media Storage Application Profiles

The Offline-Media Application Entity supports the SOP Classes and Transfer Syntaxes listed in the Table 4.5 on the next page. Please note that when a Storage Application Profile is selected, the most adapted Transfer Syntaxes is selected for each IOD. At any time Transfer syntaxes can be forced to any value listed in Table 4.5 on the facing page. In such case, the created DICOM instances may not follow the Application profile. As a result, the DICOM instances will be present on the DICOM media, but won't be referenced in the DICOMDIR.

| <b>Information Object Definition</b>   | SOP Class UID               | Transfer Syntax UID            | Transfer Syntax         |
|--|-----------------------------|--------------------------------|-------------------------|
|  |                             | Implicit VR Little Endian      | 1.2.840.10008.1.2       |
|  |                             | Explicit VR Little Endian      | 1.2.840.10008.1.2.1     |
| Ultrasound Image Storage               | 1.2.840.10008.5.1.4.1.1.6.1 | Explicit VR Big Endian         | 1.2.840.10008.1.2.2     |
|  | 1.2.840.10008.3.1.4.1.1.0.1 | JPEG Baseline : Default Trans- |                         |
|  |                             | fer Syntax for Lossy JPEG 8    | 1.2.840.10008.1.2.4.50  |
|  |                             | Bit Image Compression          |                         |
|  |                             | JPEG Lossless Compressed       | 1.2.840.10008.1.2.4.70  |
|  |                             | Implicit VR Little Endian      | 1.2.840.10008.1.2       |
|  |                             | Explicit VR Little Endian      | 1.2.840.10008.1.2.1     |
| Ultrasound Multi-Frame Image           | 1.2.840.10008.5.1.4.1.1.3.1 | Explicit VR Big Endian         | 1.2.840.10008.1.2.2     |
| Storage                                | 1.2.040.10000.3.1.4.1.1.3.1 | JPEG Baseline : Default Trans- |                         |
|  |                             | fer Syntax for Lossy JPEG 8    | 1.2.840.10008.1.2.4.50  |
|  |                             | Bit Image Compression          |                         |
|  |                             | JPEG Lossless Compressed       | 1.2.840.10008.1.2.4.70  |
|  |                             | MPEG2 Main Profile @ Main      | 1.2.840.10008.1.2.4.100 |
|  |                             | Level                          | 1.2.040.10000.1.2.4.100 |
|  |                             | Implicit VR Little Endian      | 1.2.840.10008.1.2       |
|  |                             | Explicit VR Little Endian      | 1.2.840.10008.1.2.1     |
| (Retired) Ultrasound Image Storage     | 1.2.840.10008.5.1.4.1.1.6   | Explicit VR Big Endian         | 1.2.840.10008.1.2.2     |
|  |                             | JPEG Baseline : Default Trans- |                         |
|  |                             | fer Syntax for Lossy JPEG 8    | 1.2.840.10008.1.2.4.50  |
|  |                             | Bit Image Compression          |                         |
|  |                             | JPEG Lossless Compressed       | 1.2.840.10008.1.2.4.70  |
|  |                             | Implicit VR Little Endian      | 1.2.840.10008.1.2       |
|  |                             | Explicit VR Little Endian      | 1.2.840.10008.1.2.1     |
| (Retired) Ultrasound Multi-Frame Image |                             | Explicit VR Big Endian         | 1.2.840.10008.1.2.2     |
| Storage                                | 1.2.840.10008.5.1.4.1.1.3   | JPEG Baseline : Default Trans- |                         |
|  |                             | fer Syntax for Lossy JPEG 8    | 1.2.840.10008.1.2.4.50  |
|  |                             | Bit Image Compression          |                         |



|                           |                               | JPEG Lossless Compressed  | 1.2.840.10008.1.2.4.70  |
|---------------------------|-------------------------------|---------------------------|-------------------------|
|                           |                               | MPEG2 Main Profile @ Main | 1.2.840.10008.1.2.4.100 |
|                           |                               | Level                     | 1.2.840.10008.1.2.4.100 |
|                           |                               | Implicit VR Little Endian | 1.2.840.10008.1.2       |
| Encapsulated PDF Storage  |                               | Explicit VR Little Endian | 1.2.840.10008.1.2.1     |
| Encapsulated 1 D1 Storage | 1.2.840.10008.5.1.4.1.1.104.1 | Explicit VR Big Endian    | 1.2.840.10008.1.2.2     |
|                           |                               | JPEG Lossless Compressed  | 1.2.840.10008.1.2.4.70  |

 Table 4.5: IODs, SOP Classes and Transfer Syntaxes for the Offline media

# 4.3 Augmented and Private Application Profiles

Aixplorer does not support any augmented for private application profiles.

# 4.4 Media Configuration

The local applications use the AE Titles configured via the "System Configuration"  $\rightarrow$  "Administration"  $\rightarrow$  "Devices" tab of Aixplorer.

Please refer to the user's guide for configuration and use of DICOM Storage.



# Chapter 5

# **Support of Extended Character Sets**

All Aixplorer DICOM applications support the following character set:

| DICOM       | Character Set     | Coverage   |
|-------------|-------------------|--|
| ISO_IR 6    | ASCII             |  |
| ISO_IR 100  | Latin alphabet #1 | Afrikaans, Albanian, Breton, Catalan, Danish, En-      |
|             |                   | glish (UK and US), Faroese, Galician, German, Ice-     |
|             |                   | landic, Irish (new orthography), Italian, Kurdish (The |
|             |                   | Kurdish Unified Alphabet), Latin (basic classical or-  |
|             |                   | thography), Leonese, Luxembourgish (basic classical    |
|             |                   | orthography), Norwegian (Bokmål and Nynorsk), Oc-      |
|             |                   | citan, Portuguese (Portuguese and Brazilian), Rhaeto-  |
|             |                   | Romanic, Scottish Gaelic, Spanish, Swahili, Swedish,   |
|             |                   | Walloon, Basque  |
| ISO_IR 101  | Latin alphabet #2 | Bosnian, Croatian, Czech, German, Hungarian, Pol-      |
|             |                   | ish, Romanian, Serbian (when in the Latin script),     |
|             |                   | Slovak, Slovene, Upper Sorbian, and Lower Sorbian      |
| ISO_IR 109  | Latin alphabet #3 | Turkish, Maltese and Esperanto                         |
| ISO_IR 110  | Latin alphabet #4 | Estonian, Latvian, Lithuanian, Greenlandic, and Sami   |
| ISO_IR 144  | Cyrillic          | Bulgarian, Russian, Rusyn, Bosnian, Serbian, Mace-     |
|             |                   | donian, Ukrainian, Moldovan, Kazakh, Uzbek, Kyr-       |
|             |                   | gyz, Tajik, Tuvan, Mongolian                           |
| ISO_IR 127  | Arabic            |  |
| ISO_IR 126  | Greek             |  |
| ISO_IR 138  | Hebrew            |  |
| ISO_IR 148  | Latin alphabet #5 | Turkish  |
| ISO-2022-JP | Japanese          |  |
| GB18030     | Chinese           |  |
| ISO_IR 192  | Unicode           |  |

 Table 5.1: Supported Character Set

The character set has to be configured for each remote DICOM server.



# Chapter 6

# **Security**

Aixplorer does not support any specific security measures. It is assumed that Aixplorer is used within a secured environment. It is assumed that a secured environment includes at a minimum:

- 1. Firewall or router protections to ensure that only approved external hosts have network access to Aixplorer.
- 2. Firewall or router protections to ensure that Aixplorer only has network access to approved external hosts and services.
- 3. Any communication with external hosts and services outside the locally secured environment use appropriate secure network channels (*e.g.* such as a Virtual Private Network (VPN)).

Other network security procedures such as automated intrusion detection may be appropriate in some environments. Additional security features may be established by the local security policy and are beyond the scope of this conformance statement.



**Appendix** 

# Appendix A

# **IOD** contents

### A.1 Created SOP instances

The following tables use a number of abbreviations. The abbreviations used in the "Presence of ..." column are:

- VNAP: Value Not Always Present (attribute sent zero length if no value is present);
- ANAP: Attribute Not Always Present;
- ALWAYS : Always Present;
- EMPTY: Attribute is sent without a value.

The abbreviations used in the "Source" column:

- USER: the attribute value source is from User input;
- MWL: the attribute value source is from DICOM Modality Worklist Service;
- AUTO: the attribute value is generated automatically;
- CONFIG: the attribute value source is a configurable parameter.

Note: All dates and times are encoded in the local configured calendar and time. Date, Time and Time zone are configured using the "System Configuration"  $\rightarrow$  "System Display"  $\rightarrow$  "Regional" tab.

### **A.1.1 US Image IOD Modules**

See Table A.1 on the next page.

### **A.1.2** US Multi-Frame Image IOD Module

See table A.2 on page 83.



| IE                  | Module                | Reference             | Presence of Module |
|---------------------|-----------------------|-----------------------|--------------------|
| Patient             | Patient               | Table A.4 on page 84  | ALWAYS             |
| Study               | General Study         | Table A.5 on page 85  | ALWAYS             |
| Study               | Patient Study         | Table A.6 on page 85  | ALWAYS             |
| Series              | General Series        | Table A.7 on page 86  | ALWAYS             |
| Equipment           | General Equipment     | Table A.9 on page 87  | ALWAYS             |
|                     | General Image         | Table A.12 on page 88 | ALWAYS             |
|                     | Image Pixel           | Table A.13 on page 88 | ALWAYS             |
|                     | Contrast/bolus        | Table A.14 on page 89 | ANAP               |
| Image               | Device                | Table A.11 on page 88 | ANAP               |
|                     | US Region Calibration | Table A.17 on page 89 | ALWAYS             |
|                     | US Image              | Table A.18 on page 90 | ALWAYS             |
|                     | SOP Common            | Table A.20 on page 91 | ALWAYS             |
| Extended Attributes | Private Application   | Table B.1 on page 97  | ANAP               |
| LACHUCU AUTOUICS    | Extra Module          | Table A.22 on page 92 | ALWAYS             |

**Table A.1:** US Image IOD Modules

# **A.1.3** Encapsulated PDF IOD Module

See table A.3 on the facing page.



| IE                  | Module                | Reference                  | Presence of Module |
|---------------------|-----------------------|----------------------------|--------------------|
| Patient             | Patient               | Table A.4 on the next page | ALWAYS             |
| Study               | General Study         | Table A.5 on page 85       | ALWAYS             |
| Study               | Patient Study         | Table A.6 on page 85       | ALWAYS             |
| Series              | General Series        | Table A.7 on page 86       | ALWAYS             |
| Equipment           | General Equipment     | Table A.9 on page 87       | ALWAYS             |
|                     | General Image         | Table A.12 on page 88      | ALWAYS             |
|                     | Image Pixel           | Table A.13 on page 88      | ALWAYS             |
|                     | Contrast/bolus        | Table A.14 on page 89      | ANAP               |
|                     | Cine                  | Table A.15 on page 89      | ALWAYS             |
| Image               | Multi-Frame           | Table A.16 on page 89      | ALWAYS             |
|                     | Device                | Table A.11 on page 88      | ANAP               |
|                     | US Region Calibration | Table A.17 on page 89      | ALWAYS             |
|                     | US Image              | Table A.18 on page 90      | ALWAYS             |
|                     | SOP Common            | Table A.20 on page 91      | ALWAYS             |
| Extended Attributes | Extra Module          | Table A.22 on page 92      | ALWAYS             |

**Table A.2:** US Multi-Frame Image IOD Module

| IE                  | Module            | Reference                  | Presence of Module |
|---------------------|-------------------|----------------------------|--------------------|
| Patient             | Patient           | Table A.4 on the next page | ALWAYS             |
| Study               | General Study     | Table A.5 on page 85       | ALWAYS             |
| Study               | Patient Study     | Table A.6 on page 85       | ALWAYS             |
| Series              | Encapsulated Doc- | Table A.8 on page 87       | ALWAYS             |
|                     | ument Series      |                            |                    |
| Equipment           | General Equipment | Table A.9 on page 87       | ALWAYS             |
| Equipment           | SC Equipment      | Table A.19 on page 90      | ALWAYS             |
| Encapsulated        | Encapsulated Doc- | Table A.21 on page 91      | ALWAYS             |
| Document            | ument             |                            |                    |
|                     | SOP Common        | Table A.20 on page 91      | ALWAYS             |
| Extended Attributes | Extra Module      | Table A.23 on page 93      | ALWAYS             |

 Table A.3: Encapsulated PDF IOD Module



# **A.1.4** Common Modules

| Attribute Name              | Tag         | VR | Value  | Presence of Value | Source       |
|-----------------------------|-------------|----|--|-------------------|--------------|
| Patient's Name              | (0010,0010) | PN | From Modality Worklist or user input. Values supplied via Modality Worklist will be entered as received. | VNAP              | MWL/<br>USER |
| Patient ID                  | (0010,0020) | LO | From Modality Worklist or user input   | VNAP              | MWL/<br>USER |
| Issuer of Patient ID        | (0010,0021) | LO | From Modality Worklist or empty  | VNAP              | MWL          |
| Patient's Birth Date        | (0010,0030) | DA | From Modality Worklist or user input   | VNAP              | MWL/<br>USER |
| Patient's Sex               | (0010,0040) | CS | From Modality Worklist or user input   | VNAP              | MWL/<br>USER |
| Referenced Patient Sequence | (0008,1120) | SQ | From Modality Worklist   | VNAP              | MWL          |
| Patient's Birth Time        | (0010,0032) | TM | From Modality Worklist   | VNAP              | MWL          |
| Other Patient ID            | (0010,1000) | LO | From Modality Worklist   | VNAP              | MWL          |
| Patient Comments            | (0010,4000) | LT | From Modality Worklist or user input   | VNAP              | USER         |
| Patient Identity Removed    | (0012,0062) | CS | de-identification selected by user   | VNAP              | USER         |
| De-identification<br>Method | (0012,0063) | LO | de-identification selected by user   | VNAP              | USER         |
| Ethnic Group                | (0010,2160) | SH | From Modality Worklist   | VNAP              | MWL          |

 Table A.4: Patient Module Attributes of created SOP Instances



| Attribute Name             | Tag         | VR | Value  | Presence of Value | Source       |
|----------------------------|-------------|----|--|-------------------|--------------|
| Study Instance UID         | (0020,000D) | UI | From Modality Worklist or generated by the device. | ALWAYS            | MWL/<br>USER |
| Study Date                 | (0008,0020) | DA | <yyyymmdd></yyyymmdd>                              | ALWAYS            | AUTO         |
| Study Time                 | (0008,0030) | TM | <hhmm></hhmm>                                      | ALWAYS            | AUTO         |
| Referring Physician's Name | (0008,0090) | PN | From Modality Worklist or user input               | VNAP              | MWL/<br>USER |
| Study ID                   | (0020,0010) | SH | Generated by the device                            | ALWAYS            | MWL/<br>AUTO |
| Accession Number           | (0008,0050) | SH | From Modality Worklist or user input.              | VNAP              | AUTO         |
| Study Description          | (0008,1030) | LO | user input   | VNAP              | USER         |
| Referenced Study Sequence  | (0008,1110) | SQ | Generated by the device                            | VNAP              | AUTO         |
| Procedure Code Sequence    | (0008,1032) | SQ | From Modality Worklist                             | VNAP              | AUTO         |

 Table A.5: General Study Module of created SOP Instances

| Attribute Name               | Tag         | VR | Value                                   | Presence of Value | Source       |
|------------------------------|-------------|----|---|-------------------|--------------|
| Patient's Age                | (0010,1010) | AS | Generated from Patient's Birth<br>Date  | VNAP              | AUTO         |
| Patient's Size               | (0010,1020) | DS | user input or from Modality<br>Worklist | VNAP              | USER/<br>MWL |
| Patient's Weight             | (0010,1030) | DS | user input or from Modality<br>Worklist | VNAP              | USER/<br>MWL |
| Additional Patient's History | (0010,21B0) | LT | From Modality Worklist                  | VNAP              | MWL          |
| Admission ID                 | (0038,0010) | LO | From Modality Worklist                  | VNAP              | USER         |

 Table A.6: Patient Study Module of created SOP Instances



| Attribute Name                               | Tag         | VR | Value   | Presence of Value | Source |
|--|-------------|----|---|-------------------|--------|
| Modality                                     | (0008,0060) | CS | US  | ALWAYS            | AUTO   |
| Series Instance UID                          | (0020,000E) | UI | Generated by device                               | ALWAYS            | AUTO   |
| Series Number                                | (0020,0011) | IS | Generated by device                               | ALWAYS            | AUTO   |
| Laterality                                   | (0020,0060) | CS | Empty   | ALWAYS            | AUTO   |
| Series Date                                  | (0008,0021) | DA | <yyyymmdd></yyyymmdd>                             | ALWAYS            | AUTO   |
| Series Time                                  | (0008,0031) | TM | <hhmm></hhmm>                                     | ALWAYS            | AUTO   |
| Series Description                           | (0008,103E) | LO | User input  | VNAP              | USER   |
| Performing Physician's Name                  | (0008,1050) | PN | User input  | VNAP              | USER   |
| Protocol Name                                | (0018,1030) | LO | Free Form   | ALWAYS            | AUTO   |
| Operators' Name                              | (0008,1070) | PN | Copy from Performing Physician's Name (0008,1050) | VNAP              | USER   |
| Referenced Performed Procedure Step Sequence | (0008,1111) | SQ |   | ALWAYS            | AUTO   |
| Patient Position                             | (0018,5100) | CS | Empty   | ALWAYS            | AUTO   |
| Request Attributes Sequence                  | (0040,0275) | SQ |   | ALWAYS            | AUTO   |
| >Requested Procedure ID                      | (0040,1001) | SH | From Modality Worklist                            | ALWAYS            | AUTO   |
| >Accession Number                            | (0008,0050) | SH | From Modality Worklist                            | ALWAYS            | AUTO   |
| >Scheduled Procedure<br>Step ID              | (0040,0009) | SH | From Modality Worklist                            | ALWAYS            | AUTO   |
| >Scheduled Procedure<br>Step Description     | (0040,0007) | LO | From Modality Worklist                            | ALWAYS            | AUTO   |
| >Scheduled Protocol<br>Code Sequence         | (0040,0008) | SQ | From Modality Worklist                            | ALWAYS            | AUTO   |

Table A.7: General Series Module of created SOP Instances



| Attribute Name                      | Tag         | VR  | Value                  | Presence of Value | Source |
|-------------------------------------|-------------|-----|------------------------|-------------------|--------|
| Modality                            | (0008,0060) | CS  | set to US              | ALWAYS            | AUTO   |
| Series Instance UID                 | (0020,000E) | UI  | Generated by device    | ALWAYS            | AUTO   |
| Series Number                       | (0020,0011) | IS  | Generated by device    | ALWAYS            | AUTO   |
| Laterality                          | (0020,0060) | CS  | Empty                  | ALWAYS            | AUTO   |
| Series Date                         | (0008,0021) | DA  | Generated by device    | ALWAYS            | AUTO   |
| Series Time                         | (0008,0031) | TM  | Generated by device    | ALWAYS            | AUTO   |
| Performing Physicians' Name         | (0008,1050) | PN  | From Modality Worklist | ANAP              | MWL/   |
| 1 offorming 1 my sterains 1 variety |             |     | or User input          | 7 11 17 11        | USER   |
| Series Description                  | (0008,103E) | LO  | User input             | VNAP              | AUTO   |
| Protocol Name                       | (0018,1030) | LO  | set to Free Form       | ALWAYS            | AUTO   |
| Operators' Nama                     | (0008,1050) | PN  | From Modality Worklist | ANAP              | MWL/   |
| Operators' Name                     | (0008,1050) | FIN | or User input          | ANAP              | USER   |
| Patient Position                    | (0018,5100) | CS  | empty                  | ALWAYS            | AUTO   |

Table A.8: Encapsulated Document Series Module of created SOP Instances

| Attribute Name            | Tag         | VR | Value                 | Presence of Value | Source |
|---------------------------|-------------|----|-----------------------|-------------------|--------|
| Manufacturer              | (0008,0070) | LO | SuperSonic Imagine SA | ALWAYS            | AUTO   |
| Institution Name          | (0008,0080) | LO | Configuration         | ALWAYS            | AUTO   |
| Institution Address       | (0008,0081) | ST | Configuration         | ALWAYS            | AUTO   |
| Station Name              | (0008,1010) | SH | Configuration         | ALWAYS            | AUTO   |
| Manufacturer's Model Name | (0008,1090) | LO | Aixplorer             | ALWAYS            | AUTO   |
| Device Serial Number      | (0018,1000) | LO | Device Serial Number  | ALWAYS            | AUTO   |
| Software Versions         | (0018,1020) | LO | Software Versions     | ALWAYS            | AUTO   |

Table A.9: General Equipment Module of created SOP Instances

| Attribute Name            | Tag         | VR | Value                 | Presence of Value | Source |
|---------------------------|-------------|----|-----------------------|-------------------|--------|
| Manufacturer              | (0008,0070) | LO | SuperSonic Imagine SA | ALWAYS            | AUTO   |
| Manufacturer's Model Name | (0008,1090) | LO | Aixplorer             | ALWAYS            | AUTO   |
| Device Serial Number      | (0018,1000) | LO | Device Serial Number  | ALWAYS            | AUTO   |
| Software Versions         | (0018,1020) | LO | Software Versions     | ALWAYS            | AUTO   |

 Table A.10: Enhanced General Equipment Module of created SOP Instances



| Attribute Name            | Tag         | VR | Value                 | Presence of Value | Source |
|---------------------------|-------------|----|-----------------------|-------------------|--------|
| Manufacturer              | (0008,0070) | LO | SuperSonic Imagine SA | ALWAYS            | AUTO   |
| Manufacturer's Model Name | (0008,1090) | LO | Aixplorer.            | ALWAYS            | AUTO   |
| Device Serial Number      | (0018,1000) | LO | Generated by device.  | ALWAYS            | AUTO   |

 Table A.11: Device Module of created SOP Instances

| Attribute Name                    | Tag         | VR | Value                         | Presence of Value | Source |
|-----------------------------------|-------------|----|-------------------------------|-------------------|--------|
| Instance Number                   | (0020,0013) | IS | Generated by the device       | ALWAYS            | AUTO   |
| Patient Orientation               | (0020,0020) | CS | Always empty.                 | EMPTY             | AUTO   |
| Content Date                      | (0008,0023) | DA | Generated by device           | ALWAYS            | AUTO   |
| Content Time                      | (0008,0033) | TM | Generated by device           | ALWAYS            | AUTO   |
| Image Type                        | (0008,0008) | CS | ORIGINAL, DERIVED,<br>PRIMARY | ALWAYS            | AUTO   |
| Acquisition Number                | (0020,0012) | IS | Generated by device           | ALWAYS            | AUTO   |
| Acquisition Date                  | (0008,0022) | DA | Generated by device           | ALWAYS            | AUTO   |
| Acquisition Time                  | (0008,0032) | TM | Generated by device           | ALWAYS            | AUTO   |
| Acquisition DateTime              | (0008,002A) | DT | Generated by device           | ALWAYS            | AUTO   |
| Burned In Annotation              | (0028,0301) | CS | Generated by device           | ALWAYS            | AUTO   |
| Lossy Image Compression           | (0028,2110) | CS | Generated by device           | ANAP              | AUTO   |
| Lossy Image Compression<br>Method | (0028,2114) | CS | Generated by device           | ANAP              | AUTO   |
| Lossy Image Compression<br>Ratio  | (0028,2112) | CS | Generated by device           | ANAP              | AUTO   |

 Table A.12: General Image Module of created SOP Instances

| Attribute Name             | Tag         | VR | Value                             | Presence of Value | Source |
|----------------------------|-------------|----|-----------------------------------|-------------------|--------|
| Samples per Pixel          | (0028,0002) | US | 3                                 | ALWAYS            | AUTO   |
| Photometric Interpretation | (0028,0004) | CS | RGB, YBR_FULL_422,<br>MONOCHROME2 | ALWAYS            | AUTO   |
| Rows                       | (0028,0010) | US | Configuration (max 1050)          | ALWAYS            | AUTO   |
| Columns                    | (0028,0011) | US | Configuration (max 1400)          | ALWAYS            | AUTO   |
| Bits Allocated             | (0028,0100) | US | 8                                 | ALWAYS            | AUTO   |
| Bits Stored                | (0028,0101) | US | 8                                 | ALWAYS            | AUTO   |
| High Bit                   | (0028,0102) | US | 7                                 | ALWAYS            | AUTO   |
| Pixel Representation       | (0028,0103) | US | 0000H                             | ALWAYS            | AUTO   |
| Pixel Data                 | (7FE0,0010) | OW |                                   | ALWAYS            | AUTO   |
| Planar Configuration       | (0028,0006) | US | 0                                 | ALWAYS            | AUTO   |

 Table A.13: Image Pixel Module of created SOP Instances



| Attribute Name       | Tag         | VR | Value                   | Presence of Value | Source |
|----------------------|-------------|----|-------------------------|-------------------|--------|
| Contrast/Bolus Agent | (0018,0010) | LO | Selected contrast agent | ANAP              | AUTO   |

Table A.14: Contrast/Bolus Module of created SOP Instances

| Attribute Name | Tag         | VR | Value                | Presence of Value | Source |
|----------------|-------------|----|----------------------|-------------------|--------|
| Frame Time     | (0018,1063) | DS | Only for US-MF image | ANAP              | AUTO   |

 Table A.15: Cine Module of created US Multi-frame SOP Instances

| Attribute Name             | Tag         | VR | Value                | Presence of Value | Source |
|----------------------------|-------------|----|----------------------|-------------------|--------|
| Number of Frames           | (0028,0008) | IS | Only for US-MF image | ANAP              | AUTO   |
| Frame Increment<br>Pointer | (0028,0009) | AT | Only for US-MF image | ANAP              | AUTO   |

Table A.16: Multi-Frame Module of created US Multi-frame SOP Instances

| Attribute Name                 | Tag         | VR  | Value | Presence | Source |  |
|--------------------------------|-------------|-----|-------|----------|--------|--|
| Attribute Name                 | lag         | VIX | value | of Value | Source |  |
| Sequence of Ultrasound Regions | (0018,6011) | SQ  |       | ANAP     | AUTO   |  |
| >Region Location Min x0        | (0018,6018) | UL  |       | ANAP     | AUTO   |  |
| >Region Location Min y0        | (0018,601A) | UL  |       | ANAP     | AUTO   |  |
| >Region Location Max x1        | (0018,601C) | UL  |       | ANAP     | AUTO   |  |
| >Region Location Max y1        | (0018,601E) | UL  |       | ANAP     | AUTO   |  |
| >Physical Units X Direction    | (0018,6024) | US  |       | ANAP     | AUTO   |  |
| >Physical Units Y Direction    | (0018,6026) | US  |       | ANAP     | AUTO   |  |
| >Physical Delta X              | (0018,602C) | FD  |       | ANAP     | AUTO   |  |
| >Physical Delta Y              | (0018,602E) | FD  |       | ANAP     | AUTO   |  |
| >Region Spatial Format         | (0018,6012) | US  |       | ANAP     | AUTO   |  |
| >Region Data Type              | (0018,6014) | US  |       | ANAP     | AUTO   |  |
| >Region Flags                  | (0018,6016) | UL  |       | ANAP     | AUTO   |  |

Table A.17: US Region Calibration Module of created SOP Instances



| Attribute Name                   | Tag         | VR | Value                         | Presence of Value | Source |
|----------------------------------|-------------|----|-------------------------------|-------------------|--------|
| Samples per Pixel                | (0028,0002) | US | 3                             | ALWAYS            | AUTO   |
| Photometric Interpretation       | (0028,0004) | CS | RGB or YBR_FULL_422           | ALWAYS            | AUTO   |
| Planar Configuration             | (0028,0006) | US | 0                             | ALWAYS            | AUTO   |
| Bits Allocated                   | (0028,0100) | US | 8                             | ALWAYS            | AUTO   |
| Bits Stored                      | (0028,0101) | US | 8                             | ALWAYS            | AUTO   |
| High Bit                         | (0028,0102) | US | 7                             | ALWAYS            | AUTO   |
| Pixel Representation             | (0028,0103) | US | 0000H                         | ALWAYS            | AUTO   |
| Image Type                       | (0008,0008) | CS | ORIGINAL, DERIVED,<br>PRIMARY | ALWAYS            | AUTO   |
| Lossy Image Compression          | (0028,2110) | CS | Generated by device           | ANAP              | AUTO   |
| Ultrasound Color Data<br>Present | (0028,0014) | CS | Generated by device           | ANAP              | AUTO   |
| Acquisition DateTime             | (0008,002A) | DT |                               | ALWAYS            | AUTO   |

 Table A.18: US Image Module of created SOP Instances

| Attribute Name  | Tag         | VR | Value                 | Presence of Value | Source |
|---|-------------|----|-----------------------|-------------------|--------|
| Conversion Type                                       | (0008,0064) | CS | SD                    | ALWAYS            | AUTO   |
| Modality  | (0008,0060) | CS | US                    | ALWAYS            | AUTO   |
| Secondary Capture Device ID                           | (0018,1010) | LO | Device serial number  | ALWAYS            | AUTO   |
| Secondary Capture Device<br>Manufacturer              | (0018,1016) | LO | SuperSonic Imagine SA | ALWAYS            | AUTO   |
| Secondary Capture Device<br>Manufacturer's Model Name | (0018,1018) | LO | Aixplorer             | ALWAYS            | AUTO   |
| Secondary Capture Device<br>Software Versions         | (0018,1018) | LO |                       | ALWAYS            | AUTO   |

 Table A.19: SC Equipment Module of created SOP Instances



| Attribute Name         | Tag         | VR | Value  | Presence of Value | Source |
|------------------------|-------------|----|--|-------------------|--------|
| Specific Character Set | (0008,0005) | CS | See table 5.1 on page 75   | ALWAYS            | AUTO   |
| SOP Class UID          | (0008,0016) | UI | Configuration (US-SF, US-MF, Retired US-SF, Retired US-MF, encapsulated PDF) | ALWAYS            | AUTO   |
| SOP Instance UID       | (0008,0018) | UI |  | ALWAYS            | AUTO   |
| Instance Creator Date  | (0008,0012) | DA |  | ALWAYS            | AUTO   |
| Instance Creator Time  | (0008,0013) | TM |  | ALWAYS            | AUTO   |
| Instance Creator UID   | (0008,0014) | UI |  | ALWAYS            | AUTO   |
| Instance Number        | (0020,0013) | IS |  | ALWAYS            | AUTO   |

 Table A.20: SOP Common Module of created SOP Instances

| Attribute Name       | Tag         | VR | Value | Presence of Value | Source |
|----------------------|-------------|----|-------|-------------------|--------|
| Instance Number      | (0020,0013) | IS |       | ALWAYS            | AUTO   |
| Content Date         | (0008,0023) | DA |       | ALWAYS            | AUTO   |
| Content Time         | (0008,0033) | TM |       | ALWAYS            | AUTO   |
| Acquisition DateTime | (0008,002A) | DT |       | ALWAYS            | AUTO   |
| Burned In Annotation | (0028,0301) | CS |       | ALWAYS            | AUTO   |

 Table A.21: Encapsulated Document Module of created SOP Instances



### A.1.5 Extra Modules

These attributes extend the standard US Image and US Multiframe Image IODs

| Attribute Name   | Tag         | VR | Value                  | Presence of Value | Source |
|--|-------------|----|------------------------|-------------------|--------|
| Requesting Physician                                   | (0032,1032) | PN | From Modality Worklist | VNAP              | MWL    |
| Medical Alerts   | (0010,2000) | LO | From Modality Worklist | VNAP              | MWL    |
| Allergies  | (0010,2110) | LO | From Modality Worklist | VNAP              | MWL    |
| Pregnancy Status                                       | (0010,21C0) | CS | From Modality Worklist | VNAP              | MWL    |
| Presentation Intent Type                               | (0008,0068) | CS |                        | ALWAYS            | AUTO   |
| Last Menstrual Date                                    | (0010,21d0) | DA | From Modality Worklist | VNAP              | MWL    |
| Requesting Service                                     | (0032,1033) | LO | From Modality Worklist | VNAP              | MWL    |
| Special Needs  | (0038,0050) | LO | From Modality Worklist | VNAP              | MWL    |
| Patient State  | (0038,0500) | LO | From Modality Worklist | VNAP              | MWL    |
| Performed Location                                     | (0040,0243) | SH | From Configuration     | ALWAYS            | AUTO   |
| Acquisition Context Description                        | (0040,0556) | ST |                        | ALWAYS            | AUTO   |
| Names Of Intended<br>Recipients Of Results             | (0040,1010) | PN | From Modality Worklist | VNAP              | MWL    |
| Reason For The Imaging Service Request                 | (0040,2001) | LO | From Modality Worklist | VNAP              | MWL    |
| Imaging Service Request Comments                       | (0040,2400) | LT | From Modality Worklist | VNAP              | MWL    |
| Confidentiality Constraint On Patient Data Description | (0040,3001) | LT | From Modality Worklist | VNAP              | MWL    |
| Placer Order num-<br>ber/imaging service<br>request    | (0040,2016) | LO | From Modality Worklist | VNAP              | MWL    |

 Table A.22: Extra Module of created SOP Instances

These attributes extend the standard Encapsulated PDF IOD.



| Attribute Name   | Tag         | VR | Value                  | Presence<br>of Value | Source |
|--|-------------|----|------------------------|----------------------|--------|
| Requesting Physician                                   | (0032,1032) | PN | From Modality Worklist | VNAP                 | MWL    |
| Medical Alerts   | (0010,2000) | LO | From Modality Worklist | VNAP                 | MWL    |
| Allergies  | (0010,2110) | LO | From Modality Worklist | VNAP                 | MWL    |
| Pregnancy Status                                       | (0010,21C0) | CS | From Modality Worklist | VNAP                 | MWL    |
| Presentation Intent<br>Type                            | (0008,0068) | CS |                        | ALWAYS               | AUTO   |
| Last Menstrual Date                                    | (0010,21d0) | DA | From Modality Worklist | VNAP                 | MWL    |
| Requesting Service                                     | (0032,1033) | LO | From Modality Worklist | VNAP                 | MWL    |
| Special Needs  | (0038,0050) | LO | From Modality Worklist | VNAP                 | MWL    |
| Patient State  | (0038,0500) | LO | From Modality Worklist | VNAP                 | MWL    |
| Performed Location                                     | (0040,0243) | SH | From Configuration     | ALWAYS               | AUTO   |
| Acquisition Context Description                        | (0040,0556) | ST |                        | ALWAYS               | AUTO   |
| Names Of Intended<br>Recipients Of Results             | (0040,1010) | PN | From Modality Worklist | VNAP                 | MWL    |
| Reason For The Imaging Service Request                 | (0040,2001) | LO | From Modality Worklist | VNAP                 | MWL    |
| Imaging Service Request Comments                       | (0040,2400) | LT | From Modality Worklist | VNAP                 | MWL    |
| Confidentiality Constraint On Patient Data Description | (0040,3001) | LT | From Modality Worklist | VNAP                 | MWL    |
| Placer Order number/imaging service request            | (0040,2016) | LO | From Modality Worklist | VNAP                 | MWL    |
| Series Date  | (0008,0021) | DA | From Configuration     | ALWAYS               | AUTO   |
| Acquisition Date                                       | (0008,0022) | DA | From Configuration     | ALWAYS               | AUTO   |
| Series Time  | (0008,0031) | TM | From Configuration     | ALWAYS               | AUTO   |
| Acquisition Time                                       | (0008,0032) | TM | From Configuration     | ALWAYS               | AUTO   |
| Performing Physician's Name                            | (0008,1050) | PN | User input             | VNAP                 | AUTO   |
| Operators' Name  | (0008,1070) | PN | User input             | VNAP                 | AUTO   |

 Table A.23: Extra Module of created SOP Instances for Encapsulated PDF IOD



### A.2 Used Fields in received IOD

Aixplorer storage application does not receive SOP instances. The usage of attributes received by Modality Worklist is described in section 3.2.2.3.1.3 on page 28.

# A.3 Attribute Mapping

the relationships between attributes received via Modality Worklist, stored in acquired images and communicated via MPPS are summarized in Table A.24 on the facing page. The format and conventions used are the same as the corresponding table in DICOM Part 4, Annex M.6 [DICOM].

| Modality Worklist             | Image IOD                     | MPPS IOD                               |
|-------------------------------|-------------------------------|--|
| Patient Name                  | Patient Name                  | Patient Name                           |
| Patient ID                    | Patient ID                    | Patient ID                             |
| Issuer Of Patient ID          | Issuer Of Patient ID          | Issuer Of Patient ID                   |
| Patient's Birth Date          | Patient's Birth Date          | Patient's Birth Date                   |
| Patient's Sex                 | Patient's Sex                 | Patient's Sex                          |
| Referenced Patient Sequence   | <del></del>                   | Referenced Patient Sequence            |
| Admission ID                  | Admission ID                  | Admission ID                           |
| Patient's Weight              | Patient's Weight              | <del></del>                            |
| Referring Physician's Name    | Referring Physician's Name    |  |
|                               |                               | Scheduled Step Attributes Sequence     |
| Study Instance UID            | Study Instance UID            | >Study Instance UID                    |
| Referenced Study Sequence     | Referenced Study Sequence     | >Referenced Study Sequence             |
| Accession Number              | Accession Number              | >Accession Number                      |
| Placer Order Number / Imaging |                               | > Placer Order Number / Imag-          |
| Service Request               |                               | ing Service Request                    |
|                               | Request Attributes Sequence   | —-                                     |
| Requested Procedure ID        | >Requested Procedure ID       | >Requested Procedure ID                |
| Requested Procedure Descrip-  | Requested Procedure Descrip-  | >Requested Procedure Descrip-          |
| tion                          | tion                          | tion                                   |
| Scheduled Procedure Step ID   | >Scheduled Procedure Step ID  | >Scheduled Procedure Step ID           |
| Scheduled Procedure Step De-  | >Scheduled Procedure Step De- | >Scheduled Procedure Step De-          |
| scription                     | scription                     | scription                              |
| Scheduled Protocol Code Se-   | >Scheduled Protocol Code Se-  | >Scheduled Protocol Code Se-           |
| quence                        | quence                        | quence                                 |
|                               | Performed Protocol Code Se-   | Performed Protocol Code Se-            |
|                               | quence                        | quence                                 |
|                               | Study ID                      | Study ID                               |
|                               | Performed Procedure Step ID   | Performed Procedure Step ID            |
|                               | Study Date                    | Performed Procedure Step Start<br>Date |
|                               | Study Time                    | Performed Procedure Step Start<br>Time |



|                                       | Study Description                      | Performed Procedure Step Description                       |  |
|---------------------------------------|--|--|--|
|                                       | Study ID                               | Study ID   |  |
| Comments on the Scheduled             | Comments on the Performed              | Comments on the Performed                                  |  |
| Procedure Step                        | Procedure Step                         | Procedure Step   |  |
|                                       |  | Performed Series Sequence                                  |  |
| Scheduled Performing Physician's Name | Performing Physician's Name            | >Performing Physician's Name                               |  |
| Requested Procedure Code Sequence     | Procedure Code Sequence                | Procedure Code Sequence, Requested Procedure Code Sequence |  |
|                                       | Referenced Study Component<br>Sequence |  |  |
|                                       | >Referenced SOP Class UID              | SOP Class UID  |  |
|                                       | >Referenced SOP Instance UID           | SOP Instance UID   |  |
|                                       | Protocol Name                          | Protocol Name  |  |

**Table A.24:** Attribute Mapping between Modality Worklist, Images and MPPS

# A.4 Coerced/Modified Fields

The Modality Worklist AE will truncate attribute values received in the response to a Modality Worklist Query if the value length is longer than the maximum length permitted by the attribute's VR.

When the "Image De-Identification" option is enabled the attributes described in Table A.25 on the next page will be altered.



| Attribute Name                              | Tag         | De-Identification Method |
|---|-------------|--------------------------|
| Instance Creator UID                        | (0008,0014) | Not Present              |
| SOP Instance UID                            | (0008,0018) | De-Identified value      |
| Accession Number                            | (0008,0050) | De-Identified value      |
| Institution Name                            | (0008,0080) | Not Present              |
| Institution Address                         | (0008,0081) | Not Present              |
| Referring Physician's Name                  | (0008,0090) | Not Present              |
| Referring Physician's Address               | (0008,0092) | Not Present              |
| Station Name                                | (0008,1010) | Not Present              |
| Study Description                           | (0008,1030) | Not Present              |
| Series Description                          | (0008,103E) | Not Present              |
| Performing Physicians' Name                 | (0008,1050) | Not Present              |
| Operators' Name                             | (0008,1070) | Not Present              |
| Referenced SOP Instance UID                 | (0008,1155) | Not Present              |
| Patient's Name                              | (0010,0010) | Not Present              |
| Patient ID                                  | (0010,0020) | De-Identified value      |
| Patient's Birth Date                        | (0010,0030) | Empty Value              |
| Patient's Birth Time                        | (0010,0032) | Empty Value              |
| Patient's Sex                               | (0010,0040) | Empty Value              |
| Other Patient Ids                           | (0010,1000) | Empty Value              |
| Patient's Age                               | (0010,1010) | Empty Value              |
| Patient's Size                              | (0010,1020) | Not Present              |
| Patient's Weight                            | (0010,1030) | Not Present              |
| Ethnic Group                                | (0010,2160) | Not Present              |
| Additional Patient's History                | (0010,21B0) | Not Present              |
| Patient Comments                            | (0010,4000) | Empty Value              |
| Device Serial Number                        | (0018,1000) | Empty Value              |
| Protocol Name                               | (0018,1030) | Empty Value              |
| Study Instance UID                          | (0020,000D) | De-Identified value      |
| Series Instance UID                         | (0020,000E) | De-Identified value      |
| Study ID                                    | (0020,0010) | Empty Value              |
| Request Attributes Sequence                 | (0040,0275) | zero length              |
| Issuer Of PatientID                         | (0010,0021) | Empty Value              |
| Medical Alerts                              | (0010,2000) | Empty Value              |
| Allergies                                   | (0010,2110) | Empty Value              |
| SpecialNeeds                                | (0038,0050) | Empty Value              |
| PatientState                                | (0038,0500) | Empty Value              |
| Performed Procedure Step Start Date         | (0040,0244) | Empty Value              |
| Performed Procedure Step Start Time         | (0040,0245) | Empty Value              |
| Performed Procedure Step Description        | (0040,0254) | Empty Value              |
| Placer Order number/imaging service request | (0040,2016) | Not Present              |

 Table A.25: De-Identified attributes

# Appendix B

# **Data Dictionary of Private Attributes**

If appropriate option are set the Aixplorer may include private attributes in the US Image IODs. Private attributes are type 3, thus support for these attributes by receiving SCPs is not guaranteed. See Table B.1 for more information.

| Name                  | Description      | Tag          | VR | VM | Value                |
|-----------------------|------------------|--------------|----|----|----------------------|
| SSI Q Private Creator | Private creator  | (8FF1, 0013) | LO | 1  | SSI Rich Quan-       |
|                       | data element for |              |    |    | tification attribute |
|                       | header           |              |    |    |                      |
| SSI Q Blob            | Binary data      | (8FF1, 1301) | OB | 1  |                      |

**Table B.1:** Data Dictionary of Private Attributes



# Appendix C Private Transfer Syntaxes

No Private Transfer Syntaxes are supported.